OPC 8001

DATA INFORMATION REQUEST **Missouri-American Water Company** WR-2022-0303 **General Rate Case**

Requested From: Brian LaGrand 10/12/2022

Date Requested:

Information Requested:

Please provide a sample bill for the residential, commercial, other public authority, and sale for resale metered customer classes that shows how the RSM will be separately identified on the customers' bills.

Requested By: Lena Mantle – lena.mantle@opc.mo.gov

Information Provided:

Please see 2022 GRC - OPC 8001_Attachment 1 for an example of how a credit would appear on a customer's bill. The example for a credit is from New York American Water Company. The credit is shown on page 1 of the attachment and is listed as "RAC/PTR Credit," the RAC stands for Revenue Adjustment Clause. The second page of Attachment 1 provides an example of how a surcharge would appear on a customer's bill. The example for a surcharge is from Illinois American Water Company. The surcharge is shown on page 2 of the attachment and is listed as "VBA Surcharge Water," the VBA stands for Volume Balancing Account.

Responsible Witness: John Watkins

LMM-R-4 Page 1



For Service To:

Check this box for address changes and note new address on back.

Account Number	
Due Date	September 30, 2016
Total Due	\$164.87
If Paid After Due Date	\$167.36 after 9/30/16

Amount Enclosed \$



NEW YORK AMERICAN WATER



Please tear along the dotted line and return this portion with your payment.

BILLING PERIOD AND METER READINGS

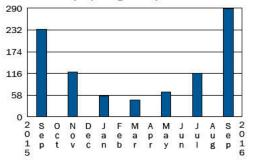
- Billing date: September 8, 2016
- Due Date: September 30, 2016
- Billing period: Jul 07 to Sep 06 (62 Days)
- Next reading on or about: Nov 03, 2016
- Customer Type: Residential
- Meter Reading Measurement:
- 1 unit = 10 CF or 74.8 gallons of water
 Billing Measurement: 100 gallons (CGL)

Meter No.	
Size of meter	5/8"
Current Read	7,266 (Actual)
Previous Read	6,879 (Actual)
Total water used this billing period	387 units (28,947 gallons)

Total Water Use Comparison (in 100 gallons)

•	Current billing period 2016:	8778	289.47 CGL
•	Same billing period 2015:		233.37 CGL

Billed Use Graph (100 gallons)



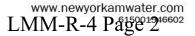
BILLING SUMMARY

	GES	165.16
TOTAL CURRENT CHAR	050	
 Temporary State Assessm Total Taxes 	nent Surcharge	0.60
Taxes		
		-5.51
Total Adjustments		-3.31
Adjustments RAC/PTR Credit 		-3.31
 Total Other Charges 		2.15
Water Late Payment Char	ge	2.15
Other Charges		
Total Water Service Rela	11	165.72
	(\$0.62850000 x 169.47)	106.51
- Water Usage Unarge	(\$0.49490000 x 60.00)	29.69
Water Service Charge Water Usage Charge	(\$0.0000000 x 60.00)	29.52 0.00
Current Water Service		
Balance Forward		-0.29
Payments as of Aug25. The second	hank you!	-147.00
Prior Balance Balance from last bill		146.71
For Account		
For Service To:		

Important messages from New York American Water

• As approved by the New York Public Service Commission, effective August 1, 2016 a one-time credit of \$3.31 has been applied to your account. This refund is the result of our annual reconciliation of what the company was permitted to charge for the recovery of metered revenues, production costs and property taxes to the actual costs paid and revenue billed.

• ***IMPORTANT WATER QUALITY MESSAGE: Your annual Water Quality Report can be viewed electronically at www.amwater.com/ccr/ merrick.pdf If you prefer a paper copy to be sent to you, please contact our Customer Service Center at 877-426-6999.





ING			
Jsage Summary			

Meter No.	Measure	Size	From Date	To Date	Previous Read	Current Read	Meter Units	Billing Units	Total Gallons
	100 gal	5/8"	07/03/2020	08/04/2020	1,592 (A)	1,624 (A)	32	32.00	3,200
A = Actual	E = Es imate			1 Billing Unit =	100 gallons			Total Gallons:	3,200

279.70

47.83

Billed Usage History (graph shown in 100 gallons)

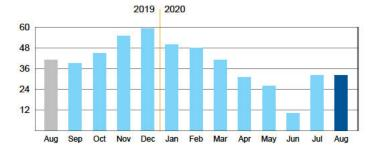
3,200 gallons = usage for this period

Account Detail

Prior Billing

Service To:

4,100 gallons = usage for same period last year



Account No.

Next Scheduled Read Date: on or about September 02, 2020 Account Type: Residential

Average daily use for this period is: (33 days)

97 gallons

Year to Date Billed Usage: 27,000 gallons

Understanding Your Bill

The information below defines some of the new terms you may find on your bill:

- Service Related Charges: This section includes charges for services related to water, wastewater and fire protection. If applicable, credits and debits for correction to previously billed charges are itemized in this section.
- Fees and Adjustments: This section provides details related to additional charges or adjustments for the service period referenced. Fees, when applicable, would include items such as service activation and late payment charges.
- Pass Through Charges: Charges in this section, when applicable, are separated from other service related charges to provide visibility into what portion of your bill is being remitted to other entities. Payment received for these charges does not remain with American Water. While we may bill and collect for them, the payments received are passed along to other companies and agencies.
- Billing Units: One billing unit equals 100 gallons of water used. If the meter serving your property measures your water use in cubic feet or a different unit of measure, we convert the usage to gallons to make it easier to understand.
- Average Daily Use: The gallons shown in the water droplet above represent your average daily water use for the current billing period. Tracking the amount of water you use can help you manage your overall water use from month to month.
- Still have questions? We are here to help. Our customer service representatives are available M–F, 7 a.m. to 7 p.m. More information on understanding your bill and charges can also be found on our website. See the link below.

For more information about your charges and rates, please visit: https://amwater.com/ilaw/rates LMM-R-4 Page 3

Frior Billing		219.10
Payments		0.00
Balance Forward		279.70
Service Related Charge	s - 07/03/20 to 08/04/20	
Water Service		38.72
Water Service Charge Water Usage Charge	(32 x \$0.5851)	20.00 18.72
Fire Service		4.29
Public Fire Protection Char	ge 5/8" (1 x \$4.29)	4.29
Other Charges		2.42
QIP Surcharge Water ICT Surcharge Water VBA Surcharge Water Tax Reform Credit Water	(\$43.01 x 7.50%) (\$43.01 x 0.5481%) (32 x \$0.0229) (\$43.01 x -4.1305%)	3.23 0.24 0.73 -1.78
Total Service Related	Charges	45.43
Taxes		2.40
Illinois CC Assessment ICC Gross Receipts Tax Municipal Tax		0.01 0.05 2.34
Total Current Period	Charges	47.83
Total Balance (to pay	in full)	327.53
Installment Plan Amo	unt	38.00

(Continued on next page)

Total Current Period Charges