

Southwest Power Pool published the following report on July 26, 2021. In a special meeting of SPP's Board of Directors and Members Committee, SPP's Comprehensive Review Steering Committee and staff recommended that the board:

- 1. Accept its report, "A Comprehensive Review of Southwest Power Pool's response to the February 2021 Winter Storm".
- 2. Direct work to begin immediately on recommendations that address root causes (Tier 1).
- 3. Direct organizational prioritization of work needed to address remaining recommendations.
- 4. Direct staff to provide quarterly updates on status of progress being made.
- 5. Direct staff to submit for board approval in October a project plan of activities needed to resolve the tier 1 recommendations.
- 6. Direct issuance of letters to all generator operators in the SPP region requiring them to inform SPP about their plans to have and maintain fuel necessary to assure availability of all generation treated as accredited capacity for the upcoming winter season.
- 7. Direct staff to perform additional root cause analyses to explain the failure of natural gas fuel supply during the weather event needed to better inform SPP's three fuel assurance recommendations.

SPP Southwest Power Pool

A COMPREHENSIVE REVIEW OF SOUTHWEST POWER POOL'S RESPONSE TO THE FEBRUARY 2021 WINTER STORM ANALYSIS AND RECOMMENDATIONS

By Southwest Power Pool Published on July 19, 2021

Version 1.0

CONTENTS

TABLE OF FIGURES	5
EXECUTIVE SUMMARY	6
Key Observations	
Recommendations	9
Fuel Assurance	11
Resource Planning and Availability	11
Emergency Response Processes and Planning	12
Operator Tools, Communication and Process	12
Seams Agreements	13
Market Design	13
Transmission Planning	13
Credit and Settlements	14
Communications	14
COMPREHENSIVE REVIEW PROCESS	
Operations Review	
Scope of Work	
Financial Review	
Scope of Work	19
Communications Review	
Scope of Work	20
Regional State Committee Review	
Scope of Work	
Market Monitoring Unit Review	
EVENTS OF FEB. 4-20	24
Review of Feb. 4-20 Activities	
Weather	
Early Forecasts	27
Conservative Operations and Other Preparatory Activities	27
Energy Emergency Alerts and Public Appeals	27
Controlled Interruptions of Service	
Return to Normal Operations	
Early Generation Commitments	
Load	
Load Forecasting	
Wind Forecasting	
Monday, Feb. 15: In-Depth Review	
Tuesday, Feb. 16: In-Depth Review	
Wednesday, Feb. 17-Friday, Feb. 19: Overview of Operations	

ANALYSIS OF OPERATIONAL AND MARKET PERFORMANCE	40
Generation Availability and Fuel Assurance	
Generation Assessment Process	40
Capacity Availability	40
Forced Outages	41
Gas Supply	43
Grid-Switchable Resources	44
Municipal Generation, Demand Response and Behind-the-Meter Availability	44
Conclusions Regarding Fuel Assurance	45
Fuel Assurance Recommendations	46
Resource Adequacy, Planning and Availability	
Conclusions Regarding Resource Planning and Availability	
Resource Planning and Availability Recommendations	54
Emergency Response Processes and Planning	
Conclusions Regarding Emergency Response Processes and Planning	57
Emergency Response Processes and Planning Recommendations	57
Operator Tools, Communication and Processes	
Conclusions Regarding Emergency Response Processes and Planning	
Operator Tools, Communication and Process Recommendations	59
Market Design	
Pricing During EEA Events	60
Day-Ahead Market and Market-to-Market	61
Multiday Reliability Assessment	61
Distpatch Target Adjustment Process	62
Market Design Recommendations	62
Transmission Utilization and Planning	
Congestion	63
Interchange with Neighboring Entities	66
Conclusions Regarding Transmission Utilization and Planning	69
Transmission Planning Recommendations	70
Seams Agreements and Emergency Assistance	
Conclusions Regarding Seams Agreements	71
Seams Agreements Recommendations	71
ANALYSIS OF FINANCE, SETTLEMENTS AND CREDIT	72
Cost of Energy	72
Order 831 – Offer Caps	73
Make-Whole Payments (MWP)	73
Settlements	
Market Participant Credit	
Data Issues	74
Emergency Schedules	
SPP Accounting	

SPP's Performance of Financial Functions					
Conclusions Regarding Credit and Settlements					
Credit and Settlement Recommendations					
ANALYSIS OF COMMUNICATIONS	77				
Timeline of Communications					
Operational Communication					
Conclusions Regarding Operational Communication					
Stakeholder Communication	79				
Conclusions Regarding Stakeholder Communication	80				
Government Affairs and Regulatory Communication					
Conclusions Regarding Government and Regulatory Communications	81				
Public Communication					
Conclusions Regarding Public Communications	82				
Key Findings Related to Communications					
Communications Recommendations					
CONCLUSION	86				
APPENDICES	87				
APPENDIX A: SPP's Roles in Assuring Electric Reliability					
SPP as an RTO					
SPP as a Reliability Coordinator					
SPP as a Balancing Authority					
SPP as a Market Administrator					
APPENDIX B: Preparation and Training					
Load-Shed Training	91				
APPENDIX C: Applicable Standards					
APPENDIX D: Prior Reliability Events					
Feb. 1-5, 2011, Southwest Cold Weather Event	93				
South Central Cold Weather Event Jan. 17, 2018					
Summary					
APPENDIX E: Communications Survey of RSC and CAWG Members					
Executive Summary					
Survey Results by Question					
APPENDIX F: Communications Survey of Stakeholders					
Survey Results by Question					

TABLE OF FIGURES

EXECUTIVE SUMMARY

As a regional transmission organization (RTO) tasked with ensuring the reliable delivery of electricity to a 14-state region, Southwest Power Pool (SPP) experienced the most operationally challenging week in its 80-year history during Feb. 14-20, 2021. Many locations across the entire SPP service territory, from North Dakota to the Texas panhandle, experienced record-low temperatures for days on end. As consumers' use of electricity and natural gas increased in response to the cold, power producers simultaneously faced fuel-supply issues and equipment malfunctions, transmission system equipment approached unsafe operating limits, and the overall reliability of the bulk electric system was severely tested.

Despite the challenges of managing record wintertime electricity use, generation unavailability, fuel-supply issues, transmission congestion and historically high energy costs, SPP kept the lights on across its region throughout the winter storm, with two short exceptions. SPP directed its transmission operators (TOP) to curtail electricity use by temporarily interrupting their customers' electric service twice: once to lessen regional energy consumption by about 1.5% for 50 minutes Feb. 15 and again to lessen it by about 6.5% for a little more than three hours Feb. 16. Underscoring the historic significance of the February 2021 winter weather event, these marked the first times in the organization's history that SPP has called for regionwide curtailments.

In a special meeting of the SPP Board of Directors and Members Committee on March 2, 2021, the board directed a comprehensive review of SPP's and its stakeholders' response to the February storm. The review was organized to analyze operational, financial, communications and other aspects of the events of Feb. 14-20, and to identify how the organization can learn, adapt and be better prepared for future extreme threats to reliability.

Five teams were tasked with evaluating a multitude of factors related to the event, and a steering committee was formed¹. The five teams' areas of focus, the stakeholder groups and other audiences who primarily contributed input to their reviews, and team leaders are summarized in the table below.

¹ The Comprehensive Review Steering Committee comprised each teams' leader plus board chair Larry Altenbaumer, Members Committee representatives Joe Lang (Omaha Public Power District) and Betsy Beck (Enel Green Power North America), SPP President and CEO Barbara Sugg, and SPP COO Lanny Nickell, who chaired the committee.

REVIEW TEAM	FOCUS AREAS	STAKEHOLDER GROUPS REPRESENTED	TEAM LEAD	
Operations	Operational reliability Balancing authority Market performance Resource adequacy Transmission planning	Markets and Operations Policy Committee, Operating Reliability Working Group, Market Working Group, Transmission Working Group, and Supply Adequacy Working Group	Denise Buffington MOPC chair, Evergy director of regulatory affairs Joe Lang Members Committee representative, Omaha Public Power District director of energy regulatory affairs	
Finance	Settlement and credit issues	Finance Committee, Settlements User Forum, Credit Practices Working Group	Tom Dunn Finance Committee staff secretary, SPP chief financial officer Betsy Beck Members Committee representative, Enel Green Power North America director, organized markets	
Communications	Protocols and coordination related to operational, stakeholder, governmental and public communications	Communications representatives from stakeholder organizations	Mike Ross SPP senior vice president of government affairs and public relations	
Regional State Committee	Resource adequacy and cost allocation	Regional State Committee, Cost Allocation Working Group	Commissioner Kristie Fiegen Regional State Committee president, South Dakota Public Utilities commissioner	
Market Monitoring Unit	Actual gas costs for settlements purposes Market behavior and rules issues How the markets worked overall	Independent review	Keith Collins SPP MMU executive director	

This report represents the findings and recommended directional objectives generated during the comprehensive review, as consolidated, synthesized and summarized by SPP staff. A report produced by SPP's independent Market Monitoring Unit (MMU) is published separately and is available on SPP.org along with other MMU reports.

KEY OBSERVATIONS

The comprehensive review yielded seven key observations regarding the root causes of the winter storm's impact, SPP's response and its preparedness to respond to future reliability events.

 The unavailability of generation, driven mostly by lack of fuel, was the largest contributing factor to the severity of the winter weather event's impacts², which was exacerbated by record wintertime energy consumption³ and a rapid reduction of energy imports⁴.

This root cause drives the need to develop policies that improve fuel assurance and resource adequacy and highlights the need to further assess SPP's ability to reliably operate the system with more intermittent and fewer base-load resources. Better coordination and communication between the gas and electric industries could have significantly improved preparation activities.

- 2. Extremely high natural gas prices were the primary driver of record-high energy offers that exceeded the FERC-required offer cap of \$1,000/megawatt-hour (MWh) for the first time in SPP's market history. On Feb. 15, SPP's market price reached an all-time high of \$4,274.96/MWh in the day-ahead market. By comparison, the average price of energy in SPP's day-ahead market for the entire year of 2020 was \$17.69/MWh. Natural gas markets are not subject to price or offer caps, while electricity markets like SPP's are.
- 3. The rapid spike in SPP's market prices resulted in an immediate concern about liquidity of market participants and created an exponential increase in short-term credit exposure.⁵

² Up to approx. 59,000 MW of generating nameplate capacity in SPP was unavailable to meet demand during the week of the event. When generation was most needed on Feb. 16, about 30,000 MW of generating capacity was unavailable due to forced outages. The largest single cause of these forced generation outages was attributed to fuel-supply issues, causing nearly 47% of the outages and affecting over 13,000 MW of gas generation.

³ SPP set a new winter peak load of 43,661 MW the morning of Feb. 15 and likely would have reached a wintertime peak of 47,000 MW if not for conservation and curtailments.

⁴ Reductions in imports were due to transmission congestion and tightening supply conditions in neighboring areas. Between 2,000 and 2,500 MW of imports were quickly reduced on both Feb. 15 and 16, contributing to SPP's need to shed load each day.

⁵ SPP sought and received a waiver from FERC extending the cure period for load serving entities to satisfy calls for financial security.

- 4. Relationships and interconnections with neighboring systems were critical. Usually a net exporter of energy, SPP relied significantly on imported energy to serve load during the winter event, with net amounts exceeding 6,000 megawatts (MW) at times. This emphasizes the value these relationships and robust transmission interconnections provide during emergency events and the opportunity to further strengthen them.
- 5. The SPP transmission system was highly congested at times during the event with limitations that prevented full use of generation available in certain locations.⁶ This issue exacerbated SPP's need to achieve balance between regional supply and demand through use of its load-shed procedures and raised questions about the appropriateness of regionally allocating load-shed responsibilities.
- 6. Early preparation, timely decisions and effective communication helped minimize the winter storm's impact on reliability. Early communication of a public appeal for conservation contributed to reduced demand Feb. 15, reducing the amount of controlled service interruptions required. Effective communication of and prompt response to load-shed instructions likewise mitigated the risk of uncontrolled blackouts.
- 7. SPP's stakeholders indicated general satisfaction with SPP's emergency communications, information sharing and credibility related to the winter storm response, although some areas of improvement were identified, particularly in those related to end-use customer awareness.

More on these key observations and related issues can be found in the following sections provided later in this report:

- Analysis of Operations and Market Performance
- Analysis of Finance, Settlements and Credit
- <u>Analysis of Communications</u>

RECOMMENDATIONS

Throughout the comprehensive review, SPP staff and stakeholders evaluated hundreds of potential process changes, system enhancements, new and amended policies, further assessments, and other potential solutions meant either to address the root causes of the February 2021 event's impact on the SPP system or to better enable SPP and its stakeholders to respond to future extreme system events. Ultimately, this report recommends 22 actions, policy changes and assessments categorized in three tiers⁷ according to urgency, importance, impact

⁶ SPP experienced 54 transmission constraints at the time load shedding began Feb. 16 that resulted in nearly 1,900 MW of generation being reduced to maintain reliable energy flows on those facilities.

⁷ Of these 22 recommended objectives, four are tier 1, thirteen are tier 2 and five are tier 3.

and other factors. Full implementation of many of these recommendations will be subject to further approvals as prescribed by SPP bylaws.

Recommendations are categorized according to a three-tier ranking system defined as follows:

• **Tier 1:** Recommended actions, policies or assessments deemed necessary and urgent to avoid severe reliability, financial, operational, compliance or reputational risks.

These recommendations are expected to address system-related root causes of the 2021 winter event or mitigate occurrence of future extreme system event impacts.

Upon board approval, work associated with implementation of these recommendations shall be prioritized by the organization at the highest level and begin immediately.

• **Tier 2:** Recommended actions, policies or assessments deemed necessary to minimize the risk of severe reliability, financial, operational, compliance or reputational consequences associated with extreme system events.

These recommendations may not address system-related root causes of the 2021 winter event or mitigate occurrence of future extreme system event impacts, but are important, are expected to significantly improve SPP's response to extreme system events in the future, and shall be treated as high-priority initiatives.

• **Tier 3:** Recommended actions, policies or assessments that would improve SPP's response, communications and public perception during extreme system events, but are not urgent.

Recommendations are also categorized into one of three possible types, defined as follows:

- Action: Development and/or implementation of a new process, requirement, protocol or other activity.
- **Policy**: Development of principles to be used to guide subsequent development of requirements, protocols, and/or processes using the stakeholder process in accordance with bylaws, tariff provisions and applicable regulations.
- **Assessment**: Performance of analysis that informs development of solutions through the stakeholder process.

FUEL ASSURANCE

#	TIER	CATEGORY	RECOMMENDATION
FA 1	1	Policy	Develop policies that enhance fuel assurance to improve the availability and reliability of generation in the SPP region.
FA 2	1	Assessment	Evaluate and, as applicable, advocate for improvements in gas industry policies, including use of gas price cap mechanisms, needed to assure gas supply is readily and affordably available during extreme events.
FA 3	2	Policy	Develop policies to improve gas-electric coordination that better inform and enable improved emergency response.

Table 2: Summary of recommendations to the board related to fuel assurance

RESOURCE PLANNING AND AVAILABILITY

Table 3: Summary of recommendations to the board related to resource planning and availability

#	TIER	CATEGORY	RECOMMENDATION
RPA 1	1	Assessment	Perform initial and ongoing assessments of minimum reliability attributes needed from SPP's resource mix. ⁸
RPA 2	1	Policy	Improve or develop policies, which may include required performance of seasonal resource adequacy assessments, development of accreditation criteria, incorporation of minimum reliability attribute requirements, and utilization of market-based incentives ⁹ that ensure sufficient resources will be available during normal and extreme conditions.

⁸ The Holistic Integrated Tariff Team's (HITT) recommendation R1 should be considered when addressing RPA 1.

⁹ HITT recommendation R2 should be considered when addressing this part of RPA 2.

EMERGENCY RESPONSE PROCESSES AND PLANNING

Table 4: Summary of recommendations to the board related to emergency response processes and planning

#	TIER	CATEGORY	RECOMMENDATION
ERP 1	2	Assessment	Evaluate alternative means of determining each transmission operator's allocation of load-shed obligations.
ERP 2	2	Action	 Implement improvements to load-shed processes to be developed by the Operating Reliability Working Group (ORWG), such as: Utilize real-time load values when determining load-shed ratio shares. Train and drill on multiple overlapping load-shed instructions. Perform a detailed review of models used to determine load- shed ratio shares. Develop and document procedures and processes to address the timing and responsibility of curtailing exports before and during a load-shed event.
ERP 3	2	Policy	Develop a policy to ensure TOP emergency response and load-shed plans have been reviewed, updated and tested on an annual basis to verify their effectiveness, with attention to critical infrastructure.

OPERATOR TOOLS, COMMUNICATION AND PROCESS

Table 5: Summary of recommendations to the board related to operator tools, communications and processes

#	TIER	CATEGORY	RECOMMENDATION
OTCP 1	2	Action	 Develop or enhance the tools, communications and processes identified by the ORWG and needed to improve SPP and stakeholder response to extreme conditions, such as: Enhance real-time cascading analysis studies and post results. Develop tool(s) to increase operator awareness of Out of Merit Energy (OOME) instructions. Enhance and expand the use of R-Comm.¹⁰ Create a reliability dashboard to improve situational awareness for operators. Utilize member-maintained distribution lists for communications purposes. Develop a process to update operations management during extreme conditions.

¹⁰ R-Comm is the Reliability Communications tool, the primary means of communication for responsible entities to receive, acknowledge and carry out load-shed instructions issued by the SPP Balancing Authority.

SEAMS AGREEMENTS

Table 6: Summary of recommendations to the board related to seams agreements

#	TIER	CATEGORY	RECOMMENDATION
SEAMS 1	2	Action	Improve seams agreement provisions with neighboring parties to facilitate adequate emergency assistance and fairly compensate emergency energy.

MARKET DESIGN

Table 7: Summary of recommendations to the board related to market design

#	TIER	CATEGORY	RECOMMENDATION
MKT 1	2	Policy	Develop and improve policies to ensure price formation and incentives reflect system conditions.
MKT 2	2	Action	 Develop and implement market design and market-related enhancements identified by the Market Working Group to improve operational effectiveness and ensure governing language provides needed flexibility and clarity, such as: Improve the Dispatch Target Adjustment Process. Enhance the Multiday Reliability Assessment Process.¹¹
MKT 3	2	Policy	Develop policies to ensure financial outcomes during emergency conditions are commensurate with the benefits provided.

TRANSMISSION PLANNING

Table 8: Summary of recommendations to the board related to transmission planning

#	TIER	CATEGORY	RECOMMENDATION
TXP 1	2	Policy	Develop policies that facilitate transmission expansion needed to improve SPP's ability to more effectively utilize the transmission system during severe events.
TXP 2	3	Policy	Develop transmission planning policies that improve input data, assumptions or analysis techniques needed to better account for severe events.

¹¹ HITT recommendations R3 and R4 should be considered when addressing MKT 2.

CREDIT AND SETTLEMENTS

Table 9: Summary of recommendations to the board related to credit and settlements

#	TIER	CATEGORY	RECOMMENDATION
CR 1	2	Assessment	Assess need for a waiver of credit-related provisions in the tariff to avoid expected reduction of virtual activity in the first quarter of 2022.
CR 2	3	Assessment	Evaluate effectiveness of SPP's credit policy during extreme system events — focusing on price/volume risk, determination of total potential exposure, participant/counterparty risk, etc. — and develop warranted policy changes.
CR 3	3	Action	Clarify tariff language related to SPP's settlements and credit-related authorities and responsibilities.

COMMUNICATIONS

Table 10: Summary of recommendations to the board related to communications

#	TIER	CATEGORY	RECOMMENDATION
COMM 1	2	Action	 Update SPP's Emergency Communications Plan annually and share as appropriate with stakeholders. The plan will include: Processes that ensure stakeholders have a dependable way to receive timely, accurate and relevant information regarding emergencies. Plans to drill emergency communications procedures with all relevant stakeholders. Procedures for ensuring SPP's contact lists include appropriate members, regulators, customers, and government entities and stay up-to-date.
COMM 2	2	Assessment	Evaluate and propose needed enhancements to communications tools and channels, including but not limited to enhancements to SPP's websites, development of a mobile app, automation of communications processes, etc.
COMM 3	3	Action	Form a stakeholder group whose scope would include discussion of matters related to emergency communications.
COMM 4 3 Acti		Action	To increase public awareness of and satisfaction with SPP, develop materials intended to educate general audiences on foundational electric utility industry concepts and SPP's role in ensuring electric reliability.

COMPREHENSIVE REVIEW PROCESS

SPP's comprehensive review of the February 2021 winter weather event included input from SPP staff and representatives of stakeholder groups including members, market participants, SPP's independent market monitor, regulators, elected officials and members of the media, among others. A steering committee was formed to ensure coordination and communication among parallel efforts conducted by the five teams identified below. Members of the steering committee were:

Lanny Nickell, Chair (SPP chief operating officer)

Larry Altenbaumer (Chair of the SPP Board of Directors)

Barbara Sugg (SPP president and chief executive officer)

Betsy Beck: Finance review co-lead (Members Committee representative, Enel Green Power North America director, organized markets)

Denise Buffington: Operations review lead (Evergy director of regulatory affairs)

Keith Collins: Market monitoring review lead (Executive director of SPP Market Monitoring Unit)

Tom Dunn: Finance review lead (SPP chief financial officer)

Kristie Fiegen: Regional State Committee review lead (South Dakota Public Utilities commissioner)

Joe Lang: Operations review co-lead (Members Committee representative, OPPD director of energy regulatory affairs)

Mike Ross: Communications review lead (SPP senior vice president of government affairs and public relations)

Reporting to the steering committee were five teams tasked with performing their own evaluations of various aspects of the February winter weather event's impacts. Each team's roster and scope are identified below along with notes regarding their evaluation process and/or outcomes.

OPERATIONS REVIEW

Four of SPP's working groups reviewed the event to develop recommendations: the Market Working Group (MWG), Operating Reliability Working Group (ORWG), Supply Adequacy Working Group (SAWG) and Transmission Working Group (TWG).

Operations Review Leads

Denise Buffington, chair Evergy, SPP MOPC chair

Joe Lang Omaha Public Power District

Market Working Group

Richard Ross, MWG chair American Electric Power-Southwestern Electric Power

Jim Flucke, MWG vice chair Evergy Companies

Erin Cathey, MWG staff secretary SPP

Aaron Rome Midwest Energy

Betsy Beck Enel Green Power North America

Carrie Dixon Xcel Energy

Chandler Brown Sunflower Electric Power Corporation **Eric Alexander** Grand River Dam Authority

Jack Clark NextEra Energy Resources

Jack Madden East Texas Electric Cooperatives

John Varnell Tenaska Power Services

Lee Anderson Lincoln Electric System

Michael Massery Arkansas Electric Cooperative Corporation

Neal Daney Kansas Municipal Energy Agency **Rick Yanovich** Omaha Public Power District

Shawn Geil Kansas Electric Power Cooperative

Shawn McBroom Oklahoma Gas and Electric

Valerie Weigel Basin Electric Power Cooperative

Yohan Sutjandra City Utilities of Springfield

Operating Reliability Working Group

Allen Klassen, ORWG chair Evergy Companies

Ron Gunderson, ORWG vice chair Nebraska Public Power District

Zachary Sharp, ORWG staff secretary SPP

Abubaker Elteriefi

Allan George Sunflower Electric Power

Bryn Wilson Oklahoma Gas & Electric **Chance Myers** Western Farmers Electric Cooperative

Chris Shaffer American Electric Power

David Pham The Empire District

Doug Peterchuck Omaha Public Power District

Gary Plummer Independence Power & Light

Jeff Wells Grand River Dam Authority

Jim Useldinger GridLiance High Plains **John Roemen** Western Area Power Administration

Keith Carman Tri-State Generation and Transmission Association

Kyle McMenamin Southwestern Public Service Company /Xcel Energy

Laurie Gregg Lincoln Electric System

Mark Eastwood City Utilities of Springfield

Matt Pawlowski NextEra Energy Resources

Supply Adequacy Working Group

Natasha Henderson, SAWG chair Golden Spread Electric Cooperative

Tom Hestermann, SAWG vice chair Sunflower Electric Power Corporation

Chris Haley, SAWG staff secretary SPP

Aaron Castleberry Oklahoma Gas & Electric

Aaron Ramsdell Basin Electric Power Cooperative

Adam Graff Heartland Consumers Power District **Amy Newton** City Utilities of Springfield

Bennie Weeks Xcel Energy Services

Brian Berkstresser Liberty Utilities

Colton Kennedy Omaha Public Power District

David Sonntag Western Farmers Electric Cooperative

Eric Alexander Grand River Dam Authority

Ernesto Perez East Texas Electric Cooperative & Northeast Texas Electric Cooperative

Jeffrey Plew NextEra Energy Resources **Jim Jacoby** American Electric Power-Public Service Co of OK

Jodi Knutson WAPA

John Varnell Tenaska Power Services

Robert Janssen Dogwood Energy

Thomas Saitta Kansas Municipal Energy Agency

Timothy Cerveny Nebraska Municipal Power Pool

Traci Bender Nebraska Public Power District

Walt Cecil, CAWG liaison Missouri Public Service Commission

Transmission Working Group

Nathan McNeil, TWG chair Midwest Energy

Derek Brown, TWG vice chair Evergy Companies

Adam Bell, TWG staff secretary Southwest Power Pool

Andrew Berg Missouri River Energy Services

Arash Ghodsian EDF Renewables Development

Chris Pink Tri-State Generation and Transmission Association, Inc.

Clifford Franklin Sunflower Energy

Gayle Nansel Western Area Power Administration

James Ging Kansas Power Pool

Jarred Cooley Xcel Energy Jason Shook East Texas Electric Cooperative

Jim McAvoy Oklahoma Municipal Power Authority

Joe Fultz Grand River Dam Authority

John Boshears City Utilities of Springfield, Missouri

John Knofczynski East River Electric Power Cooperative

Joshua Verzal Omaha Public Power District

Kalun Kelley Western Farmers Electric Cooperative

Matthew McGee American Electric Power **Michael Mueller** Arkansas Electric Cooperative Corporation

Michael Wegner ITC Holdings

Nate Morris Liberty Utilities

Noman Williams GridLiance High Plains

Phil Westby Basin Electric Power Cooperative

Randy Lindstrom Nebraska Public Power District

Scott Benson Lincoln Electric System

Shane McMinn Golden Spread Electric Cooperative

Steve Hardebeck Oklahoma Gas & Electric

SCOPE OF WORK

Immediately after the winter storm, SPP staff began analyzing the event. Staff prepared a draft report and shared it with members of the MWG, ORWG, SAWG and TWG. The report included information pertaining to operational activities and observations before and during the events.

The working groups met multiple times to review the draft event report and develop recommendations. The SAWG held six executive sessions to discuss the event and reviewed the recommendations at three regular meetings. The ORWG held 13 executive sessions dedicated to the event and discussed it at one regular meeting. The TWG held four executive sessions to discuss the event and reviewed recommendations at two regular meetings. The MWG held seven executive sessions dedicated to the event and discussed it at three regular meetings. The four groups held a joint executive session where all members could come together to collaborate.

FINANCIAL REVIEW

Staff from SPP's accounting, settlements and credit departments conducted SPP's financial analysis of the February 2021 winter weather event and validated their observations with the Finance Committee and Credit Practices Working Group.

Financial Review Leads

Tom Dunn, chair SPP chief financial officer

SPP Staff

Brent Wilcox SPP settlements

Dana Boyer SPP settlements

Dianne Branch SPP accounting

Finance Committee

Susan Certoma, Chair SPP Board of Directors

Sandra Bennett American Electric Power

Julian Brix SPP Board of Directors

Credit Practices Working Group

Caleb Head, CPWG chair Northeast Texas Electric Cooperative

Mark Breese, CPWG vice chair Xcel Energy

Seth Cochran DC Energy

Tom Hestermann Sunflower Electric Power Corporation

SCOPE OF WORK

Betsy Beck Enel Green Power North America

Don Shipley SPP settlements

Jared Barker SPP credit

Scott Smith SPP credit

Darcy Ortiz SPP Board of Directors

Matt Pawlowski NextEra Energy Resources

Sarah Stafford OGE Energy Steve White SPP settlements

Tony Alexander SPP settlements

Zeynep Vural SPP accounting

Al Tamimi Sunflower Electric Power

Mike Wise Gold Spread Electric Cooperative

Mark Holler Tenaska Power Services

LaGena O'Neal Oklahoma Municipal Power Authority

Jason Regehr City Utilities of Springfield, MO

Justin Riddell The Energy Authority Matthew Simon Basin Electric Power Cooperative

Zachary Wegner Omaha Public Power District

Terri Wendlandt Evergy

SPP's financial review focused on credit implications, settlement impacts and communication of financial matters as related to the February 2021 winter weather event. The observations and analysis detailed in the Analysis of Finance, Settlements and Credit section of this report are based on survey data, analysis of settlement disputes, the content of Request Management System tickets and settlement runs conducted by staff.

COMMUNICATIONS REVIEW

The Communications Comprehensive Review Team (CCR) comprised the following representatives of SPP and its stakeholder organizations. Its roster was intended to include individuals with responsibilities related to corporate communications, public relations, regulatory and government affairs and related fields, and to represent all of SPP's geographic regions and types of members.

Mike Ross, chair SPP

Carl Stelly SPP

CJ Brown SPP

David Kimmel OGE Energy

David Mindham EDP Renewables

Derek Wingfield SPP

Don Martin SPP

Dustin Smith SPP

Gina Penzig Evergy

Jean Schafer Basin Electric Power Cooperative

Jillian Janik SPP John McClure Nebraska Public Power District

Kara Fornstrom SPP

Kirkley Thomas Arkansas Electric Cooperatives

Laura Lutz Evergy

Lee Elliott SPP

Leslie Sink

Lisa Meiman Western Area Power Administration

Mark Becker Nebraska Public Power District

Meghan Sever SPP Peter Main

American Electric Power/Southwestern Electric Power Company

Rae Rice OGE Energy

Commissioner Randy Christmann North Dakota Public Service Commission

Rob Roedel Arkansas Electric Cooperatives

Russell Carey SPP

Steve Gaw Advanced Power Alliance

Tessie Kentner

Usha Turner OGE Energy

Victor Schock North Dakota Public Service Commission

SCOPE OF WORK

The CCR gathered documentation and data of relevant SPP communication from Feb. 4 through Feb. 20, and conducted an analysis of the processes, policies, staffing and resources used to conduct them. Analysis and recommendations covered four categories of communications:

- Operational communications.
- Stakeholder communications.
- Governmental and regulatory communications.
- Public communications (press, end-users and general public).

For each category, the CCR analyzed:

- What legal or standard requirements exist for SPP communication.
- How SPP's communication during the event met requirements.
- What procedures exist for additional communication.
- SPP's performance of internal procedures and processes.
- Communication performed by peers during the event.
- Other communication needs (perceived/expressed/relative) of operators, stakeholders, government and the public related to the event.

For each category, the CCR made recommendations to improve:

- *Internal* communication processes:
 - Interdepartmental communication.
 - Flow and responsibility of communication.
 - Resources provided for communication.
- *External* communication processes:
 - Effectiveness and timeliness of external communication.
 - Inclusion in each type of communication.
 - Stakeholder-driven communication process improvement.
 - Education about RTO emergency procedures and processes.
- *Member-conducted* communication processes:
 - Resources provided to SPP members to aid in communication.
 - Recommendations for standardizing public appeals and other processes.

For topics beyond the timeline and scope of the comprehensive review process, the CCR made some recommendations for additional analysis and recommendations, including topics for organizational groups or task forces to address in the future.

REGIONAL STATE COMMITTEE REVIEW

The Regional State Committee (RSC) of state utility commissioners, along with its Cost Allocation Working Group (CAWG), reviewed the winter event.

Regional State Committee

Kristie Fiegen, RSC chair South Dakota Public Utilities Commission

Randel Christmann, RSC vice chair North Dakota Public Service Commission

Paul Suskie, RSC staff secretary SPP

Andrew French Kansas Corporation Commission **Dana Murphy** Oklahoma Corporation Commission

Dennis Grennan Nebraska Power Review Board

Geri Huser Iowa Utilities Board

Jefferson Byrd New Mexico Public Regulation Commission **Mike Francis** Louisiana Public Service Commission

Scott Rupp Missouri Public Service Commission

Ted Thomas Arkansas Public Service Commission

Will McAdams Public Utility Commission of Texas

Cost Allocation Working Group

Greg Rislov, CAWG chair South Dakota Public Utility Commission

Victor Schock, CAWG vice chair North Dakota Public Service Commission

Lee Elliott, CAWG staff secretary SPP

Adam McKinnie Missouri Public Service Commission **Anna Hyatt** Iowa Utilities Board

Cindy Ireland Arkansas Public Service Commission

Harika Basaran Public Utility Commission of Texas

Jason Chaplin Oklahoma Corporation Commission

John Krajewski Nebraska Power Review Board John Reynolds New Mexico Public Regulation Commission

Lane Sisung Louisiana Public Service Commission

Shari Albrecht Kansas Corporation Commission

SCOPE OF WORK

RSC President Kristie Fiegen created the Cost Allocation Working Group Ad Hoc Task Force in response to the extreme weather event. The task force members were John Krajewski, John Reynolds and Shari Albrecht. The task force was charged with gaining a broad understanding of the factors that resulted in the emergency and developing recommendations related to the RSC's authority: cost allocation, financial transmission rights, resource adequacy and transmission planning for remote resources.

The task force interfaced with SPP staff, the MMU, the SAWG and the RSC in developing their recommendations. In total, the RSC review team held 32 meetings to discuss the event and develop recommendations.

The task force's report is posted on the SPP.org <u>RSC page</u>.

MARKET MONITORING UNIT REVIEW

Keith Collins, executive director of SPP's independent Market Monitoring Unit (MMU), led the MMU's review of the winter event. MMU staff invested a significant amount of effort into researching and analyzing what happened during the storm, including issues related to FERC Order No. 831, price formation, generation outages, scheduling and dispatch, and gas-electric coordination.

They engaged with the MWG, SAWG, ORWG, CPWG, CAWG, and communications review team to hear stakeholder concerns and discuss issues. The MMU held discussions with the Federal Energy Regulatory Commission and other independent system operators/regional transmission organizations regarding the event and related best practices.

The <u>MMU's report</u> and recommendations are posted to the <u>MMU's page</u> on SPP.org.

EVENTS OF FEB. 4-20

The winter weather event of February 2021 was historic in nature, requiring SPP to take steps to preserve the reliability of the regional power grid that it has not previously taken in its 80-year history. The entire SPP balancing authority (BA) region, stretching from the Canadian border in the north to the Texas panhandle in the south, was impacted by extreme cold temperatures that lasted days. This led to increased electricity use at the same time a number of factors limited generators' ability to produce power. Still, over the course of the week, SPP limited service interruptions to a total of just more than four hours spread over two days.

On the following pages are a timeline and review of the events leading up to, during and immediately following the winter storm. This report's appendices contain additional background information on subjects pertaining to SPP's role in managing regional reliability and preparing for winter-weather events like this one. See the appendices for information on these and other background topics:

- <u>SPP's and its members' roles in assuring electric reliability</u>
- Winter-weather preparation and training taken by SPP and stakeholder operations staff
- Industry standards related to SPP's and its members obligations during the winter weather event
- Findings and SPP's response to prior winter-weather reliability events in 2011 and 2018

The section titled <u>Analysis of Operational and Market Performance</u> presents a detailed evaluation and observations regarding the events described above.

Figure 1 is an illustrated timeline of SPP Balancing Authority operations from Feb. 4-20, 2021, followed by a high-level overview of five phases of the event: early forecasts, conservative operations, the declaration of a series of energy emergency alerts, controlled interruptions of service, and a period of lessening severity concluding with a return to normal operations. Note that time blocks in the following illustration are not to scale.

Thurs. 2/4 to Mon. 2/8	Tues 2/9 to Sat. 2/13	Sun. 2/14	Mon. 2/15	Tues. 2/16	Wed. 2/17	Thurs. 2/18	Fri. 2/19	Sat. 2/20
Normal operations in effect			Conservative operations in effect	EEA2 in effect		FFA1	EEA1	
Thurs. 2/4: Issued cold weather alert to grid	Tues. 2/9: Declared conservative operations until further notice Thurs. 2/11: Began to commit generating resources multiple days in advance for Sat. 2/13 to Tues. 2/16	Requested member companies issue public appeals for conservation	05:00 Declared EEA1	06:15 Declared EEA3	EEA 2 in effect	in effect	in effect	
operators			07:22 Declared EEA2	06:44 Demand				
			10:08 Declared EEA3 New record peak 12:04 - Demand interruption	interruption 10:07- Load restored, still EEA3 11:30 Declared EEA2		09:30 Ended EEA and remained in conservative operations through 22:00 Sat. 2/20, with appeal for public conservation	09:20 Ended EEA and remained in conservative operations through 22:00 Sat. 2/20, with appeal for public conservation	Conservative operations in effect
Mon. 2/8: Issued resource alert to grid operators: "Implement resource	Sat. 2/13: Reminded market participants of emergency cap & offer processes	Declared EEA1 to be effective 2/15 at 05:00	13:01 - Load restored, still EEA3 14:00 Declared EEA2	12:31 Declared EEA1	13:15 Declared EEA1			
preparationsensure resource commitment start-up and run times report fuel shortages & transmission outages"				18:28 Declared EEA2	18:20 Declared EEA2 22:59 Declared EEA1			22:00 Declared normal operations

Figure 1: Timeline of BA Operations (Feb. 4-20, 2021)

REVIEW OF FEB. 4-20 ACTIVITIES

WEATHER

In February 2021, a major winter storm impacted the SPP region and much of the continental United States. On Feb. 14, the National Weather Service Prediction Center tweeted, "This cold snap is forecast to result in record low temperatures that are comparable to the historical cold snaps of Feb 1899 & 1905."¹² According to the National Operating Hydrologic Remote Sensing Center, on Feb. 16, about 73% of the mainland U.S. was covered in snow.¹³ On Feb. 19, the National Weather Service tweeted that over 3,000 daily record cold temperatures had been reported, and within that dataset were 79 all-time cold records.¹⁴

The SPP region was inside the coldest portion of the continental U.S., as depicted in the following map.

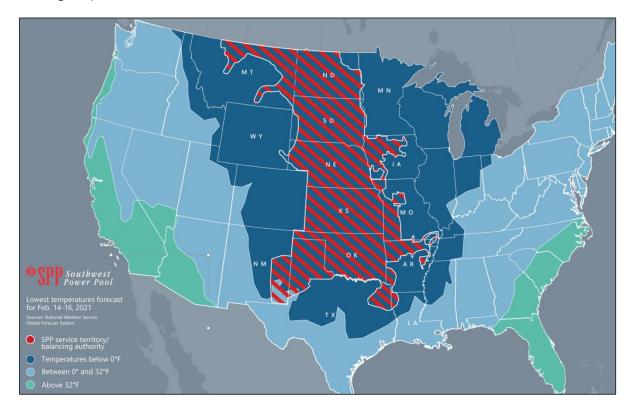


Figure 2: Low-Temperature Map

¹² <u>https://twitter.com/NWSWPC/status/1361000008519086085</u>

¹³ <u>https://www.nohrsc.noaa.gov/nsa/index.html?region=National&year=2021&month=2&day=16&units=e</u>

¹⁴ <u>https://twitter.com/NWSWPC/status/1362953109681672199</u>

EARLY FORECASTS

First communication to member utilities about possible impacts of the winter storm occurred Feb. 4, 10 days before the storm hit.

- 1. **Feb. 4:** SPP issued a Cold Weather Alert effective Feb. 6. A Cold Weather Alert signals that forecasts anticipate extreme weather that could impact grid reliability.
- 2. **Monday, Feb. 8 at 10 a.m.**: SPP escalated status to Resource Alert. A Resource Alert signals that member utilities should implement resource preparations, ensure resource commitment startup and run times, and report fuel shortages and transmission outages that might impact normal operations.

CONSERVATIVE OPERATIONS AND OTHER PREPARATORY ACTIVITIES

- 3. **Tuesday, Feb. 9 at 12 a.m.**: SPP declared a period of Conservative Operations until further notice. SPP does this periodically when weather, environmental, operational or other events prompt us to operate the system conservatively to avoid an emergency.
- 4. **Thursday, Feb. 11**: SPP began committing generating resources using its multiday reliability assessment process. Instead of committing generation a day ahead, as is standard practice, SPP began sending instructions to generators several days in advance that they would be responsible for serving load for the period Saturday, Feb. 13 through Tuesday, Feb. 16.

ENERGY EMERGENCY ALERTS AND PUBLIC APPEALS

- 5. Sunday, Feb. 14
 - a. **9:27 a.m.**: SPP emailed a declaration of an Energy Emergency Alert (EEA) Level 1 beginning Feb. 15, 2021, at 5 a.m. due to concerns regarding expected weather and fuel-supply issues.
 - b. **1:57 p.m.**: SPP requested member utilities make public appeals for energy conservation effective beginning on Feb. 15.

This marks the first time in SPP's history it has taken this step. A public appeal is a tool SPP has available to lessen electricity use when it forecasts that its generating capacity and reserves are at risk. A public appeal for conservation precedes service interruptions by calling for voluntary reductions, in hopes it will prevent the need for mandatory curtailments.

6. **Monday, Feb. 15 at 5 a.m.:** The SPP BA entered EEA Level 1 for its entire region. EEA Level 1 signals that all available generation is in use.

Due to the expected severity of this winter storm's impacts, SPP had already issued a public appeal for conservation by this time. Public appeals typically follow an EEA Level 1, but SPP determined if public conservation were to have the desired effect, it would have to be done quickly. The decision proved beneficial: Actual load came in under forecast, at least partly because people responded and used less electricity than predicted.

7. **Monday, Feb. 15 at 7:22 a.m.:** SPP escalated to EEA Level 2. This marks the first time it had ever done so for its entire region.

EEA Level 2 indicates that in addition to using all available generation, operating reserves are at risk of dropping below minimum requirements. It is at this point SPP typically would direct public appeal for conservation, but it had already done so given the extreme conditions the SPP BA region faced.

- 8. **Monday, Feb. 15 at 8:58 a.m.:** Even as load came in under forecast, SPP set an all-time peak of 43,661 megawatts (MW) for systemwide electricity use in winter across its region. This underscores the historic nature of this event: Even while using tools like voluntary conservation appeals, SPP still set a new winter peak.
- 9. **Monday, Feb. 15 at 10:08 a.m.:** SPP declared its first-ever regionwide EEA Level 3, the most severe of three EEA levels.

EEA Level 3 indicates energy reserves have dropped below minimum requirements, meaning SPP has to find additional generation — by importing it or bringing another plant online — or lessen regionwide electricity use to keep the system in balance.

CONTROLLED INTERRUPTIONS OF SERVICE

10. **Monday, Feb. 15 at 12:04 p.m.:** Two hours after declaring an EEA Level 3, and having exhausted all other options, SPP directed member utilities to deliberately curtail region's energy use by 1.5%. This controlled interruption of service (also called a "load-shed event" lasted 57 minutes.

When SPP directs controlled interruptions, it spreads their impacts across the whole region. For example, if demand exceeds supply by 100 MW, SPP asks each transmission operator (TOP) throughout the region to decrease electricity use by a proportional share to bring the whole system back into balance. The most load a single TOP was asked to shed during this interruption was 101 MW, or about 17% of the total by which we needed to lessen regional energy use at the time.

It's up to each TOP to determine how to lessen its use, whether by curtailing residential, commercial or industrial load. SPP has no visibility into and has no authority to direct

how utilities lessen their load. In other words, there's no way for SPP to see or direct whether that reduction comes from particular homes, neighborhoods, farms, businesses, factories, etc. SPP simply monitors the aggregate impact of TOPs' actions to ensure the reliability of the regional grid.

- 11. **Monday, Feb. 15 at 1:01 p.m.**: SPP restored all load, bringing an end to the period of controlled interruptions of service that began at 12:04 p.m.
- 12. **Monday, Feb. 15 at 2 p.m.:** SPP declared an EEA Level 2, having restored minimum reserves, and remained in an EEA Level 2 for the duration of that day.
- 13. **Tuesday, Feb. 16**: The region's electricity use rose again during the typical morning peak a natural occurrence as people woke up, raised their thermostats, began using appliances, went to work, etc.
- 14. Feb. 16 at 6:15 a.m.: SPP declared a second EEA Level 3.
- 15. **Feb. 16 at 6:44 a.m.:** SPP directed its member TOPs to implement controlled interruptions of service for a second time.

The second interruption of service lasted three hours and 21 minutes and was required to lessen regional electricity use by 6.5%. As before, SPP spread the impact out across the region, asking TOPs to decrease their use by a proportional share of this total 6.5% reduction. The most a single entity had to shed in this event was about 227 MW, again about 17% of the total by which SPP needed to lessen total regional energy use.

16. **Feb. 16 at 10:07 a.m.:** SPP restored load, bringing an end to the second and final controlled interruption of service of the winter weather event.

RETURN TO NORMAL OPERATIONS

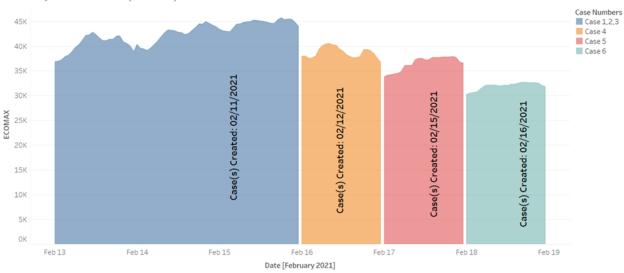
- 17. Throughout the remainder of the week, from Tuesday, Feb. 16 at 11:30 a.m. until Friday, Feb. 19 at 9:20 a.m., SPP fluctuated between EEA Levels 1 and 2, de-escalating to Conservative Operations with no EEAs for several hours (9:30 a.m.-6:25 p.m.) on Thursday, Feb. 18.
- 18. **Saturday, Feb. 20 at 10 p.m.**: SPP declared an end to all applicable alerts and returned to normal operations.

EARLY GENERATION COMMITMENTS

Per the SPP BA Emergency Operating Plan, during a period of conservative operations, the SPP BA may take actions including the use of greater unit commitment notification timeframes, and making commitments prior to the day-ahead market (DAMKT) and/or committing resources in reliability status.

During the week of Feb. 7, SPP was notified of growing concerns about natural gas availability for the upcoming week. Staff worked to ensure all available resources were utilized.

SPP carried out several multiday Reliability Unit Commitment (RUC) studies, committing resources of various lead times well in advance of the DAMKT. These commitments were issued to give early notice that the resources would be needed in real time and that fuel should be procured accordingly. Figure 3 shows the amount of economic maximum capacity committed in each of the market's assessments, distinguished by case (i.e., the results of each assessment). The horizontal axis indicates the timeframe for which the commitments were made.



MultiDay Commitment (Ecomax)

Figure 3: Multiday Commitment Cases

RESCHEDULED TRANSMISSION OUTAGES

Beginning Feb. 9, operations planning staff worked with TOPs to reschedule 134 transmission outages planned to take place Feb. 14-19. Figure 4 illustrates the number of outages rescheduled by kilovolt level. Outages that were previously implemented or were due to emergent work were not rescheduled. Approximately 130 transmission outages of various equipment types and voltage levels were ongoing throughout the event. Outages that were previously implemented or were due to emergent work were not rescheduled.

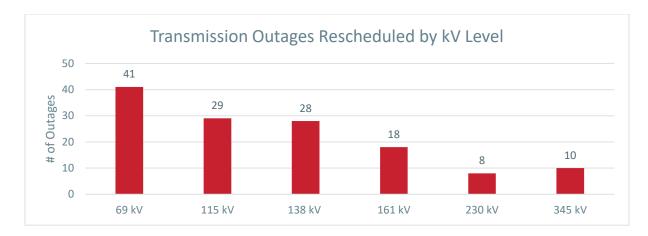


Figure 4: Rescheduled Transmission Outages (Feb. 14-19)

RESCHEDULED GENERATION OUTAGES

SPP allows a certain amount of planned generation outages on the system during the month of February. Over the last five years, planned generation outages during this time of year average around 6,000 MW. As shown in Figure 5, planned outages ran higher than normal during the early part of February but dipped below historical averages during the winter event.¹⁵ This was primarily due to proactive efforts taken to reschedule planned maintenance.

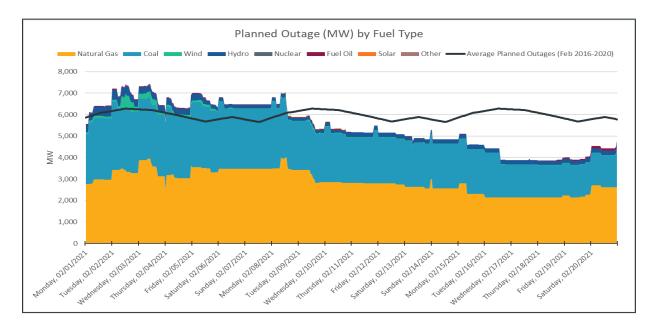


Figure 5: Planned Outages by Fuel Type (Feb. 1-20, 2021)

¹⁵ Due to the nature of some planned outage maintenance, certain outages were not recallable during February 14-19.

Operations planning staff began working with GOPs on Feb. 9 to reschedule generation outages planned to take place Feb. 14-19. Outages that were previously implemented or were due to emergent work were not rescheduled. Resources in the midst of maintenance work may not have been recallable and maintained the original schedule.

Figure 6 illustrates the number of outages and associated capacity rescheduled by fuel type. The rescheduled outages account for roughly 4 gigawatts (GW) of generation capacity. The data includes outages that were canceled, moved or denied.

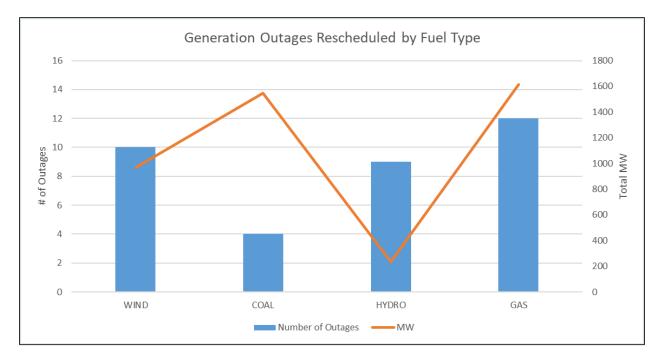


Figure 6: Rescheduled Generation Outages (Feb. 14-19)

LOAD

SPP experienced high winter load levels for multiple days leading up to Feb. 15. On the morning of Feb. 15, load reached 43,661 MW surpassing SPP's previous winter load peak of 43,584 MW set Jan. 17, 2018. It is noteworthy that this new winter load peak was reached Feb. 15 while SPP was taking actions, including issuing public requests for energy conservation, to reduce system load. SPP's midterm load forecasting applications projected load in excess of 44,000 MW for Feb. 15 and 47,000 MW for Feb. 16.

It is difficult to accurately determine how much higher SPP's system load may have been had load management procedures not been in effect during those times but it is likely SPP's previous winter load peak would have been surpassed by nearly 8% if sufficient generating resources had been available.

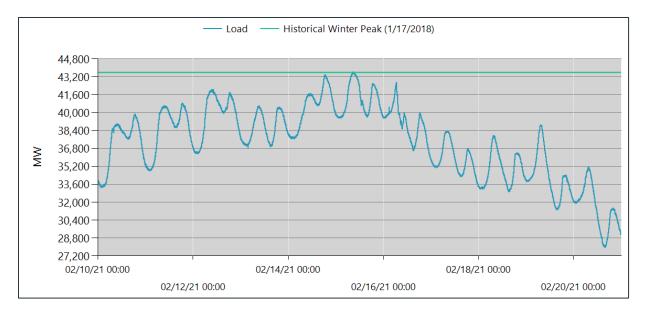


Figure 7: SPP BA load and historical winter peak

LOAD FORECASTING

The projected non-coincident peak load forecasted leading into the 2020-2021 winter season was approximately 43,700 MW. During the 2021 winter weather event, the SPP BA experienced a coincident peak demand of 43,661 MW. During this event, the highest forecasted day-ahead peak load was close to 46,000 MW while midterm forecasts indicated peak loads as high as 47,000 MW for Feb. 16.

SPP's day-ahead load forecasts projected higher load levels than were observed in real time for much of the week of Feb. 15. A few factors may have contributed to this over-forecasting of system load, including:

- President's Day holiday Monday, Feb. 15.
- Public appeals and load management.
- Commercial customer reductions following system load-shed events.
- Winter weather including snow and ice caused abnormal load behavior due to school and work closures.

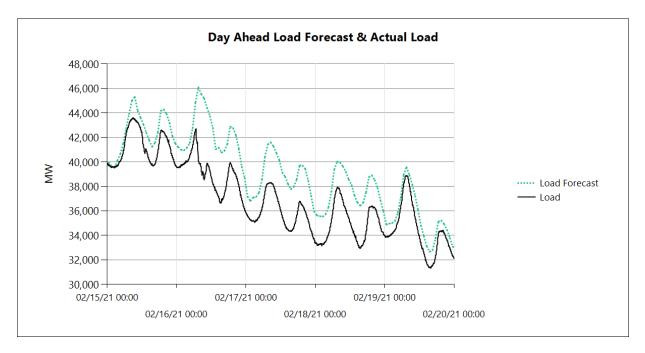


Figure 8: Day-ahead load forecast and actual load

WIND FORECASTING

Figure 9 shows the performance of the day-ahead wind forecast during the week of Feb. 15. The deviation observed late Feb. 15 through the morning of Feb. 17 was in part due to curtailments associated with system congestion.

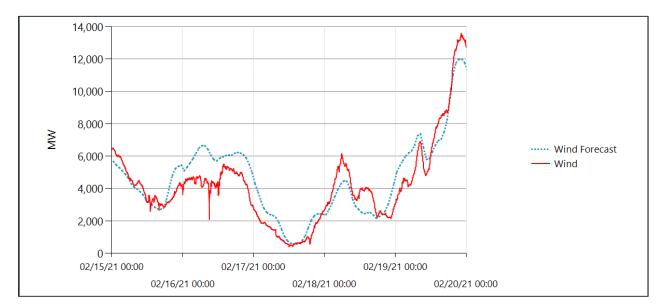


Figure 9: Day-ahead wind forecast and actual wind

MONDAY, FEB. 15: IN-DEPTH REVIEW

On Feb. 15, available capacity became insufficient to meet system demand. At 12:04 p.m., SPP directed 610 MW of load shed. Figure 10 shows online available generation combined with net scheduled interchange, load and Area Control Error (ACE). ACE is the instantaneous difference between a BA's scheduled and net actual interchange, taking into account the effects of frequency bias and correction for meter error. Near the time of load shed, when available generation fell below load, SPP experienced negative ACE indicating that the SPP BA was deficient and relying on unscheduled imports from the Eastern Interconnection to serve load. The morning outage and fail-to-start total of 3,790 MW at 10 a.m. represents capacity on resources that were in the current operating plan (COP) but failed to meet their commitment.

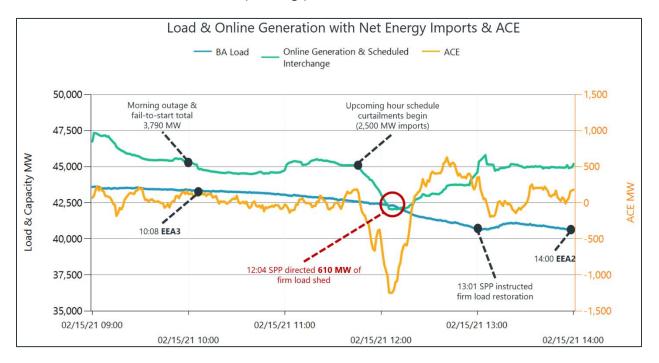


Figure 10: Load & Capacity with Area Control Error (ACE) (Feb. 15, 2021)

At the time of load shed, the real-time balancing market (RTBM) was completely deficient of reserves and dispatchable headroom. Capacity was present on resources that were manually reduced by out-of-merit-energy (OOME) instructions. This capacity was not deliverable due to transmission constraints and could not be utilized to serve load. Figure 11 shows the general areas of online capacity near the time of load shed Feb. 15. For this snapshot, a total of 648 MW of capacity was manually reduced. The red arrow indicates the region and direction of flow of the constraint that drove the manual reductions.

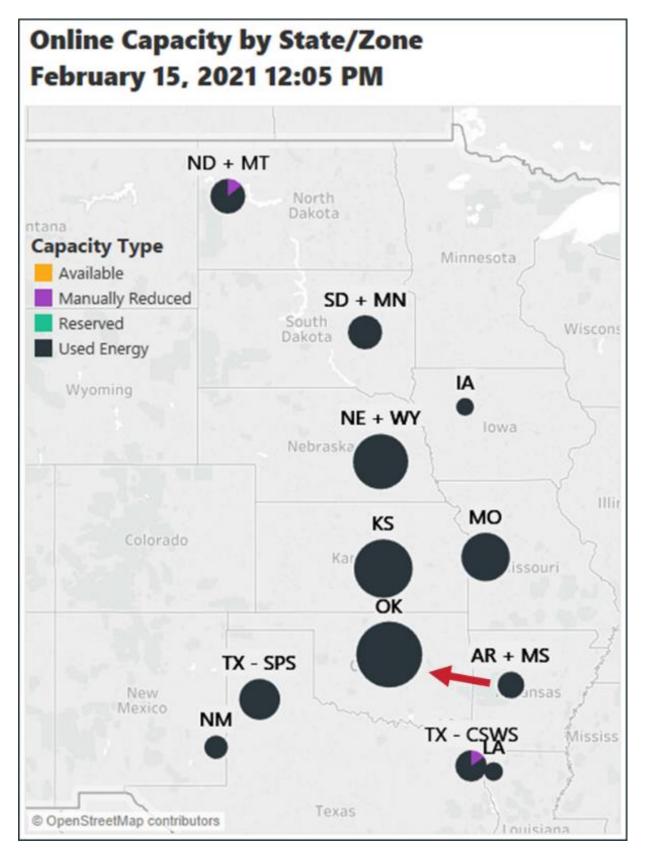


Figure 11: Map of online capacity (Feb. 15, 2021)

TUESDAY, FEB. 16: IN-DEPTH REVIEW

On Feb. 16, SPP directed a total of 2,718 MW of load shed: 1,359 MW at 6:44 a.m. and an additional 1,359 MW at 7:17 a.m. SPP also initiated the curtailment of up to 287 MW of firm exports as a share of SPP firm load obligation interruption. SPP sent its first instructions to partially restore load at 9:32 a.m., and sent subsequent instructions to restore the remainder of load at 10:07 a.m., effectively indicating that all load effected by the load-shed instructions could be returned to service. Figure 12 illustrates load and online generation with net energy imports and ACE during the morning of Feb. 16.

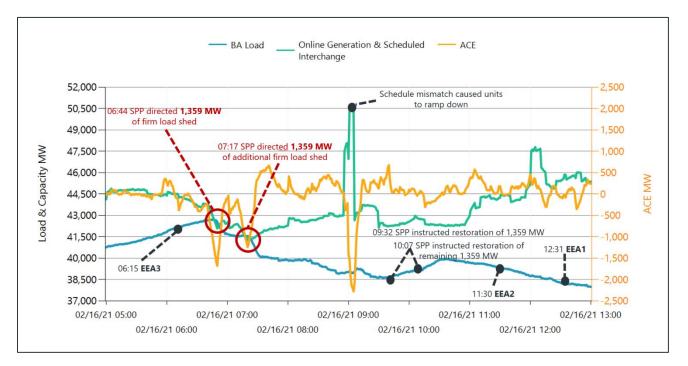


Figure 12: Load & Capacity with ACE (Feb. 16, 2021)

Near the time SPP issued load-shed instructions, the RTBM was unable to clear dispatchable headroom and was clearing only a small amount of reserves. As on Feb. 15, there was undeliverable capacity present on resources that were manually reduced. Figure 13 shows the general areas of online capacity near the time of load shed Feb. 16.

For this snapshot, a total of 1,862 MW was the manually reduced. Manual reductions were in place on several different resources to mitigate loading on various constraints across the SPP region. The red arrows indicate the locations and directions of flow for a few of the main constraints limiting generation.

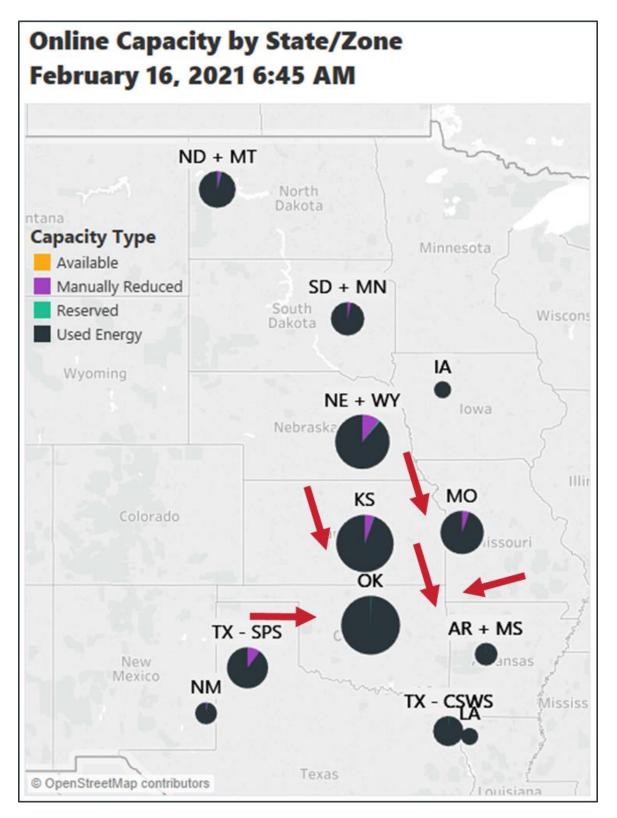


Figure 13: Online capacity map (Feb. 16, 2021)

WEDNESDAY, FEB. 17-FRIDAY, FEB. 19: OVERVIEW OF OPERATIONS

Although the worst of the event had passed, SPP continued to experience moments during Feb. 17-19 where its energy supply encroached on its ability to meet load and reserve requirements, requiring the declaration of heightened levels of Energy Emergency Alerts. Figure 14 shows generation with scheduled interchange and load, as well as load with contingency reserves.

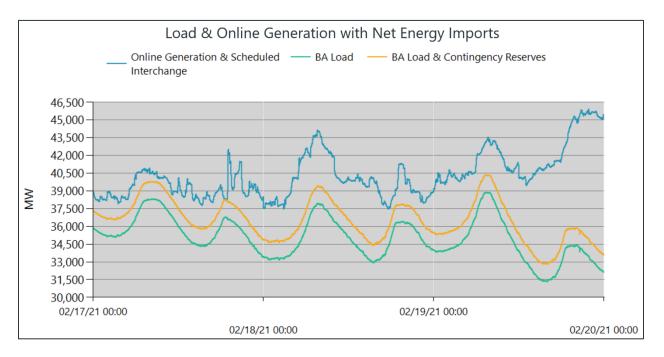


Figure 14: Load, Capacity and Load with Contingency Reserves (Feb. 17-19, 2021)

ANALYSIS OF OPERATIONAL AND MARKET PERFORMANCE

GENERATION AVAILABILITY AND FUEL ASSURANCE

During the 2021 winter weather event, all resource types experienced challenges ranging from operational reductions to total resource outages resultant from either frozen equipment or interrupted fuel supplies.

GENERATION ASSESSMENT PROCESS

SPP utilizes its Generation Assessment Process (GAP) to help ensure the SPP Balancing Authority's obligations can be met and to identify timeframes of allowable maintenance margin. The GAP methodology was reviewed and endorsed by the Operating Reliability Working Group. GAP is executed three times daily and results are posted publicly to ensure the most accurate information is available to generator owners/operators looking to schedule outages. SPP uses this information as part of its outage pre-approval process.

GAP creates a data set of actual historical values from the previous three years for all intervals plus and minus 15 days from the operating day. Maintenance margin calculation considerations include: total installed generation capacity (excluding variable energy resources), historical forced generation outages, current scheduled generation outages, historical wind performance, historical load and historical operating reserves.

CAPACITY AVAILABILITY

Based on historical averages over the past five years, SPP's market typically has about 55 gigawatts (GW) of available generation capacity¹⁶ in February. As illustrated in Figure 15, that capacity dipped to roughly 35 GW during the week of Feb. 14, 2021. This 20 GW reduction from typical available capacity was primarily due to higher than usual fuel-supply deficiencies, wind-turbine freezing, and other challenges associated with operating equipment in extremely cold conditions such as frozen cooling towers, intakes, fuel lines, transmitters, etc. On Feb. 15 and 16, roughly 50% of forced generation outages cited fuel-supply issues as their cause.

¹⁶ Includes reported available capacity of nonvariable resources and forecasted available energy from variable resources.

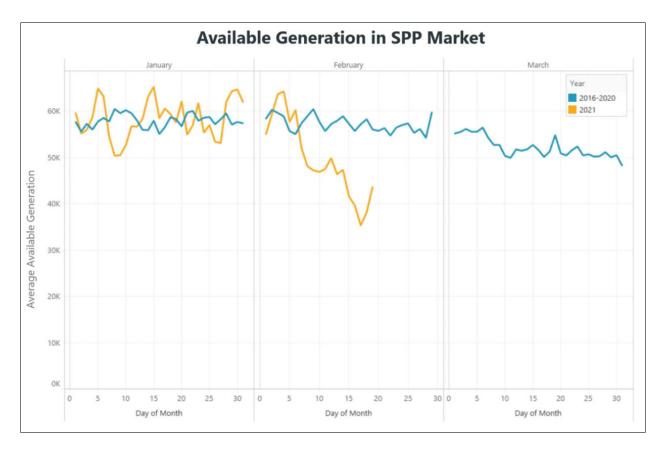


Figure 15: Available Generation in the SPP Market

FORCED OUTAGES

Figure 16 shows the forced generation outages in effect by fuel type during the two weeks preceding and the week of the event.

On Feb. 7, freezing rain and freezing fog moved into the central and southern regions of SPP (Kansas, Oklahoma and the Texas panhandle) and reduced available wind capacity due to ice buildup on turbine blades. Natural gas supply was limited due to extremely cold temperatures across the central U.S.¹⁷

SPP observed up to approximately 33 GW of forced outages during the week of the event, with an average of 30.5 GW of forced outages Feb. 16. Natural gas generation experienced an average of nearly 18 GW of forced outages during Feb. 16, and of those outages, nearly 75% cited lack of fuel supply as the cause.

¹⁷ Members and market participants submitted CROW tickets indicating icing issues on wind resources and fuel supply concerns for natural gas generators.

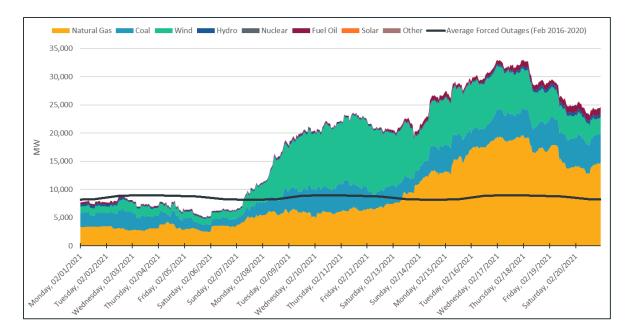


Figure 16: Forced generation outages as submitted in CROW by Fuel Type

Figure 17 shows the total generation unavailable due to forced outages, distinguished by the cause for the outage¹⁸ as submitted into SPP's outage scheduling tool, Control Room Operations Window (CROW). On average, over 48% of all forced outages experienced during the week of the event were caused by fuel supply issues.

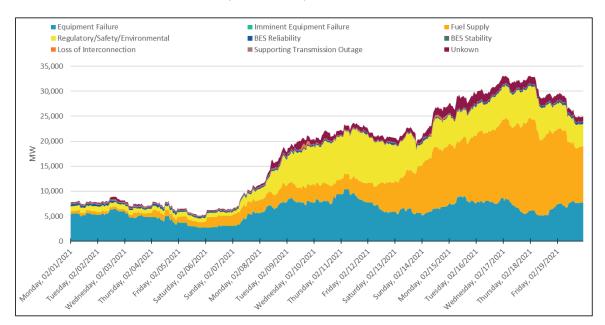


Figure 17: Forced generation outages as submitted in CROW by Cause Code

¹⁸ Outages citing the regulatory/safety/environmental cause code consist largely of wind turbine outages due to cold weather and icing.

GAS SUPPLY

Figure 18, Figure 19 and Figure 20 illustrate natural gas, wind and coal generation that were unavailable Feb. 1-20 due to forced outages, distinguished by the associated cause as submitted in CROW. On average, approximately 72% of all forced gas generation outages experienced during the week of the event were caused by fuel-supply issues.

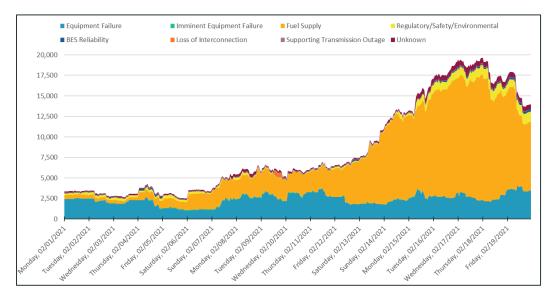


Figure 18: Forced natural gas generation outages as submitted in CROW by Cause Code

On average, approximately 51% of all forced wind generation outages experienced during the week of the event were caused by regulatory/safety/environmental issues, with 90% of those related to icing conditions.

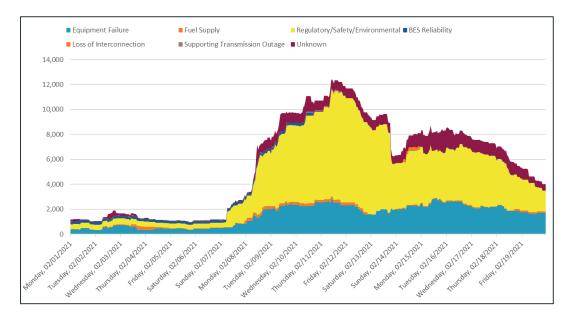


Figure 19: Forced wind generation outages as submitted in CROW, by Cause Code

On average, approximately 43% of all forced coal generation outages experienced during the week of the event were caused by equipment failure with another 28% caused by fuel-supply issues.

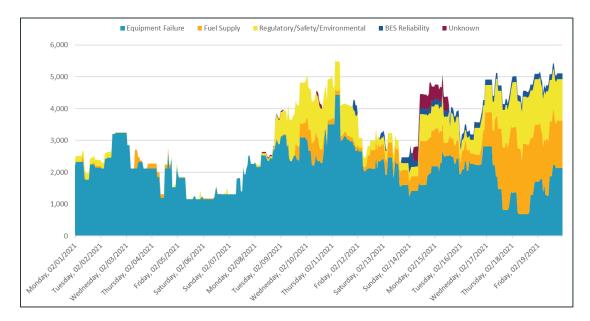


Figure 20: Forced coal generation outages as submitted in CROW, by Cause Code

GRID-SWITCHABLE RESOURCES

During the winter event, SPP coordinated with ERCOT regarding the use of grid-switchable resources that can operate in either SPP or in ERCOT. Three such resources are considered accredited capacity in SPP. These resources were committed and used as available to supply SPP load during the event when necessary to prevent service interruptions Feb. 15 and Feb. 16. SPP allowed the resources to supply load in ERCOT during times when they were not needed in SPP.

MUNICIPAL GENERATION, DEMAND RESPONSE AND BEHIND-THE-METER AVAILABILITY

There were municipal generators not directly connected to the SPP transmission system that were capable of operating but did not run during the event. SPP, as the BA, does not have a complete picture of all resources that may be available to assist during an energy emergency, and as a result some resources did not assist where needed. SPP did issue appeals to members to identify any resources not in the market that could assist with supplying load, but some were still not notified to come on-line.

CONCLUSIONS REGARDING FUEL ASSURANCE

The generating resources most impacted by the 2021 winter weather event were those fueled by natural gas.

Similar to electric power, the available natural gas fuel for consumption by electric generation and other customers is limited by the capacity of the supplies and transportation provided by the gas pipeline system. Extreme cold weather experienced across the SPP region resulted in natural gas procurement and deliverability issues. Increased demand for natural gas to heat homes combined with production issues attributed to wellhead freeze-offs resulted in a lack of access to natural gas by generator operators.

Upon review of information provided by the SPP Market Monitoring Unit (MMU), it is clear that extremely high natural gas prices were the primary driver of record high energy offers that exceeded the Federal Energy Regulatory Commission (FERC)-required offer cap of \$1,000/megawatt-hour (MWh) for the first time in SPP's market history. On Feb. 15, SPP's market price reached an all-time high of \$4,274.96/MWh in the day-ahead market (DAMKT). By comparison, the average price of energy in SPP's DAMKT for the entire year of 2020 was \$17.69/MWh. Natural gas markets are not subject to price or offer caps, while electricity markets like SPP's are.

It is important to note that the electric industry does not have the ability, nor should it have the responsibility, to ensure a reliable, resilient and affordable natural gas supply. It is incumbent upon the natural gas industry to make the changes necessary to improve the supply of natural gas during extreme weather events. It is imperative that regulators understand the limitations of the electric industry in improving natural gas supply. Any new requirements to improve natural gas supply need to be imposed upon the gas industry and not the electric industry if this situation is to be improved.

The lack of access to natural gas was the largest contributing factor to the severity of the event, and establishes the need for better coordination and communication between the gas and electric industries moving forward.

In particular, additional early communication of potential severe conditions and the forecasted high demand for natural gas could have provided both industries with useful preparation time.

SPP has made several improvements related to gas-electric coordination in the past five years. In 2015, FERC issued Order No. 809 "Coordination of the Scheduling Processes of Interstate Natural Gas Pipelines and Public Utilities." In response to the order, in October 2016, SPP shortened the DAMKT timeline by 30 minutes and shifted the closing and posting times earlier in the day. In May 2020, SPP further reduced the DAMKT timeline by an hour. In addition, between 2016 and 2018, SPP coordinated with market participants to increase awareness of the need for additional detail in outage reporting, particularly fuel issues. SPP also recently implemented a multiday commitment and pricing forecast, which should provide generation-owning market participants with additional information related to generation needs. SPP

continues to seek opportunities for gaining efficiencies that better align the DAMKT with the gas day.

While SPP has focused on communication between the RTO and the market participant, SPP believes there should be a focus on increased communication between the RTO and the gas industry, i.e., communicating the need for gas and any deliverability issues of gas. SPP also believes it is important to understand the impacts of the development of natural gas fueled resources on the gas industry. SPP also thinks it is imperative to coordinate new projects with the gas industry, with the goal being to either increase the RTO knowledge of gas resource availability or increase the availability of gas to those same resources.

Certain system conditions may result in severe impacts to the electric or gas infrastructure. Better coordination is needed between the electric and gas industries to identify potential infrastructure contingencies within the RTO that could have a large impact on gas generators within the SPP region. The SPP Balancing Authority (BA) Emergency Operating Plan (EOP) does not presently include procedures for assessing and analyzing gas infrastructure reliability impacts on the SPP region during severe weather events, capacity emergency procedures, significant pipeline maintenance outages, pipeline operational flow orders, or during any other applicable conservative operations event.

FUEL ASSURANCE RECOMMENDATIONS

#	TIER	CATEGORY	RECOMMENDATION
FA 1	1	Policy	Develop policies that enhance fuel assurance to improve the availability and reliability of generation in the SPP region.
FA 2	1	Assessment	Evaluate and, as applicable, advocate for improvements in gas industry policies, including use of gas price cap mechanisms, needed to assure gas supply is readily and affordably available during extreme events.
FA 3	2	Policy	Develop policies to improve gas-electric coordination that better inform and enable improved emergency response.

Table 11: Summary of recommendations to the board related to fuel assurance

RESOURCE ADEQUACY, PLANNING AND AVAILABILITY

Figure 21 illustrates generation capacity in SPP. Nameplate capacity reflects the maximum amount of energy that all generation in SPP can produce based on equipment ratings.

Accredited capacity is the amount of generation capability owned or purchased by entities in SPP responsible for serving load that is expected to be available to meet peak demand. Energy production reflects how much energy was actually produced by generating assets in SPP during the most recent year.

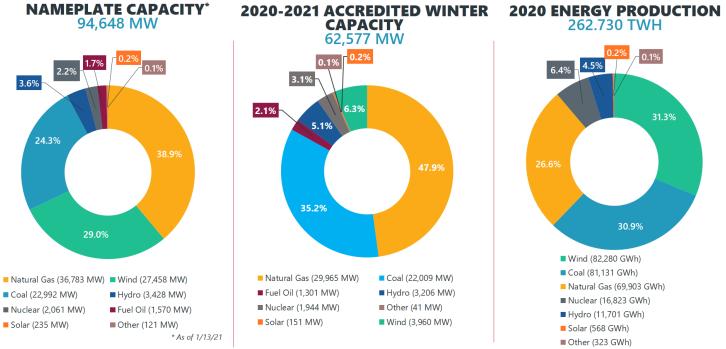


Figure 21: SPP generating capacity overview

During the periods on Feb. 15 and 16 when SPP declared an EEA 3, approximately 42% of nameplate capacity was available on average. The total amount of generation available during these time frames constituted approximately 65% of SPP's accredited capacity, with 87-88% of that available generation provided by accredited resources.¹⁹

¹⁹ Each year, SPP verifies the specific amounts of each generating resource owned by load-responsible entities in SPP that are accredited for capacity purposes. During the event, generation available to SPP consisted of both accredited capacity resources and those that are not accredited. For these numbers, available generation represents the total economic maximum capability of online generation resources.

Figure 22 shows the status of generation capacity in SPP, distinguishing capacity that was on outage, unavailable and available. It also shows the used energy.

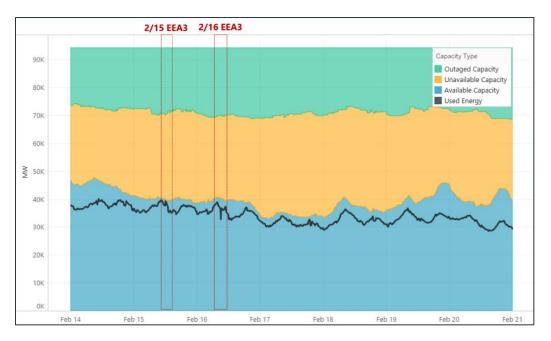


Figure 22: Total generating capacity in SPP

Considering only wind generation, 12-16% of nameplate capacity was available on average during the EEA3 events. The total amount of wind energy produced on average during these time frames constituted approximately 79-101% of accredited wind capacity, with 43-54% of that energy provided by accredited resources. This is illustrated below in Figure 23.

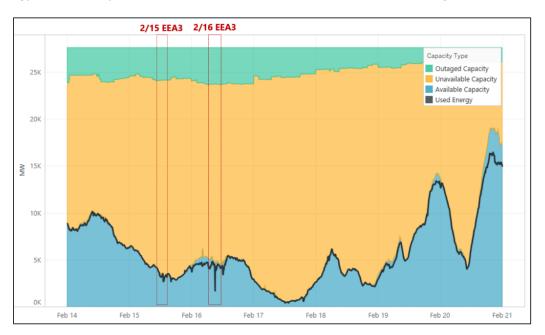


Figure 23: Total wind generating capacity in SPP

Regarding coal generation, about 77-79% of nameplate capacity was available on average during the EEA3 events. The total amount of coal energy produced on average during these time frames constituted approximately 87-89% of accredited coal capacity, with 98% of that energy provided by accredited resources. This is illustrated below in Figure 24.

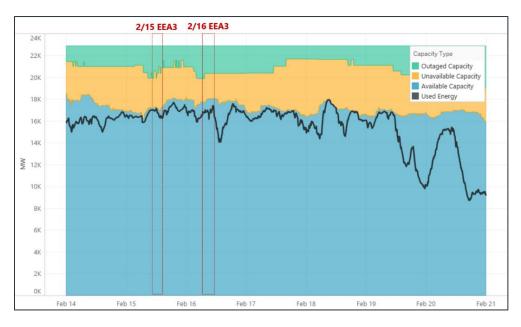


Figure 24: Total coal generating capacity in SPP

Regarding gas generation, about 34-37% of nameplate capacity was available on average during the EEA3 events. The total amount of gas energy produced on average during these time frames constituted approximately 40-45% of accredited gas capacity, with 95% of that energy provided by accredited resources. This is illustrated below in Figure 25.

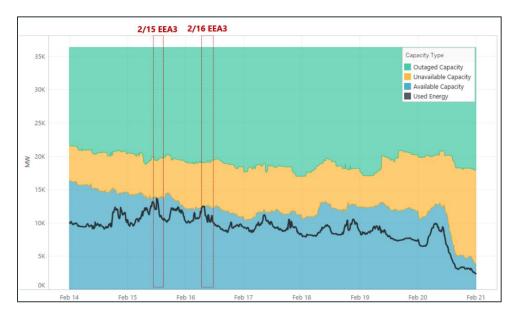
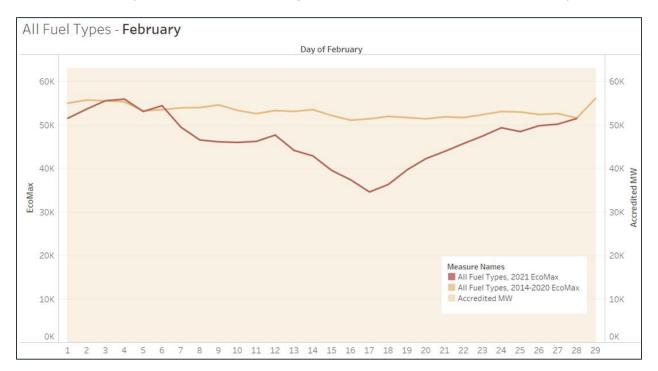


Figure 25: Total gas generating capacity in SPP

The following graphs compare available generating capacity with historical accredited capacity in February. The historical data set includes available generating capacity from each February of years 2014 through 2020. The shaded background indicates the total accredited amount of capacity that was applicable during February 2021.

The accredited value applicable to the 2020-2021 winter season is 62,577 MW for resources registered in the SPP market. The total accredited capacity used to meet resource adequacy requirements was 65,174 MW, which includes behind-the-meter generation not registered in the SPP market and firm imports to the SPP BA.

In the following graphs, available generating capacity for wind and solar is equivalent to the real-time dispatch amounts, while the generating capacity for all other fuel types relies on the real-time economic maximum limits for units that were not on outage. The economic maximum limit is the uppermost limit set in the resource market offer for which a resource can operate to without moving into emergency ranges.



Accredited capacity amounts used in these graphs are based on market resources only.

Figure 26: February 2021 available capacity as compared to prior year average

Wind availability was variable during February 2021. A significant icing event began Feb. 7, which contributed to the sharp decline in availability, as shown in Figure 27 below. Available capacity for wind is set to the real-time market dispatch of wind resources.

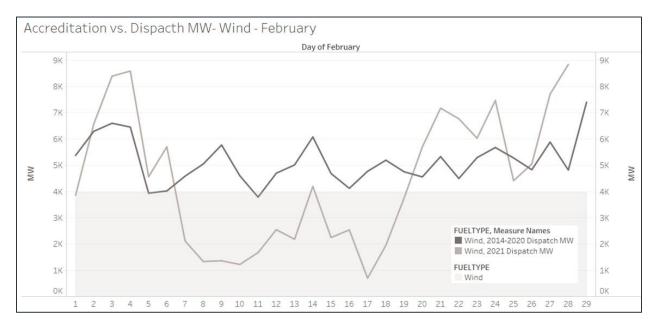


Figure 27: February 2021 available wind capacity as compared to prior year average

Coal availability for February 2021 fell roughly 2 GW below prior years. Available capacity for coal, shown in Figure 28, is based on the real-time economic maximum for units not on outage.

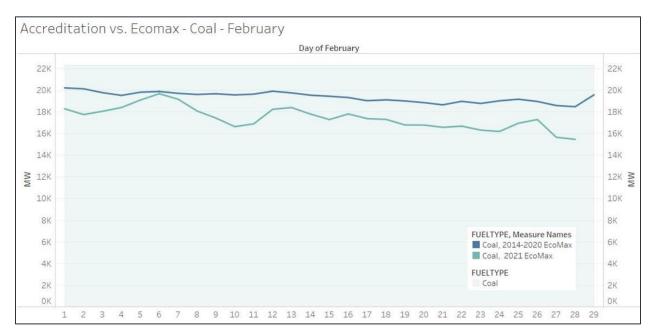


Figure 28: February 2021 available coal capacity as compared to prior year average

Gas generation availability dipped substantially during the week of Feb. 14. In Figure 29, available gas capacity is set to the real-time economic maximum for units not on outage.

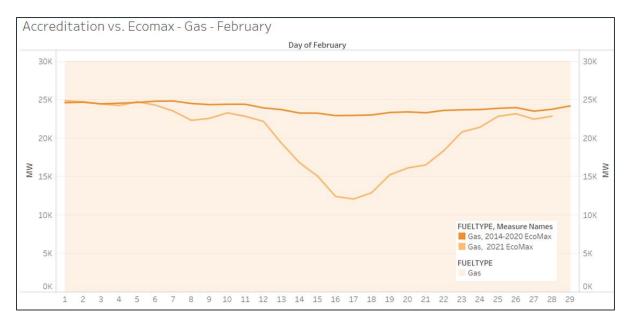


Figure 29: February 2021 available gas capacity as compared to prior year average

CONCLUSIONS REGARDING RESOURCE PLANNING AND AVAILABILITY

The 2021 winter weather event highlighted weaknesses of the components of the supplyside of the grid.

All forms of generation were stressed, and there were outages across all generation types. The event struck during a time of change in the way energy and capacity are supplied in the region. The event highlighted the need to further assess SPP's ability to reliably operate the system with the increased use of intermittent resources and further reduction of base-load resources. As the resource mix has changed and is expected to continue to evolve, the way resource adequacy has been determined in the past does not appear adequate to meet the needs of the future.

Accreditation values and capacity requirements based on summer assumptions do not adequately portray the amount of capacity that can be relied upon and needed during other critical seasons.

Summer peak assessments cannot accurately determine the needs of a severe event in the winter. Fuel supplies are under different constraints, wind and solar patterns are different, and the ability of a generator to start can vary markedly. Because of this, SPP needs to have a better understanding of the strengths and weaknesses of all resource types during times other than summer. SPP should also assess the importance of diversity in supply and demand resources

and how these resource types interact with each other during periods of stress and assess cost effective ways to ensure that reliability is able to be maintained. The 2021 winter weather event underlined the importance of this work.

Historically, data has shown the average economic max capacity for conventional resources in SPP's Integrated Marketplace is lower than the accredited capacity submitted for resource adequacy purposes. SPP and the SAWG have diligently worked over the past two years to begin implementing more robust and reliable accreditation methodologies across all resource types. This effort started with the implementation of the effective load carrying capability (ELCC) methodology for wind, solar and battery storage starting with the 2023 summer season.

Additionally, there is an effort underway to evaluate a form of performance-based accreditation for conventional resources. This important work should continue with extra emphasis and with focus on seasonal expectations.

Currently, SPP resource adequacy policies place an obligation on each load-responsible entity (LRE) to meet its individual winter season noncoincident demand plus the planning reserve margin (PRM) requirement. The winter season PRM is based on a Loss-of-Load Expectation (LOLE) study that is performed every two years and determines the appropriate amount of capacity needed to reliably maintain the one-day-in-10-year standard.

While this study encompasses the whole year, its focus is on the summer peak season, for which the majority of loss of load in the SPP region is analyzed to occur during the summer timeframe. Therefore, the PRM applied to the winter season is based on the summer season demand values. Expectations of abnormally excessive generation outages during extreme weather events (cold, heat, drought, flooding, atmospheric conditions) are not currently included in the planning study with a higher than previously experienced occurrence rate.

Currently, LREs that schedule planned outages during the summer season are not allowed to count that capacity toward their resource adequacy requirement. As risk of loss of load is seen to expand beyond the summer season into the winter season and potentially into the shoulder months, policies need to address how accredited capacity may be counted in the summer and winter seasons with planned outages taken into account.

RESOURCE PLANNING AND AVAILABILITY RECOMMENDATIONS

Table 12: Summary of recommendations to the board related to resource planning and availability

#	TIER	CATEGORY	RECOMMENDATION
RPA 1	1	Assessment	Perform initial and ongoing assessments of minimum reliability attributes needed from SPP's resource mix.
RPA 2	1	Policy	Improve or develop policies, which may include required performance of seasonal resource adequacy assessments, development of accreditation criteria, incorporation of minimum reliability attribute requirements, and utilization of market-based incentives, that ensure sufficient resources will be available during normal and extreme conditions.

EMERGENCY RESPONSE PROCESSES AND PLANNING

SPP's emergency response processes are detailed in the SPP BA Emergency Operating Plan (EOP)²⁰. This plan includes procedures for issuance of load-shed instructions. Load shed is a controlled interruption of electric service to end-use customers under an EEA level 3 when all other means of supplying internal load have been exhausted, or to maintain area control error (ACE) so as to not jeopardize the reliability of the bulk electric system. Per the SPP Operating Criteria and Appendices²¹, the Reliability Communications (R-Comm) tool is the primary means of communication for responsible entities to receive, acknowledge and carry out load-shed instructions issued by the SPP BA.

SPP staff performs load-shed tests regularly. SPP also conducts annual training for SPP operators on energy emergency alerts and load shed for the SPP BA, including the use of the R-Comm tool.

Each member transmission operator (TOP) is responsible for developing, maintaining and testing its own emergency response plan and for carrying out load-shed instructions pursuant to those plans.

LOAD SHED DURING SYSTEM CONGESTION

During load shed on Tuesday, Feb. 16, 2021, there were locations where generation was curtailed at the same time load was being shed on the same side of constraints. Considering that load shed can be considered a very expensive demand response unit, it may not be optimal to dispatch a high-cost unit up at the same time a lower-cost unit is being dispatched down in the same area. Pro-rata curtailments are reasonable when there is no congestion on the system but could lead to excessive load shedding during times when there is congestion on the system.

DISTINGUISHING BETWEEN FIRM AND NONFIRM EXPORTS

SPP did not distinguish between exports that were firm (associated with a capacity or firm energy transaction) versus nonfirm energy during the EEA. The North American Electric Reliability Corporation (NERC) Reliability Standard EOP-011-1 Attachment 1 identifies that during an EEA level 1, "Nonfirm wholesale energy sales (other than those that are recallable to meet reserve requirements) have been curtailed." During the event, SPP treated exports pursuant to their transmission service priority only without regard to the firmness of the energy that was associated with the transaction. SPP needs procedures and processes that clearly identify that curtailment is based upon the transmission service level for transmission curtailments and based upon the level of firmness of the energy for EEAs.

²⁰ Revision 7.5 (Effective 09/30/2020), https://www.spp.org/spp-documents-filings/?id=34055

²¹ Revision 2.2 (Effective 06/17/2019),

https://www.spp.org/documents/60100/spp%20operating%20criteria%20and%20appendices%20v2.2.pdf

EMBEDDED ENTITIES AND LOAD-SHED PROCEDURES

SPP did not have an accurate representation of which embedded entities were contained within various transmission operator (TOP) footprints. Additionally, some TOPs did not understand the load-shed amount they were given included the total load connected to their transmission footprint and not just their entities' load. As a result, some entities may have not been included in the load-shed event and other entities may have had incorrect amounts of load shed requested of them.

LOAD RATIO SHARE FOR LOAD SHED

The load ratio share used to determine each TOP's share of the manual load-shed amount is based upon prior year energy use for a season. Some customers were proactive and voluntarily reduced their demand for electricity in response to public appeals or as part of an interruptible load program. The current paradigm does not recognize the contributions to the entire SPP region that these reductions provide. One way to recognize these contributions would be to calculate load ratio shares used for load shed based upon actual loads at the time of the event.

LOAD-SHED INSTRUCTIONS

On Feb. 16, 2021, SPP initiated a load-shed event for 1,350 MWs of BA load followed by a second load-shed event for an additional 1,350 MWs of BA load 33 minutes later. The result was confusion by several TOPs who were unsure if they had received a second load-shed instruction, or a secondary notification of the initial load shed instruction. SPP staff noted that the separate instructions were accompanied by unique R-Comm event IDs. Although a partial load restoration was not necessary, SPP was prepared to use the load-shed calculator if the need arose. There is an R-Comm enhancement underway that would allow for systematic processing of partial load restoration.

INTERRUPTION OF CRITICAL LOAD

During the load-shed events, there were concerns from TOPs that natural gas compressor station loads may be curtailed, exacerbating the fuel shortage issue and causing a need for additional load shed.

There are additional concerns that these critical loads do not have adequate backup plans to continue operating in the event of a loss of interconnection to the grid such as gas fired compression. Reliance upon the electric grid to power compressors will lead to interruptions in service due to other forced outages not initiated by the TOP.

CONCLUSIONS REGARDING EMERGENCY RESPONSE PROCESSES AND PLANNING

SPP's and its members' emergency response processes, including use of load-shed procedures, were effective in preventing uncontrolled, more significant loss of load but could be improved to increase effectiveness and appropriateness of load-shed actions.

EMERGENCY RESPONSE PROCESSES AND PLANNING RECOMMENDATIONS

Table 13: Summary of recommendations to the board related to emergency response processes and planning

#	TIER	CATEGORY	RECOMMENDATION
ERP 1	2	Assessment	Evaluate alternative means of determining each transmission operator's allocation of load-shed obligations.
ERP 2	2	Action	 Implement improvements to load shed processes to be developed by the Operating Reliability Working Group (ORWG), such as: Utilize real-time load values when determining load-shed ratio shares. Train and drill on multiple overlapping load-shed instructions. Perform a detailed review of models used to determine load- shed ratio shares. Develop and document procedures and processes to address the timing and responsibility of curtailing exports before and during a load-shed event.
ERP 3	2	Policy	Develop a policy to ensure TOP emergency response and load-shed plans have been reviewed, updated and tested on an annual basis to verify their effectiveness, with attention to critical infrastructure.

OPERATOR TOOLS, COMMUNICATION AND PROCESSES

During Feb. 15 and 16, 2021, there were constraints loaded above 115% of their emergency ratings post-contingent. SPP has processes that instruct staff to perform a cascading analysis for post-contingent loading levels above 115%. Although this is good practice, the results of these analyses are not available for TOPs for review.

When SPP issues out-of-merit-energy (OOME) instructions, there is not a consistent method to inform SPP real-time operations personnel when conditions have changed that will permit the release of all or part of the OOME instruction. In addition, there were locations where low-cost resources were manually dispatched down at the same time high cost resources were brought online at the same BUS.

There were times when the market was unable to solve congestion due to the violation relaxation limit (VRL) being less than the cost to move resources. This was exacerbated by an increase in the maximum energy price, but when the market doesn't have enough resources to balance load with resources and interchange and resolve congestion, the congestion will remain. It may be beneficial in the long run to identify pockets where load reductions would be the least costly to resolve congestion once the congestion has not been corrected for several market iterations. In addition, it may not be readily apparent to TOP operators the Market Clearing Engine (MCE) is not respecting this constraint because the cost to solve the congestion is greater than the VRL.

The R-Comm tool performed well throughout the event. Communications were timely and the information provided to the TOPs via R-Comm was timelier than other methods of communications. Especially when messages require acknowledgement, there is a high degree of confidence the message will be received. When R-Comm was originally rolled out, there were concerns TOP operators may not pay attention to the messages that were sent over R-Comm alone. This event demonstrates that R-Comm is an effective mechanism for real-time operations communications between SPP and its TOPs. At times, the additional blast calls and satellite phone calls served as more of a distraction rather than an enhancement of the communication, but are not needed when R-Comm is functional.

While TOPs have avenues to view some SPP systemwide data, the paths are disjointed, and the data available does not provide a complete system overview. Offering TOPs a single tool that provides a complete system overview would help TOPs better understand the state of the SPP region in real time. Additionally, conservative operations alerts can have many different interpretations, ranging anywhere from business as usual to TOPs canceling and recalling outages. Associating conservative operations alerts with defined alert levels would give more meaning to the conservative operations alerts and help members react to the alerts accordingly.

The pre-event calls between SPP and the Operating Reliability Working Group (ORWG) members provided valuable communications on the situation unfolding. There were others in SPP who could have benefited from this information, and SPP could have benefited from others having this information firsthand. However, there was no readily available contact list that SPP could

utilize to quickly organize a conference call. Furthermore, it would be advantageous for SPP to develop email lists that utilize distribution lists developed by each operating entity for different types of notifications. SPP needs to identify whether each group may contain merchant employees or not. This will be determined by the type of information sent to each list. Having the entities maintain internal distribution lists with SPP just sending information to a single list, will place responsibility and control of who receives the messages within the membership. This may result in more up to date distribution lists.

CONCLUSIONS REGARDING EMERGENCY RESPONSE PROCESSES AND PLANNING

SPP's tools, communications and processes were largely effective during the winter weather event but should be improved to increase effectiveness and awareness among critical participants.

OPERATOR TOOLS, COMMUNICATION AND PROCESS RECOMMENDATIONS

#	TIER	CATEGORY	RECOMMENDATION
OTCP 1	2	Action	Develop or enhance the tools, communications and processes identified by the ORWG and needed to improve SPP and stakeholder response to extreme conditions, such as:
			• Enhance real-time cascading analysis studies and post results.
			• Develop tool(s) to increase operator awareness of Out of Merit Energy (OOME) instructions.
			• Enhance and expand the use of R-Comm. ²²
			Create a reliability dashboard to improve situational awareness for operators.
			Utilize member-maintained distribution lists for communications purposes.
			• Develop a process to update operations management during extreme conditions.

Table 14: Summary of recommendations to the board related to operator tools, communications and processes

²² R-Comm is the Reliability Communications tool, the primary means of communication for responsible entities to receive, acknowledge and carry out load-shed instructions issued by the SPP Balancing Authority.

MARKET DESIGN

PRICING DURING EEA EVENTS

PRICE RESPONSIVE LOAD AND PRICING DURING LOAD-SHED EVENTS

During the Feb. 15 and 16 load-shed events, SPP observed intervals during which locational marginal prices (LMPs) dropped below \$100. These lower LMPs may have sent the wrong signal to the market during a time when energy was needed so the load could be restored. The price formation and incentives for continued energy delivery may be improved during these times by modifying the pricing structure during load-shed events to continue to reflect prices associated with serving the desired amount of load and not the reduced amount of load due to the load shed. Incentives for price-responsive load in SPP's market may also improve the price formation during these times by allowing the market to determine load reduction based on offers and congestion.

VIOLATION RELAXATION LIMITS AND DEMAND CURVE PRICING DURING EMERGENCY CONDITIONS

During the event, SPP also observed instances where transmission constraint violations occurred due to energy offer prices exceeding the VRL price. Energy prices offered above the highest VRL price can overpower the cost to re-dispatch around transmission constraint that leads to these violations. The current VRL prices were set based on analysis using the FERC approved \$1,000 energy offer cap. However, during the 2021 winter weather event or other emergency conditions when energy offers are greater than \$1,000, these VRL prices may not be appropriate.

SPP also observed violations on the spinning reserve requirement and resource ramp rate constraints. Spinning reserve and resource ramp rates are priced as VRLs. These VRL prices may not provide transparent prices during events such as the 2021 winter weather event. SPP may desire to change these two requirements to be demand curves instead of VRLs, but this also means SPP must determine the appropriate price for these demand curves.

APPLICATION OF EMERGENCY LIMITS

During the 2021 winter weather event, system conditions dictated SPP release maximum emergency capacity operating limits in accordance with the prescribed language in both the Integrated Marketplace Protocols and Attachment AE of the SPP Open Access Transmission Tariff. This release of maximum emergency capacity operating limits allowed for DAMKT dispatch values up to these limits for a number of resources, including some VERs. Additionally, while the DAMKT used emergency capacity operating limits as prescribed by the governing documents, in real time, emergency capacity operating limits were not used due to operational concerns. This raises the question as to whether or not the application of maximum emergency capacity operating limits is appropriate and provides the value SPP and the membership envisioned during the design of the Integrated Marketplace.

DAY-AHEAD MARKET AND MARKET-TO-MARKET

One purpose of SPP's DAMKT is to give generators and LSEs a means by which to schedule activities sufficiently prior to their operations. This is typically based on a forecast of their needs and consistent with their business strategies. Although SPP committed many resources for reliability reasons, rather than through the usual DAMKT process, the DAMKT continued to give reasonably accurate predictions of the operating day. The exceptions were Feb. 13 and 14, 2021, which SPP repriced after-the-fact.

While the DAMKT looks ahead and the market-to-market process focuses on real-time, they are traditionally both views as tools to further enhance economic benefits of the Integrated Marketplace, not to enhance reliability. During the 2021 winter weather event, their reliability benefits were evident. By committing resources through the DAMKT process, it reduced the dependency of capacity generation being required to be committed through the reliability unit commitment processes. During the event, this was critical, as it was even more vital to the overall capacity needs to the SPP footprint to ensure all available generation could be utilized appropriately.

Similarly, the market-to-market process's ability to use the combined generation fleet of both SPP and MISO to mitigate constraints further displayed its reliability benefits. The process allowed for a more systematic response than the alternative methods such as transmission loading relief (TLR). It also provided a mechanism for increased real-time communication on how mitigation of internal RTO constraints with internal generation would impact the neighboring RTO's constraints.

MULTIDAY RELIABILITY ASSESSMENT

SPP's Integrated Marketplace design consists of numerous unit commitment processes beginning with the multiday reliability assessment (MDRA), continuing with the DAMKT and concluding with the day-ahead, intraday and short-term reliability unit commitments (RUC). The purpose of the MDRA is to evaluate the reliability-based need to issue instructions to start to resources that cannot be committed in the day-ahead RUC because of their long lead time as well as committing resources as part of conservative operations, as outlined in the SPP BA EOP.

As part of conservative operations, SPP issued resource commitments of various lead times well in advance of the DAMKT to give early notice that the resources would be needed and to allow more time to procure the appropriate amounts of fuel needed for the duration of the event. Although similar commitments have been made as part of conservative operations in the past, the scale during this event was unprecedented and has allowed SPP to assess the processes, procedures and governing language associated with the MDRA process.

DISTPATCH TARGET ADJUSTMENT PROCESS

During the 2021 winter weather event, the SPP BA activated an operational tool downstream from the Real-Time Balancing Market (RTBM) clearing called Dispatch Target Adjustment (DTA). This tool lives in the emergency management system (EMS) application RTGEN. The DTA tool is typically used by SPP operations to balance the SPP region in times when the MCE is not functioning properly or not working at all.

During the 2021 winter weather event, the SPP BA used the DTA process to ensure its ability to balance the region and keep ACE in check due to insufficiencies in cleared operating reserves from the RTBM and due to uncertainty around the timing of curtailed tags from MISO. Notably, the RTBM cases continued to solve and approve, publishing new dispatches and LMP every five minutes. DTA takes the last solved and approved RTBM and adjusts the resulting setpoint as needed to chase the load using the marginal cost calculated in that RTBM. While the setpoint adjustments were generally in merit and updated as RTBM cases approved, there were many instances where resources were positioned out of merit and financially harmed.

MARKET DESIGN RECOMMENDATIONS

#	TIER	CATEGORY	RECOMMENDATION
MKT 1	2	Policy	Develop and improve policies to ensure price formation and incentives reflect system conditions.
MKT 2	2	Action	 Develop and implement market design and market related enhancements identified by the Market Working Group to improve operational effectiveness and ensure governing language provides needed flexibility and clarity, such as: Improve the Dispatch Target Adjustment Process. Enhance the Multiday Reliability Assessment Process.
MKT 3	2	Policy	Develop policies to ensure financial outcomes during emergency conditions are commensurate with the benefits provided.

Table 15: Summary of recommendations to the board related to market design

TRANSMISSION UTILIZATION AND PLANNING

CONGESTION

Congestion describes a condition when usage of transmission facilities exceeds reliable operating limits. SPP and neighboring areas experienced very high levels of congestion during the winter event. Congestion particularly posed challenges, as an abnormally high number of transmission system constraints²³ experienced high loading. Many constraints were as much as 10-20% above their post-contingency operating limits, and some were near real-time operating limits. Primary contributors to system congestion during the focused period of Feb. 15-19 included, but are not limited to:

- Winter peak load levels.
- High import flows from neighboring systems into SPP.
- High export flows into ERCOT from SPP including schedules using firm transmission.
- MISO regional directional transfer flow at times in excess of the 3,000 MW north-tosouth contractual limit.
- Unrecallable transmission outages.
- Congestion and operational challenges in neighboring systems.

Mitigation methods utilized to manage system congestion included, but are not limited to:

- Market redispatch.
- Out-of-merit-energy (OOME).
- Transmission Loading Relief (TLR).
- Post-contingent load shed plans.

Table 16 shows some mitigating actions that occurred Feb. 15-19. Market breached/bound transmission constraints indicate those for which SPP was actively trying to redispatch generation as a mitigation method. Only SPP member-owned constraints are included and, as these are daily counts, one constraint may recur multiple days. OOME counts include each unique resource instruction (e.g., an OOME cap issued for a resource at 100 MW and later reduced to 50 MW will be reflected as two OOMEs). TLRs are those issued by SPP. For reference, the 2016-2020 daily average number of OOMEs issued on any day in February is less than one,

²³ Transmission system constraints are transmission elements or groups of elements that limit or constrain distribution of electricity due to necessary imposition of reliable operating limits. Constraints are sometimes referred to by the industry as "flowgates."

and the daily average number of breached/bound constraints for the same time periods is 15.3 constraints.

Table 16: Daily mitigation summary (Feb. 15-19)

DAILY COUNT ITEM	FEB. 15	FEB. 16	FEB. 17	FEB. 18	FEB. 19
Market Breached/Bound Constraints	43	54	22	19	24
OOME	25	41	4	9	10
TLR	2	1	0	0	0

Figure 30 shows the number of SPP member-owned constraints that were overloaded during each hour Feb. 15-16. The sharp drop in the number of overloaded constraints that occurs after 7 a.m. Feb. 16 is due in part to SPP system load shed. Certain constraints may fall into multiple overload categories for a particular hour. The chart captures all instances of constraint loading in each category and does not necessarily indicate that loading persisted at high levels for the entire hour. For example, a constraint that was loaded at 105% for 20 minutes and loaded at 115% for 10 minutes would be captured in both the >100% and the >110% categories for a given hour.

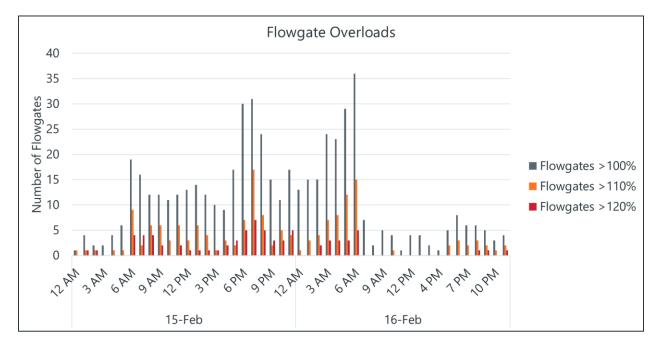


Figure 30: Hourly constraint overloads (Feb. 15-16)

Constraints loaded at or above 115% post-contingent are considered 'severely loaded.' These constraints are analyzed further by real-time staff to determine if they pose a potential risk to

the interconnection. Analysis includes running contingency analysis studies with both the monitored and contingent facilities removed from service to look for cascade type situations. During Feb. 15-19, real-time contingency analysis (RTCA) identified several constraints loaded over 115% post-contingent. The specific regions captured Figure 31 were particularly subject to severe loading.

Region	Flow Direction	Contributing Factors	Primary Reliability Concerns	Mitigation Actions	
Western Kansas	$NW \rightarrow SE$ (into SPP)	 Heavy imports into SPP 345 kV line outage 	 Real-time overloads Potential loss of load pocket Low voltage 	 OOME Post-continent load shed plan 	
Eastern Nebraska Eastern Kansas	$NE \rightarrow SW$ (into SPP)	Heavy imports into SPP	Potential for widespread issues for the loss of 345 kV path	TLROOME	
Western Kansas	$E \rightarrow W$ (into SPP)	 Heavy imports into SPP 500/161 kV transformer outage 	 Potential voltage collapse in northern Arkansas Real-time overload on 500 kV line 	TLROOME	
Eastern Texas	$E \rightarrow W$ (into SPP and ERCOT)	 Heavy imports into SPP Area generation trip 	 High post- contingent loading in SPP MISO concerns due to real-time overloads Low voltage 	TLR	

Figure 31: Regional overview of severe loading

INTERCHANGE WITH NEIGHBORING ENTITIES

During the event, SPP observed the highest level of imports into its market since it went live in March 2014. SPP reached total imports of higher than 7,500 MW during the event and reached a total net scheduled interchange of more than 6,000 MW of imports. These imports were needed to help SPP meet demand and reserve obligations throughout much of the event. Figure 32 shows exports and imports by firm and nonfirm status for Feb. 10-20.

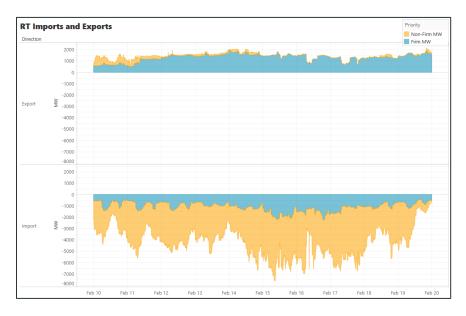


Figure 32: Real-time imports and exports by status (Feb. 10-20)

Curtailment of imports was a key factor in the necessity to shed load on both Feb. 15 and 16. Figure 33 provides a closer look at real-time imports and exports during critical time periods.

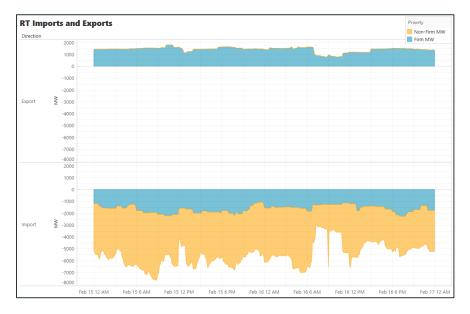


Figure 33: Real-time imports and exports by priority (Feb. 15-17)

The following figures illustrate SPP's net interchange with the remainder of the eastern interconnection during load-shed timeframes. On Feb. 15 (Figure 34), TLR curtailments effective at 12 p.m. reduced energy imports into SPP. Once energy imports were restored, SPP could instruct load restoration.

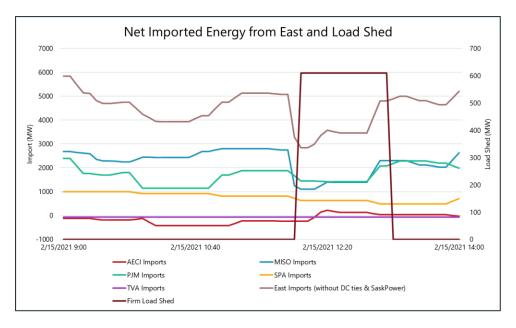


Figure 34: Eastern Interchange (Feb. 15, 2021)

As illustrated in Figure 35, on Feb. 16, schedule curtailments effective at 7 a.m. reduced energy imports into SPP. The sudden spike in imports that appeared shortly after 8:30 a.m. was the result of an inadvertent schedule adjustment during execution of the curtailments that was quickly corrected.

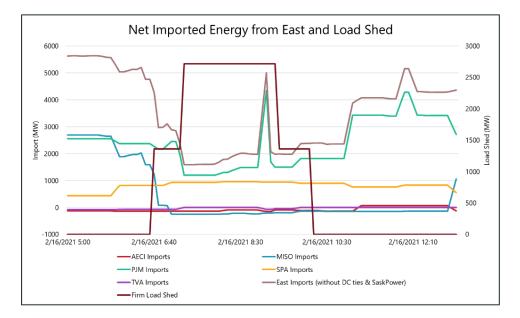


Figure 35: Eastern Interchange (Feb. 16, 2021)

WESTERN INTERCONNECT TIES

Seven DC ties connect SPP to the Western Interconnection. During the winter event, four of the seven ties were in service. The three ties that were not operable were out of service in advance of the winter event on scheduled outages. Figure 36 shows flows across the operable DC ties during Feb. 15-16. Negative values indicate flows into SPP.

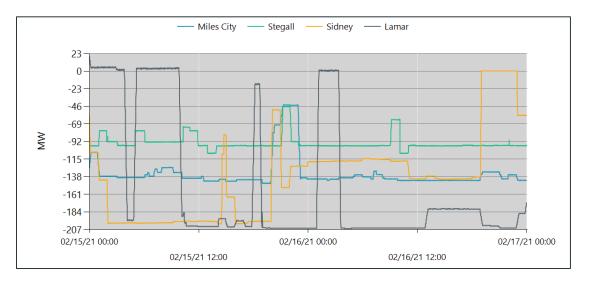


Figure 36: West DC Tie Summary

ERCOT TIES

Two DC ties connect SPP and ERCOT. Both were in operation during the winter event. Figure 37 shows flows across the ERCOT DC ties Feb. 15-16. Positive values indicate flows into ERCOT. At times, ERCOT DC ties were reduced due to curtailments associated with EEA 3 conditions in SPP and TLR curtailments from IDC due to congested constraints.

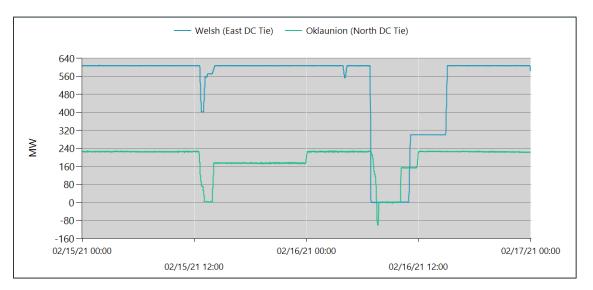


Figure 37: ERCOT DC Tie Summary

SASKPOWER PHASE SHIFTER

SaskPower (Saskatchewan, Canada) connects to SPP through a phase-shifting transformer. This tie was used to import power into SPP during the winter event. Figure 38 shows flows across the SaskPower phase shifter Feb. 15-16. Negative values indicate flows into SPP.

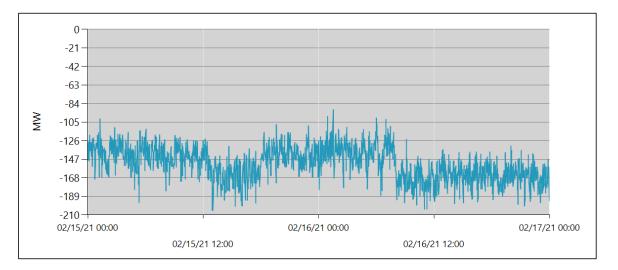


Figure 38: SaskPower Phase Shifter Flow

CONCLUSIONS REGARDING TRANSMISSION UTILIZATION AND PLANNING

Adequate transmission to deliver power is critically important in decreasing the impact of future extreme conditions, provides added resilience and could mitigate the need to implement load-shed procedures.

Although severe congestion was experienced at times during the 2021 winter weather event, significant investments that have been made over the last 10-15 years to upgrade the SPP transmission system allowed SPP to more fully utilize the generating resources that were available. SPP also was able to rely on capability of the broader transmission network to import significant amounts of energy from its neighbors. Transmission, both within and outside SPP, proved critical and beneficial in avoiding longer controlled interruptions of service.

Future evaluations of transmission needs should consider impacts of severe events.

This increased transmission utilization during the event pointed to the importance of appropriately assessing the deliverability of a dispersed set of resources across the Eastern Interconnection during such times. The event and congestion that existed also highlighted that SPP should improve efforts in the transmission planning study processes to evaluate adequate transmission capacity needed during normal and emergency conditions. Other forms of energy and an increased focus on improving the transmission system are critical to decrease the possibility of further controlled interruption of service to customers. The 2021 winter weather event is a credible scenario that needs to be adequately scrutinized to understand potential impact of such events and protect against as SPP plans for the future (gas unavailability and the inability to meet demand with intermittent resources).

TRANSMISSION PLANNING RECOMMENDATIONS

Table 17: Summary of recommendations to the board related to transmission planning

#	TIER	CATEGORY	RECOMMENDATION
TXP 1	2	Policy	Develop policies that facilitate transmission expansion needed to improve SPP's ability to more effectively utilize the transmission system during severe events.
TXP 2	3	Policy	Develop transmission planning policies that improve input data, assumptions, or analysis techniques needed to better account for severe events.

SEAMS AGREEMENTS AND EMERGENCY ASSISTANCE

The SPP market relies on price signals to incent market participants to submit import interchange transactions when energy supply becomes limited. However, there may be situations where these commercial import interchange transactions are insufficient for the SPP BA to maintain adequate operating reserves and SPP must initiate an EEA in accordance with NERC Reliability Standards. Assistance from neighboring BAs and RTOs may need to be relied upon to provide emergency energy during these situations.

SPP had seams agreements with each of its neighbors during the winter weather event, but those agreements had inconsistent provisions regarding the exchange of and compensation for emergency energy. SPP relied heavily on imported energy provided by neighboring entities during the event, including from those with whom SPP has a seams agreement.

Certain agreements require that the requesting entity be in an EEA Level 2 or higher, that the emergency energy be formally requested, and that the amount (MWs) and duration be coordinated. As specified in these agreements, emergency energy transactions are intended to continue only until they can be replaced by normal commercial transactions. The rates and charges associated with these emergency energy transactions include a transmission charge and an energy portion.

Other agreements contain provisions specifying expectations for sharing emergency energy but do not specify payment terms. When emergency energy is provided pursuant to those

agreements, the provider is subject to prevailing market prices. The lack of specific payment terms in these agreements denies those providers certainty that they may recover costs associated with providing emergency energy. Lack of certainty could dis-incent the provision of available emergency assistance in the future.

CONCLUSIONS REGARDING SEAMS AGREEMENTS

During the 2021 winter weather event, SPP relied heavily on emergency assistance it received, but the inconsistent terms and provisions in current seams agreements create uncertainty going forward and should be addressed.

SEAMS AGREEMENTS RECOMMENDATIONS

Table 18: Summary of recommendations to the board related to seams agreements

#	TIER	CATEGORY	RECOMMENDATION
SEAMS 1	2	Action	Improve seams agreement provisions with neighboring parties to facilitate adequate emergency assistance and fairly compensate emergency energy.

ANALYSIS OF FINANCE, SETTLEMENTS AND CREDIT

Extreme cold, increased electricity use, high price of natural gas and limited generation resulted in dramatic price increases across SPP's Integrated Marketplace footprint. SPP experienced historically high market settlements for the impacted operating days: \$16.3 billion have been settled for Feb. 13-19. Figure 39 shows the sum of payments made to (MP Credits) and collected from (MP Charges) market participants (MP) from August 2020 to June 2021. The dramatic spikes in the invoice totals are due to the high prices during the event's operating dates.

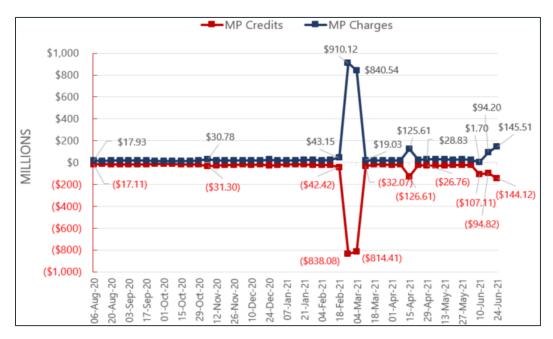


Figure 39: Weekly Marketplace Invoice Amounts (August 2020-June 2021)

Note: The June 10 invoice included the yearly ARR/TCR closeout dollars paid out on the last day of the planning year (May 31).

COST OF ENERGY

74% of settlement dollars (\$12.13 billion) were due to various energy product charge types. Energy settlement dollars are paid to resources for injecting energy into the market and collected from load for consuming it. Prices were much higher than the typical averages for February. Due to the emergency status of the RTO and the need to find as much generation as possible, the DAMKT was committing all available units. In some cases, uneconomical units were committed, which resulted in high prices and led to a larger than normal volume of commitments in the DAMKT compared to the real-time balancing market (RTBM).

ORDER 831 – OFFER CAPS

SPP implemented tariff and system changes to comply with FERC Order 831. The order requires that each resource's incremental energy offer be capped at the higher of \$1,000/MWh or that resource's verified cost-based incremental energy offer, as well as capped verified cost-based incremental energy offers over \$1,000 must be approved by the Market Monitoring Unit (MMU) before the start of the market (DA, RUC and RTBM).

SPP and the MMU filed a joint waiver with FERC to adjust the timelines for submission and verification of final costs and to align timing of deadlines with the anticipated timing of when generators would receive their final gas invoices.

MAKE-WHOLE PAYMENTS (MWP)

14% of total settlement dollars during the event were the result of make whole payments (MWP) to generators to make them whole to their costs (offers) in the market. A total of almost \$880 million was paid out to resources that supplied energy in the DAMKT during the impacted days. That amount was funded by MPs with energy withdrawals in the DAMKT. An additional \$220 million in MWP was paid in the RTBM to make generators whole to their real-time energy provided. RT MWP are funded by cost causers: virtual offers, deviations between day-ahead and real-time market for loads and imports/exports, and generators that deviate in real time.

SETTLEMENTS

Settlement calculations are performed for each operating day using the data available at that time. In addition to the three 'standard'²⁴ settlement postings, resettlements can be scheduled *as needed* following the S120 settlement posting for a given operating day. An MP may dispute items included in a settlement statement (or invoice) according to the following criteria established in the tariff/protocols.

There was a significant increase in settlement disputes as a result of the event. Many of the disputes were expected to be resolved with the posting of the S120 settlements. Some have already been granted upon verification that the issues were resolved.

MARKET PARTICIPANT CREDIT

The event created credit requirements never before seen for many of SPP's MPs. Market participants who were net purchasers of energy during the event experienced significant postevent collateral liabilities. The severity of energy prices could have potentially created a liquidity

²⁴ Standard settlement postings occur seven, 53 and 120 days after the operating day. These are referred to as the S7, S53, and S120 postings

crisis in the energy market and caused some participants to default on collateral calls or payment obligations. FERC approved a waiver extending the timing of collateral calls, which assisted load-serving utilities with capital management.

The event also exposed many MPs to payment of significantly higher natural gas invoices than normal and their accompanying collateral requirements from suppliers. Some participants were simultaneously exposed to neighboring energy markets that also experienced sustained and severe price spikes.

SPP's credit policy (Attachment X of the tariff) reacted aggressively to sudden and extreme energy price increases. By design, it assumes that swings in trading volumes and/or energy prices indicate sustained trends. Market participants with extremely high energy invoices were also required to post collateral to ensure future payments could be made. Many collateral requirements significantly outran the unsecured credit allowances granted by SPP.

During the event, the MMU calculated that virtual energy participants made \$400 million in the market. The MMU expressed that had prices "gone the other way," SPP's market may have been exposed to credit/payment defaults from some of these financial-only participants.

Total potential exposure (TPE) calculations for day-ahead and real-time energy were ineffective in dealing with the short-term, temporary price spikes. The TPE would have required temporary collateral postings up to five times higher than actual invoice liabilities, inconsistent with the specific event risk. FERC's waiver effectively helped maintain liquidity, assuming all load-serving entities paid their invoices in full and on time.

Virtual reference prices may have undervalued credit risk during scenarios where actual DA/RT variances were greater than the reference prices used for credit exposure calculations. The extreme pricing experienced during the 2021 winter weather event may also have an adverse impact on the calculations of virtual reference prices for first quarter 2022.

DATA ISSUES

A number of factors had an impact on the data provided to settlements. There have been no identified issues with the settlement calculations, only the upstream data provided to the settlement system for use in the calculations:

- **Multiday reliability commitments:** A software error incorrectly locked in resources from Feb. 13 through Feb. 14. Software changes allowed offers to be updated starting Feb. 15, but analysis found this change did not completely fix the issue.
- **Day-ahead reprice:** Original DAMKT results for operating days Feb. 13 and 14 were not accurate as a result of commitments and prices based on MDRA offers, rather than updated offers. This caused prices to be much lower than if correct offers were used and impacted the day-ahead quantities awarded.

- **Order 831 offer caps:** As a result of MMU-verified offers pushed for Feb. 13 and 14 (due to the MDRA software error), some previously settled MWP were clawed back in the S120. For Feb. 15-19, the majority of offers were not approved before the market closed, and S120 MWP increased as offers were verified and approved by MMU.
- **Other data issues:** SPP was in a dispatch target adjustment (DTA) anytime an EEA 2 or above was declared. Unlike previous usage of DTA, the market continued to solve in these instances. Some resources were moved counter to the offer provided to the market. The decision was made to settle DTA time periods as out of merit energy.

EMERGENCY SCHEDULES

Four neighboring entities submitted emergency schedules to provide assistance to SPP during the event. The majority were settled via the normal settlement process, with some limited manual adjustments via processes outlined in SPP's seams agreements.

SPP ACCOUNTING

SPP utilizes automated clearing house (ACH), a form of electronic funds transfer that settles usually the day after a transaction is initiated to pay MPs on a weekly basis. SPP also uses ACH to debit the accounts of those MPs owing SPP for their market invoices and who have elected to have such amounts drawn from their accounts by SPP. Due to the next-day-settlement nature of ACH payments, banks impose limits on their customers for ACH transactions to mitigate their credit risk. The event resulted in the total amount of weekly market ACH payouts and ACH receipts being exponentially larger than SPP's ACH limits with its bank for a two-week period in March.

SPP'S PERFORMANCE OF FINANCIAL FUNCTIONS

The new settlements system enabled SPP to be efficient, flexible, collaborative and proactive during the settlement of the winter event operating days. The efficiency of the new system, including the ability to process and validate manual data files to address data issues in real time, provided a means to deliver financial data to other departments and to the officer team quickly for consideration in the decision-making process.

SPP's credit department was able to use this data to research and analyze various scenarios that might have resulted in potential credit default events. As a result, staff filed a waiver request approved by FERC to extend the collateral call timeframe to help ensure liquidity in the energy market during the event. Staff was able to coordinate with all of the significantly affected utilities to provide data for their capital management and to ensure payments were made in full and on time.

As soon as SPP's ACH issue became known, staff reached out to and regularly updated its bank to explain the event and to alert them about the issue with the upcoming large ACH

transactions. SPP and the bank were able to temporarily switch to an ACH process called ACH secured funds, resolving limit issues and ensuring MPs received their payments on the regular payment due date. All transactions cleared on time with no problems and with no adverse or unexpected impacts on MPs.

CONCLUSIONS REGARDING CREDIT AND SETTLEMENTS

MDRA commitments resulted in data scenarios that are not typically seen in the market. In many cases, the tariff does not provide clear language with regard to how SPP systems should treat these scenarios. There should also be consideration given to where the tariff is lacking and what additional language is needed to avoid similar data issues should there be another weather event that impacts the SPP footprint.

Some scenarios encountered during the event weren't addressed in the original 831 compliance filing. SPP and the MMU will collaborate to understand these impacts and potential need for future changes to the tariff language, market processes and settlement calculations.

SPP should consider changes to the language filed with FERC regarding cost submissions and verification timelines. The timeline outlined in the tariff is not feasible in instances like those experienced during the event. SPP may also consider working with FERC to establish possible changes to capping levels based on the emergency status of the RTO.

The current design of the market allows for participation of non-asset owning MPs or financialonly participants. In some cases, these financial-only MPs benefited greatly from these events. Further analysis should be conducted to determine if these payments are appropriate and if the current design of the market is sufficient.

CREDIT AND SETTLEMENT RECOMMENDATIONS

#	TIER	CATEGORY	RECOMMENDATION
CR 1	2	Assessment	Assess need for a waiver of credit-related provisions in the tariff to avoid expected reduction of virtual activity in 1Q'22.
CR 2	3	Assessment	Evaluate effectiveness of SPP's credit policy during extreme system events — focusing on price/volume risk, determination of total potential exposure, participant/counterparty risk, etc. — and develop warranted policy changes.
CR 3	3	Action	Clarify tariff language related to SPP's settlements and credit-related authorities and responsibilities.

Table 19: Summary of recommendations to the board related to credit

ANALYSIS OF COMMUNICATIONS

Throughout the February 2021 winter weather event, SPP used a number of communication channels to keep members and public throughout its service territory apprised of changing grid conditions. Operators followed clearly defined protocols for coordinating with member utilities.

In its analysis of communications before, during and immediately after the event, the Communications Comprehensive Review (CCR) team sought to identify ways to improve the accuracy, timeliness, reach and overall effectiveness of future emergency communications. To do so, they conducted several analyses and gathered input from several specific stakeholder audiences.

First, the CCR team evaluated the timeline and content of written communications during the week of Feb. 14-20. This review helped the team identify where messaging could have been clearer, where the sequence of communications activities was either helpful or problematic, why some messages were timelier than others and whether the appropriate audiences received the right information at the right time.

Second, the team conducted surveys of specific stakeholder groups to gauge their assessment of SPP's storm-related communications. The team surveyed:

- Members of the Regional State Committee (RSC) and Cost Allocation Working Group (CAWG), and representatives of SPP's member and market participant companies, to gauge the overall effectiveness of SPP's emergency communications.
- SPP's officers and directors to assess the time they spent communicating with individual stakeholders during the winter storm and to identify opportunities to make more effective use of leadership resources during emergency events.

Third, SPP staff and stakeholders conducted interviews with television, radio and newspaper journalists who reported on SPP's activities during the winter storm. The team sought to learn whether SPP's public relations activities during the winter storm were effective and appropriate.

Fourth, SPP facilitated discussions with stakeholders to learn more about the impacts of SPP's communications activities. Over a series of virtual meetings, the CCR explored stakeholders' experiences and emergency response activities, sought context for SPP's event data, and identified lessons learned and best practices that could be applied in future emergencies.

Lastly, the CCR team reviewed the effectiveness of SPP's public communications tools: SPP's website, social media channels, press releases and email distribution lists. Staff reviewed and shared SPP's website analytics, including up and downtime, traffic and frequently visited pages; social media analytics regarding the reach and engagement of storm-related posts; and reports of newspaper, web, television and radio coverage of SPP's storm response.

Overall, SPP's stakeholders were satisfied with and felt appropriately informed by SPP's emergency communications efforts. SPP's surveys of stakeholders showed strong ratings of the effectiveness of SPP's communications, a majority of respondents agreed that SPP's communications increased their trust in the organization's credibility.

There were, however, opportunities to improve communication practices for future emergency events. Before the cold weather event, SPP's communication and updates to members was beneficial and helped prepare the members for the event. Once the event began, the need for frequent communication increased, as did the size and complexity of SPP's audience.

SPP and its members and other stakeholders can improve communications by working together to improve communication with broad audiences and to clearly delineate communications roles during emergency events. A coordinated communication effort can reach all critical audiences with the information they need to take appropriate action and to reduce misunderstanding. A summary of the CCR's findings is included below, and more detail is available in their full report published on SPP.org.²⁵

TIMELINE OF COMMUNICATIONS

Beginning Feb. 4, 2021, SPP issued several weather alerts, conservative operations declarations and emergency energy alerts. Figure 1, provided in the section labeled Events of Feb. 4-20 shows the times each of these alerts was declared.

Each of the following sections examines the timeline of SPP's communications with different audiences related to these operational events.

OPERATIONAL COMMUNICATION

Operational communication differs from other types of communication because it is almost exclusively between SPP operations and member company operations staff. This operator-tooperator communication happens daily under normal operations but was thrust into the public eye during the winter weather event.

SPP used R-Comm for the majority of its operational communications. Other communication channels used were email, phone calls and the Open Access Same Time Information System (OASIS) an internet-based information and scheduling system for electric power transmission services.

²⁵ "A Comprehensive Review of SPP Communications during the Feb. 2021 Winter Storm: Analysis and Recommendations"

CONCLUSIONS REGARDING OPERATIONAL COMMUNICATION

When examining operator-to-operator communication, the team looked at many data points including survey results, analysis of the existing energy emergency alert (EEA) process and comments and feedback from operational staff.

SPP worked with members' corporate communications departments to issue public appeals on Sunday, Feb. 14 to reduce load on days following. The timing allowed customers to be aware and appeared to significantly reduce load compared to forecast during the highest load periods. The North American Electric Reliability Corporation (NERC) Attachment 1 of EOP-011-1 does not recommend public appeals to reduce load until a balancing authority reaches an EEA level 2. Issuing public appeals does require some time to make the appeal and for customers to respond. It seems more reasonable to have an appeal issued in advance of the event when possible.

SPP and nonoperational stakeholders should routinely drill load-shed and other procedures to prepare for future events. SPP should encourage consistent assessment, updates and testing of member emergency plans and communication with attention to critical infrastructure.

Stakeholders felt SPP should have provided earlier operator notifications to individuals in member organizations outside of operations staff. They should create an operational event early notification process, using R-Comm, OASIS or other operational system alerts, for key stakeholders. During long events, SPP operations should provide interim updates to member company operations staff.

Before the cold weather event, SPP's communication and updates to members were beneficial and helped prepare the members for the event. Once the event started, communication between SPP and the members reduced. Increased communication during these time would help the members' operations staff understand the current situations and what is needed.

If operational system alerts are utilized for nonoperations staff and the public, SPP should develop talking points, graphics and other materials that simplify and explain these alerts for broader audiences.

SPP should designate dedicated subject matter experts for communication during events.

STAKEHOLDER COMMUNICATION

SPP used various platforms to reach stakeholders, including alerts from its emergency communication tool, xMatters, emails to exploders and distribution lists, daily webinar briefings, social media and website updates.

Beginning Feb. 14, SPP issued press releases and alerts about the winter weather event and its impact on system conditions. These notices continued throughout the week to inform

stakeholders and customers of changing conditions, concluding with an alert issued Feb. 19 noting that SPP had ended its EEA1 state and returned to conservative operations.

Daily briefings were also held with stakeholders throughout the week of the event. These daily briefings helped communication efforts tremendously. The briefings helped members communicate with their end-users and equipped them with consistent language, resources and materials to explain the event to public audiences.

Additionally, SPP officers hosted calls with members, reached out to individuals and provided open and direct lines of communication.

SPP's communication efforts were greatly helped by the years of preparation staff had done before the event to build relationships with member communication staff. This included an annual testing of its emergency communication system, developing contact lists and hosting annual communication conferences.

CONCLUSIONS REGARDING STAKEHOLDER COMMUNICATION

While there were many things that SPP did well when communicating with stakeholders, the CCR identified areas for improvement.

More preparation is needed ahead of any future events. SPP should reassess who receives emergency alerts and tools for updating contacts. They should consider defining a "calling tree" procedure that clearly assigns responsibilities for communicating with specific audiences and implement a process to regularly update contact lists.

Many stakeholders felt communication should have been earlier and more varied. SPP should identify opportunities to send members notices about more alert levels and provide more detailed event information to points of contact identified at each organization. SPP should consider more effective and frequent communications on other aspects of the event, including market and repricing activities.

There are many efforts SPP and member companies can do together to improve communication to stakeholders, including coordination of press releases and media briefings. The planning of media briefings should be done with members and local utilities with enough time for them to coordinate their own local press briefings as a follow-up. They should also work to develop educational materials that explain SPP's and members' load-shed procedures or responsibilities.

GOVERNMENT AFFAIRS AND REGULATORY COMMUNICATION

As conditions started to deteriorate, SPP staff alerted member company government affairs representatives, the SPP Regional State Committee (RSC) and Federal Energy Regulatory

Commission (FERC) staff about worsening conditions in our footprint. This was done in a variety of ways through emails, phone calls and webinars. SPP also sent emails to U.S. congressional offices as well as governor offices and state energy offices across the SPP region, apprising of changing conditions throughout the week of the event.

CONCLUSIONS REGARDING GOVERNMENT AND REGULATORY COMMUNICATIONS

SPP identified opportunities for improvement when communicating with government affairs staff and regulatory officials.

Early in the storm, SPP included government relations staff on communications to member company communication staff. This helped to ensure messaging was getting to the right individuals. In the future, SPP should examine additional opportunities for collaborative communication between SPP's government affairs and regulatory teams and consider including member government affairs and regulatory staff earlier and on more notifications.

Contact list management impacted SPP's ability to reach government affairs and regulatory representatives. Some lists were outdated due to election-related turnover. SPP may more frequently update contact, improve contact-update processes for public officers, or consider tools to allow self-updates.

More frequent joint calls and webinars with the RSC, CAWG, member government affairs and regulatory staff and elected officials would ensure more consistent communication and address some concerns from stakeholders who felt communication to these groups was insufficient. SPP should have clear emergency points of contact for RSC and other public officials, and examine opportunities for rapid notification of certain alerts from operations to commissioners.

SPP should develop educational materials and resources about SPP, RTO/TOPs and energy emergencies for government affairs and regulatory staff, state commissioners, congressional offices and governors' offices. Staff should look for opportunities to remind officials of the benefits of RTO services in event communications.

PUBLIC COMMUNICATION

During the winter weather event, SPP distributed nine press releases and provided 10 informational updates regarding grid conditions. These were sent to various groups including stakeholders, news release exploder subscribers, media outlets with whom SPP had developed relationships, member company communication staff and posted to <u>www.spp.org</u>. When possible, member company communication staff were given previews of releases to create consistent messaging.

SPP communication staff received an influx of media inquiries at the onset of the event. In addition to our regular media contacts, we received inquiries from a large number of small, local news outlets across the footprint. The most inquiries came from Oklahoma, but all SPP states were represented. We also received inquiries from media outside the footprint.

It quickly became apparent the request load was too large to respond to all inquiries individually. At that point, SPP decided to host daily press briefings. SPP held three daily "State of the Grid" briefings for news media and stakeholders with 924 attendees across three days. These livestreams were broadcast by some affiliate networks, and recordings of each briefing were posted on social media.

SPP saw increased traffic on its website. After the first EEA3 was declared Feb. 15, SPP experienced rapid increases in website traffic, slowing or interrupting site access for some users. These spikes in traffic often followed social media posts, especially about EEAs or impending outages. Due to the increased traffic, SPP created a grid conditions page where current alerts, definitions of alert levels and a timeline with each new event were posted.

Throughout the storm, SPP posted updates to Twitter, Facebook, LinkedIn and Instagram. The first post to social media about the storm was the Feb. 14 press release. Between Feb. 14 and Feb. 20, 42 Twitter tweets, 24 Facebook posts, 23 LinkedIn posts and 18 Instagram posts were made.

On Twitter, SPP gained 5,479 followers and had 3.5 million engagements with posts. On Facebook, SPP gained over 12,000 page likes and had over 160,000 engagements.

Facebook engagement escalated quickly, peaking Feb. 15 and began to decline Feb. 16. Twitter impressions peaked quickly and declined more slowly. LinkedIn and Instagram had far fewer engagements than Facebook or Twitter.

SPP communications posted five videos during the winter weather event, including the three recordings of the "State of the Grid" news briefings and two "explainer" videos. The explainer videos were titled "Who is Southwest Power Pool?" and "Why was power interrupted during this storm?" and featured SPP officers. These video postings resulted in 8,800 views, totaling over 1,000 hours, and 139 new YouTube subscribers.

CONCLUSIONS REGARDING PUBLIC COMMUNICATIONS

SPP gained invaluable insight from managing social media during the winter weather event that will help navigate social media platforms in the future, both during normal operating circumstances and emergencies.

During a multiday event, day one is the most critical time to engage social users. Spikes in engagement are short-lived, and SPP should use these temporary increases in engagement to their advantage to reach as many people as possible. SPP should focus on using the most effective platforms, and SPP received the most engagement on Twitter and Facebook. In the

future, SPP should utilize Twitter and Facebook for real-time notifications since they provide the most engagement. Graphics that explain the status of the grid and what to do will get high engagement. To combat negative sentiment scores, SPP can change messaging to better empathize with end-user challenges and combat misinformation by collaborating with news outlets and members.

Because there was limited engagement on LinkedIn and Instagram, it may not be worth the time to monitor and create real-time content for these platforms during emergencies. These platforms may be better utilized for post-event information or pre-event educational materials. Since Facebook proved to be the greatest driver of traffic to videos, SPP should prioritize video sharing on that platform primarily.

SPP received positive feedback on both the daily briefing and explainer videos. While the explainer videos received more views than videos posted under typical circumstances, the recordings of the daily "State of the Grid" briefings were the most watched. Audiences wanted to know who SPP is, but they wanted to know what was happening more. In light of this information, SPP should consider promoting daily briefing information on social media platforms before they begin. SPP can better utilize video in emergencies by preparing videos in advance for a public audience that are tailored to emergency events.

SPP staff interviewed four reporters from a local newspaper, local public radio, industry publication and a local TV station anchor to gather feedback on its communication with media. This audience represented a variety of media outlets and covered the majority of the SPP footprint. Each of the reporters indicated they got their news from a mix of sources including SPP's social media, emails from SPP, its website and communication with member companies and would likely continue to use a variety of sources in the future. All reporters said they would benefit from educational and other related materials posted on the SPP website before the event or sent in conjunction with press releases.

In the wake of the storm, there may be demand for direct education from SPP to news media, and SPP should consider an annual media day in collaboration with members to educate the public on who SPP is, who are their members are, the benefits they provide and how they work together to protect the grid.

SPP received such a flood of media requests at the onset of the winter weather event that the "State of the Grid" press briefings became critical for responding to media and providing public updates. While feedback from media told SPP these briefings were helpful, SPP should consider a mix of morning and afternoon briefings to better meet the needs of the different types of reporters.

SPP's media briefings were often livestreamed by local news outlets. Knowing this, SPP should work to create messages tailored for the public, and ensure speakers receive proper media training. To reach a broader audience at briefings, SPP can improve promotion of briefings and its news distribution sign-up process.

The electric industry is complex, and information regarding the status of the grid can be difficult to communicate. This event highlighted the need to improve public emergency communication. Press releases should use clear, simple terms and be free of industry jargon. All communication should provide up-to-date information, local utilities impacted by the event, and simple actions to take.

SPP's website is a valuable source of information, but winter weather event was a unique test of its capabilities. It experienced rapid increases in website traffic, hindering the distribution of information. From this, SPP learned how large traffic spikes can be during emergency events and what should be done to mitigate against the risk of negative impacts to the site due to increased traffic. SPP should increase server capacity ahead of weather events and more clearly label banners on the site. Throttling and file reduction can help to reduce disruption further.

KEY FINDINGS RELATED TO COMMUNICATIONS

Overall, SPP's stakeholders were satisfied with and felt appropriately informed by SPP's emergency communications efforts. In a survey of 155 representatives of SPP's member and market participant organizations, 80% rated the overall effectiveness of SPP's communication during the winter storm either "effective" or "highly effective." In a survey of SPP's RSC and CAWG, 85% of respondents rated SPP "effective" or "highly effective." More than 70% of stakeholder respondents and 55% of RSC and CAWG respondents agreed or strongly agreed that SPP's communications increased their trust in the organization's credibility.

There were exceptions to stakeholders' satisfaction with SPP's emergency

communications. Some individuals did not receive information in as timely a manner as they would have liked. In many cases, this occurred because SPP sent communications to particular points of contact at its stakeholder organizations and that information was not further disseminated within those organizations.

Some stakeholders were unsure what to do with the information they received during the event. While SPP and its member operators had already developed and practiced response procedures, some other stakeholders were unsure of their roles during the event. This event marked the first time some audiences in the SPP region had heard of or from SPP.

The electric utility industry is complex, and SPP's role is usually "behind-the-scenes." General audiences (including the public, media and elected officials) lack an understanding of the variables that affect the reliable delivery of electricity on a regional scale. SPP tends to communicate using technical language that may be useful for industry professionals but contains too much jargon for general audiences.

The winter weather event exposed a need for better coordination between SPP, members and distributors to communicate about load shed. As the event worsened and threat of outages became real, audiences who were previously unaware of SPP's role became interested in the RTO's load-shed procedures. They wanted to know what factored into SPP's decisions regarding Energy Emergency Alerts, calls for conservation and load curtailment. A spike in interest and a need to communicate complex concepts to new audiences proved a challenge.

Post-event analysis confirmed that SPP's transmission-operating and load-serving member utilities all received and responded to load-shed communications in a timely manner. Utilities quickly brought the system into balance and SPP restored load quickly and effectively.

Long after the outages, SPP and its members continued to field questions from distribution companies, regulators, reporters and the public about SPP's authority to curtail load, SPP's and its members' roles in choosing what load to curtail and why curtailing load was necessary.

COMMUNICATIONS RECOMMENDATIONS

#	TIER	CATEGORY	RECOMMENDATION
COMM 1	2	Action	Update SPP's Emergency Communications Plan annually and share as appropriate with stakeholders. The plan will include:
			 Processes that ensure stakeholders have a dependable way to receive timely, accurate and relevant information regarding emergencies.
			 Plans to drill emergency communications procedures with all relevant stakeholders.
			 Procedures for ensuring SPP's contact lists include appropriate members, regulators, customers, and government entities and stay up-to-date.
COMM 2	2	Assessment	Evaluate and propose needed enhancements to communications tools and channels, including but not limited to enhancements to SPP's websites, development of a mobile app, automation of communications processes, etc.
COMM 3	3	Action	Form a stakeholder group whose scope would include discussion of matters related to emergency communications.
COMM 4	3	Action	To increase public awareness of and satisfaction with SPP, develop materials intended to educate general audiences on foundational electric utility industry concepts and SPP's role in ensuring electric reliability.

Table 20: Summary of recommendations to the board related to communications

CONCLUSION

The February 2021 winter weather event was historic in nearly every respect, from the widespread and severe nature of the storm itself to the response it required from SPP and its stakeholders to preserve the reliability of the regional grid. SPP credits its success in responding to the winter storm to its many partners, including its member utilities, neighboring systems and millions of people who voluntarily made sacrifices to conserve energy in the interest of the greater good. Likewise, SPP owes its stakeholders thanks for their thoughtful and deliberate contributions to this report.

In a statement to SPP's staff on Feb. 18, in the immediate aftermath of the storm, SPP's president and CEO wrote the following regarding the organization's obligation to learn from the experience:

"We will do our best and we will come out on the other side wiser and more prepared for the future. Will we learn from the events of this week? Definitely. Will we identify improvements? Most certainly. Will our best be even better next time? Absolutely."

Many of the factors that contributed to the severity of the February storm's impacts were externalities that SPP could not control: low temperatures, the duration of the storm and fuel prices set by gas providers, for instance. Similarly, SPP and its stakeholders will almost inevitably face other crises that arise from circumstances they cannot prevent, whether they result from natural disasters, mechanical failures or acts of terrorism. This comprehensive review, though, demonstrates the SPP organization's commitment to doing everything in its power to safeguard the reliability and affordability of electricity delivery in its region.

As this report's name suggests, SPP's analysis of its response to the February storm was comprehensive. The results are indicative of dozens of meetings in which hundreds of stakeholders spent thousands of hours considering how to achieve SPP's mission — responsibly and economically keeping the lights on today and in the future — even when facing the toughest challenges imaginable. This report does not mark the end of SPP's learning process, though. From here, with direction from SPP's independent board, SPP will set about the ongoing process of continuing to engage stakeholders in making the recommended improvements. Where assessments need to be made, plans carried out or policies written or amended, SPP staff will partner closely with stakeholders, because SPP's success, in the past, present and future, depends largely on the strength of its stakeholder engagement.

APPENDICES

APPENDIX A: SPP'S ROLES IN ASSURING ELECTRIC RELIABILITY

SPP serves in a number of capacities related to the coordination of the regional power grid. Those most relevant to the February 2021 winter weather event are its roles as a regional transmission organization (RTO), reliability coordinator, balancing authority and market administrator.

SPP AS AN RTO

As an RTO, SPP is granted specific responsibilities by the Federal Energy Regulatory Commission (FERC). Rates, terms and conditions by which SPP oversees the regional power grid and coordinates with its member utilities are defined in a FERC-approved tariff. 106 member utilities in 14 states are members of the SPP RTO, meaning they have placed their power plants and extra high-voltage transmission facilities under SPP's functional control. RTO membership is voluntary, though the member roster has steadily grown since SPP became an RTO in 2004 because of the value the organization provides: enhanced reliability and cost savings as compared to the status quo of utilities operating on their own.

SPP AS A RELIABILITY COORDINATOR

As a reliability coordinator (RC), SPP functions like an air traffic controller for electricity. Air traffic controllers don't own skies, planes or airports they coordinate. Similarly, SPP doesn't own power plants, transmission lines or electricity, but it directs these and other components of the bulk power system to ensure electricity is delivered safely and affordably from where it's generated to where it's used in real time. RC activities are governed by the North American Electric Reliability Corporation (NERC), who enforces standards related to the reliable operation of the country's bulk electric system. (For more information on the standards most relevant to the winter event, see the Applicable Standards and Regulations section.)

SPP staffs a 24/7 control room and backup facility from which it maintains constant communication with member utilities. RC staff constantly plan for contingencies and operate from an N-minus-one posture, meaning they work to keep the grid ready to respond to the next worst contingency such as the loss of our largest generating unit. SPP keeps operating reserves online equivalent to one-and-a-half times its region's largest generating unit. This means it keeps enough generation online to meet real-time demand and enough "spinning" and ready to flow onto the grid immediately if committed generation becomes unavailable.

SPP AS A BALANCING AUTHORITY

The nation's power grid comprises three interconnections: Eastern, Western and ERCOT (Texas). Each is a single massive, highly interconnected network of generators, transmission lines and substations that feed power to local distribution networks that serve homes and businesses. Disturbances anywhere on one of these networks are felt across the entire interconnection. The SPP RTO is part of the Eastern Interconnection.

As a balancing authority (BA), SPP keeps real-time production and consumption of electricity in balance. It does this for its entire 14-state balancing authority area. Other entities serve as the BAs in other regions, big and small, across the country. Production and consumption of electricity must be kept nearly perfectly in balance to prevent equipment failures and the potential for large-scale, cascading outages. In the absence of utility-scale energy storage devices like batteries, electricity is produced, transported, delivered and consumed nearly simultaneously. Damage to the grid can occur if either more or less energy is produced than is needed at that time. SPP forecasts demand (also called load) in five-minute increments, and sends signals to 800+ generators in its BA area to ensure they're collectively producing just enough power to meet demand without overloading lines or burning out equipment.

SPP AS A MARKET ADMINISTRATOR

SPP facilitates a wholesale electricity market that automates selection of the cheapest available energy to serve load minute-by-minute. SPP's market is fuel-agnostic, meaning it doesn't favor any particular fuel type over another but treats coal the same as wind, natural gas the same as nuclear power, etc. The market only takes into account the price at which generators offer energy into the market, and it picks the least-cost power available to meet demand, taking into account operating characteristics such as lead times (the amount of time it takes a generator to spin up from inactivity), minimum run-times, etc.

SPP's is a day-ahead market, meaning it commits generation a day in advance. As the region nears real-time, intraday market processes make additional commitments to ensure the right amount of generation is online as weather patterns, electricity use and other factors vary from forecasts.

Like its tariff, SPP's market design is approved by FERC, and its administration is overseen by an independent market monitor that watches to ensure the market operates fairly and without undue influence by any single participant or group of like-minded participants. SPP is a not-for-profit organization, registered as a 501(c)(6) in the state of Arkansas. As a market administrator, it facilitates the sale and purchase of power through its market, and SPP administers the process by which those transactions are invoiced and settled, but it does not profit off these activities. SPP is completely funded by an administrative fee charged to our members and market participants based on the use of our services.

In summary, SPP is authorized and regulated by FERC to carry out certain responsibilities related to the reliable operation of the regional power grid. It is required to comply with enforceable NERC standards, and its staff works around the clock every day to ensure energy production and consumption are held in balance while planning against contingencies that could threaten reliability. SPP's market helps do this by committing the least-cost generation that's available to serve load.

APPENDIX B: PREPARATION AND TRAINING

SPP holds its operators to exceptionally high training standards, ensuring every operator exceeds NERC's minimum training requirements and is equipped to respond to a wide array of operational issues. This includes specific training that addresses cold-weather events. SPP's operators work on six-week shifts, which include one week every rotational schedule dedicated to training.

NERC requires system operators to undergo 200 hours of training every three years to maintain their RC certification. SPP holds its operators to standards above those requirements, ensuring every one receives 85-100 hours of training every year. SPP also requires every operator to be certified both as an RC and on the specific functions they perform.

SPP requires its operators to receive training consistent with NERC Standard PER-005. Additionally, it requires operators to complete emergency operations training annually consistent with standards EOP-006 (System Restoration), EOP -011 (Emergency Operations), IRO-008 (Reliability Coordinator Operational Analyses and Real-time Assessments), IRO-009 (Reliability Coordinator Actions to Operate within IROLs) and PRC-001 (System Protection Coordination).

Operators typically earn 65-80 continuing education hours (CEH) annually from events developed and delivered by SPP's customer training staff. These training events — also attended by SPP members' operators — include Regional Emergency Operations (REOPS) classes, Power System Restoration drills, System Operations Conferences, and classes that focus on specific topics like conservative operations, event reporting, energy emergency alerts and unit commitment fundamentals. Many of these sessions include training specifically intended to prepare operators to respond to cold-weather events, and plans are already underway to update training content that incorporates circumstances and lessons learned from the February 2021 winter weather event.

Operators also receive training delivered by SPP's operations analysis and performance support (OAPS) team. This training, which does not count toward NERC CEH requirements, is based on real-world situations that might occur in SPP's control room and addresses topics like communications, the potential loss of a control center, remedial action schemes, capacity emergencies, severe loading transmission emergencies, load shed and energy emergency alerts. OAPS training typically provides every operator 30-35 hours of role-specific training each year.

SPP also performs R-Comm training to review how the SPP BA uses R-Comm to issue load-shed instructions and how entities are expected to respond to the communication.

LOAD-SHED TRAINING

SPP's operations staff performs load-shed tests every 11th Wednesday. SPP does not test individual TOP plans, but some TOPs inform SPP when they test their demand-side load-shed plans.

SPP operations engineering staff review documents that members submit related to NERC EOP standards, including load-shed plans. SPP reviews TOP or BA-submitted plans within 30 days of receipt to:

- Confirm that notification to the RC is included when experiencing an operating emergency.
- Mitigate operating emergencies regarding any reliability risks identified between operating plans.
- Confirm compatibility and interdependency with other BA and TOP operating plans.
- Confirm coordination to avoid risk to wide-area reliability.
- Review and confirm any communication information listed for SPP.
- Review each document for consistency with SPP criteria and procedures when interactions with SPP are required.
- Review each topic discussed for criteria and compare against SPP's operating criteria.

APPENDIX C: APPLICABLE STANDARDS

Below are the NERC standards most relevant to SPP's and its members' obligations during the winter weather event.

- Emergency Preparedness and Operations (EOP): EOP-011-1 Emergency Operations.
- Transmission Operations (TOP):
 - TOP-001-4 Transmission Operations.²⁶
 - TOP-002-4 Operations Planning.
- Resource and Demand Balancing (BAL): BAL-001-2 Real Power Balancing Control Performance.
- Interconnection Reliability Operations and Coordination (IRO): IRO-001-4 Reliability Coordination Responsibilities.

²⁶ TOP-001-4 was in effect during the event but was retired and replaced with TOP-001-5 on April 1, 2021.

APPENDIX D: PRIOR RELIABILITY EVENTS

Before the February 2021 winter storm event, the SPP and neighboring regions experienced extreme winter weather conditions in 2011 and 2018 that resulted in two joint Federal Energy Regulatory Commission and North American Electric Reliability Corporation (FERC/NERC) reports. ^{27,28} The 2011 event report made 26 recommendations for the electric industry and six for the gas industry, including improved coordination between the electric and gas industries. Recommendations for the electric industry focused on five areas: planning and reserves, coordination with generator owners and operators, winterization, communication and load shedding. The 2018 event report contained 13 recommendations related to generator cold weather reliability, situational awareness, reliability coordinator communications, seasonal studies, system operating limits, reserves and load forecasting.

As part of SPP's comprehensive review following the February 2021 event, an assessment of the previous event recommendations was conducted. SPP's current operational and planning processes and tools incorporate a majority of the applicable recommendations from both events.

FEB. 1-5, 2011, SOUTHWEST COLD WEATHER EVENT

This event involved extremely low temperatures, wind, snow and ice. Electric entities located within three NERC regions, the Texas Reliability Entity, Inc. (TRE), the Western Electricity Coordinating Council (WECC), and SPP were affected by the extreme weather, as were gas entities in Texas, New Mexico and Arizona. While three balancing authorities (BA) in the SPP footprint issued varying levels of energy emergency alerts (EEAs), no load shedding occurred, and SPP was not directly mentioned in any of the recommendations.

SPP was not a BA at the time of the 2011 event, but due to SPP's current NERC registrations as a BA, planning coordinator (PC), transmission planner (TP), reliability coordinator (RC), reserve sharing group (RSG) and transmission service provider (TSP), a number of the recommendations were considered for potential improvements to SPP's operational and planning processes. Some recommendations are specific to the Electric Reliability Council of Texas (ERCOT) and WECC, but due to SPP's current NERC registrations, these were included as part of the comprehensive assessment.

²⁷<u>https://www.nerc.com/pa/rrm/ea/February%202011%20Southwest%20Cold%20Weather%20Event/SW_Cold_W</u> eather Event Final.pdf

²⁸ <u>https://www.nerc.com/pa/rrm/ea/Documents/South_Central_Cold_Weather_Event_FERC-NERC-Report_20190718.pdf</u>

PLANNING AND RESERVES

The 2011 event report recommended that all entities responsible for the reliability of the bulk power system in the Southwest prepare for the winter season with the same sense of urgency and priority as they prepare for the summer peak season. Recommendations included augmenting studies with scenarios like the 2011 winter conditions and changing operating practices to allow increased lead time for generator preparations, canceling previously scheduled outages and increasing reserves.

SPP conducts seasonal planning assessments as part of the integrated resource planning process. These assessments consider scenarios across a broad range of weather conditions, including seasonal generator capabilities. Extreme scenarios are included in NERC Transmission Planning Standards (TPL), Under-Frequency Load Shedding (UFLS) and annual transfer capability studies. SPP's planning criteria specifies generator testing requirements and generator owners and operators convey current information on seasonal capabilities including fuel switching, fuel supply and black-start capability.

SPP's staff works constantly to prepare for a range of expected and unexpected operational conditions by evaluating various scenarios based on short and midterm weather forecasts. These uncertainly levels are incorporated into the load and wind forecast outlook in the multiday resource availability assessments. Recommendations are provided to generator operators (GOPs) if early commitments are needed and SPP relies on the generators to make appropriate preparations, which can include pre-warming. SPP's personnel, processes, and systems have the ability to manage the clearing and delivery of operating reserves through reserve zones.

COORDINATION WITH GENERATOR OWNERS AND OPERATORS

Several recommendations involve coordination between transmission operators (TOPs), BAs and GOPs to develop mechanisms to verify generator capabilities such as fuel-switching, black-start capability and temperature performance. SPP's planning criteria includes testing requirements for generating units that incorporates seasonal parameters.

SPP also holds an annual winter preparedness workshop and transmission operators and generator operators typically give presentations on their upcoming winter preparedness. Attendees include members of SPP's ORWG. The 2020-2021 winter preparedness workshop was Sept. 29, 2020.

COMMUNICATIONS

This event highlighted the need for better communication about emergency situations between BAs, RCs and other market participants. SPP utilizes a number of communications including cold weather alerts, resource alerts and conservative operation notices. SPP's Reliability Communication Tool (R-COMM) is used to facilitate operator to operator communication between SPP and TOPs, BAs and RCs. The tool is also used by TOPs, BAs and RCs to communicate with SPP and each other.

ELECTRIC/GAS COORDINATION

This event highlighted many areas for improvement between the electric and gas industries. Recommendations included working with state regulators to adopt standards to winterize critical gas systems, allow critical gas systems to be exempt from load-shedding plans, and prioritize demands on gas supply. Electric/gas coordination requires engagement by numerous stakeholders at the federal and state level and across multiple agencies. After the 2011 event, SPP has been involved in efforts at the North American Energy Standards Board (NAESB) and NERC to improve coordination between the electric and gas industries.

• North American Energy Standards Board

In both 2014 and 2016, NAESB undertook gas-electric harmonization (GEH) in response to a FERC directive. During that time, SPP worked with gas operators within our footprint to improve coordination and to make changes to the market bidding timeline.

• North American Electric Reliability Corporation

SPP has been involved in the NERC Electric Gas Working Group who has been updating a guideline that includes recommendations to improve electric gas coordination. The guideline focuses on the areas of preparation, coordination, communication and intelligence that may be applied to improve gas and electric coordinated operations and minimize interdependent risks. The guidance is not a "one size fits all" set of measures but rather a list of principles and strategies that can be applied according to the circumstances encountered in a particular system, balancing authority, generator fleet or even an individual generator operator.

SOUTH CENTRAL COLD WEATHER EVENT JAN. 17, 2018

Below-average temperatures resulted in 183 individual generating units within the reliability coordinator footprints of SPP, Midcontinent Independent System Operator (MISO), Tennessee Valley Authority (TVA) and Southeastern Reliability Coordinator (SeRC) experiencing either an outage, a derate or a failure to start between Jan. 15-19, 2018. All of the recommendations from this event were reviewed, although a number of the recommendations were specific to MISO.

NERC RELIABILITY STANDARDS

The 2018 report recommended a three-pronged approach to ensure generator owners/generator operators, RCs and balancing authorities prepare for cold weather conditions, including the development of new or enhanced reliability standards. Recognizing the importance of the 2018 recommendations to improve operations, communication and coordination during extreme winter weather conditions, SPP sponsored the Standard Authorization Request (SAR) that led to NERC's winter weather reliability standard project. (Project 2019-06 Cold Weather.) SPP led the industry's effort to finalize the SAR that was approved by NERC's Standard Committee. SPP chaired the Standard Drafting Team (SDT), and through NERC's collaborative process with interested stakeholders, the project recently received strong industry support. The project focuses on the first prong of the recommended approach and includes three revised reliability standards related to emergency preparedness (EOP-011-2), RC data specification and collection (IRO-010-4) and operational reliability data (TOP-003-5).

The NERC board of trustees adopted the project during a special session June 11, 2021, and authorized staff to file it with FERC.

SITUATIONAL AWARENESS

In the 2018 event report, FERC/NERC acknowledged that the relevant RCs (MISO, SPP, TVA and SeRC) had situational awareness throughout the event and communicated as necessary to preserve system reliability. However, four of the recommendations focused on situational awareness since the event involved large power transfers across four RCs. Performing additional studies and scenarios based on event conditions and conveying the results of the analysis to adjacent RC areas was recommended. Voltage stability studies were recommended, and SPP's voltage stability analysis tool became operational in mid-2018. SPP has implemented a process to identify additional study types for different constraint types that includes communication steps with adjacent RCs and impacted TOPs.

SPP and other RCs conduct capacity and energy drills on a periodic basis and system transfer scenarios are included in the training. The Jan. 17, 2018, State Estimator case was used to formulate customer training scenarios for six sessions in 2020. SPP will also conduct a pilot for the capacity and energy exercise for FERC to attend on Sept. 8, 2021, and the joint exercises with MISO on Sept. 23, 2021, and Oct. 7, 2021.

RC TO RC COMMUNICATIONS

To improve RC-to-RC communications, the 2018 report also made specific language change recommendations to the Regional Transfer Operating Procedures (RTOP). The recommendations were meant to provide more specificity to certain sections and improve communications related to Regional Directional Transfers and analysis of flow impacts. SPP is part of the Regional Transfer Operating Committee (RTOC) who owns the RTOP. Following the January 2018 event, the RTOC adopted modifications meeting the intent of the 2018 report recommendation, although some work remains.

SEASONAL STUDIES

The 2018 report recommended that RCs and PAs study more extreme conditions that include removing generators in their entirety, extreme condition load forecasting and benchmarking of actual events. The report also recommended that MISO and SPP perform seasonal transfer studies. SPP and MISO had calls in 2019 and 2020 to discuss worse case scenarios to be

included in seasonal studies. SPP and MISO coordinated and developed a few common scenarios for winter 2021 for multiple contingencies and extreme conditions (similar to Jan. 17, 2018) to identify constraints on seams that may be difficult to mitigate with normal congestion management processes. Operating guides were developed and reviewed with neighboring RCs and impacted TOPs. These scenarios will be provided to the training department for them to develop RC and TOP training including load shedding.

SYSTEM OPERATING LIMITS

This recommendation applied to the establishment of facility ratings by TOs and TOPs and the provision of those ratings to the RC for use in applications such as the Energy Management System (EMS) and Real-Time Contingency Analysis tools. SPP has a Rating Submission Tool used by TOPs to submit facility ratings. SPP staff reviewed this recommendation with RTO stakeholders in the Transmission Working Group (TWG) and ORWG to stress the importance of this recommendation.

RESERVES

The reserve recommendations focused on the deliverability of reserves, and MISO's communication with other RCs when it needs to rely on any amount of nonfirm, as available portion of the Regional Directional Transfer (RDT) to meet its reserves. All BAs have deliverability assurance processes in place. SPP has reserve zones modeled in the SPP Market System and can use those as needed. SPP staff reviews market solutions daily and this includes looking for stranded reserves. MISO and SPP's RCs communicate often during abnormal operating conditions and when MISO is depending on RDT to meet reserves.

LOAD FORECASTING

The load-forecasting recommendations were specific to MISO; however, their forecasting team reached out to SPP and staff reviewed load forecasting best practices. MISO is working on a forecasting survey with other ISOs/RTOs and will share the results with SPP upon completion.

SUMMARY

SPP is committed to identifying and improving our own processes and quickly initiated a comprehensive assessment of the February 2021 event, including a review of FERC and NERC recommendations from past winter events. We have determined SPP's current processes and tools encompass the majority of recommendations from the 2011 and 2018 events.

FERC and NERC began a review of the 2021 event on Feb. 16, 2021, and the results of the inquiry are not expected until this fall. SPP will review the recommendations from the inquiry and if not previously self-identified, will evaluate for inclusion in our implementation plan(s).

It is unknown at this time whether NERC or NAESB will undertake projects to improve electricgas coordination or develop new or revised standards as a result of the 2021 event, but SPP will engage in projects as appropriate to improve the reliability of the bulk power system during extreme events.

APPENDIX E: COMMUNICATIONS SURVEY OF RSC AND CAWG MEMBERS

EXECUTIVE SUMMARY

The SPP communications department launched the RSC -Winter Storm Event Survey March 30, 2021, and closed the survey April 9, 2021. Staff distributed survey invitations to the 10 members of the Regional State Committee (RSC), the 11 members of the Cost Allocation Working Group (CAWG), and extended an invitation to complete the survey to the Texas Office of Public Utility Counsel (OPUC).

Ten RSC commissioners, nine members of the CAWG, and one member of the Texas OPUC completed the survey. The distribution of respondents by state is shown in Table 1.

On a scale of zero to four, with zero being "Highly Ineffective" and four being "Highly Effective," survey respondents gave an average rating of 2.95 when rating SPP's overall effectiveness during the winter storm event.

Table 1: Respondents by State

State	Respondents
Arkansas	2
lowa	2
Kansas	2
Louisiana	2
Missouri	1
Nebraska	2
New Mexico	2
North Dakota	2
Oklahoma	2
South Dakota	2
Texas	1

Q1. How would you rate the overall effectiveness of SPP's communication during the winter storm event?					
Respondent Type	Average Rating	Equivalent Score			
Commissioners (10)	3.00	Effective			
CAWG representatives (9)	2.88	Effective			
Other (Texas OPUC, 1)	3.00	Effective			
All Respondents	2.95	Effective			

Table 2: Overall Effectiveness

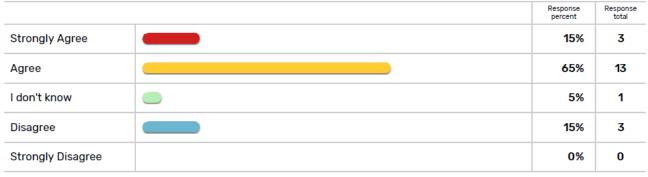
For individual categories of communication performance, the lowest ratings were given to the performance of SPP's members, and to assessments of how SPP and its members shared responsibility of communication with government and regulatory officials.

Some of the themes staff identified in open-ended responses were: a desire to improve advance notification, a need for more consistent communication from SPP and members, a need for clear sources of information and points of contact, a desire to improve the frequency of communication during an event, a need for more collaboration to reach overlapping audiences, and an opportunity to educate regulators, members and the public about these types of emergency events and how to respond.

SURVEY RESULTS BY QUESTION

The survey asked respondents to their agreement with the following statements below.

Q4: SPP's communication during the winter storm event was timely.



Statistics based on 20 respondents;

Q5: SPP communicated with appropriate frequency during the winter storm event.

Strongly Agree	10%	2
		-
Agree	60%	12
I don't know	15%	3
Disagree	15%	3
Strongly Disagree	0%	0

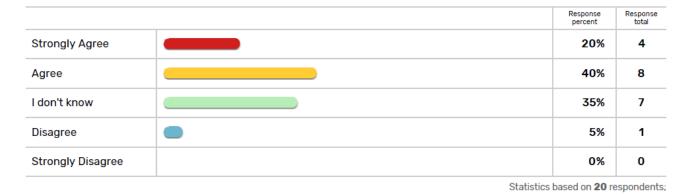
Statistics based on 20 respondents;

Q6: Communication from SPP during the winter storm event was clear and understandable.

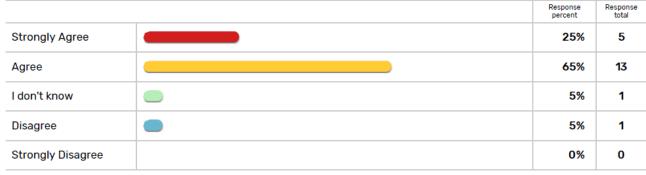
	Response percent	Response total
Strongly Agree	15%	3
Agree	70%	14
l don't know	5%	1
Disagree	10%	2
Strongly Disagree	0%	0

Statistics based on 20 respondents;

Q7: SPP effectively used a variety of communication methods (email, press releases, webinars, phone calls, website updates and social media) during the event.

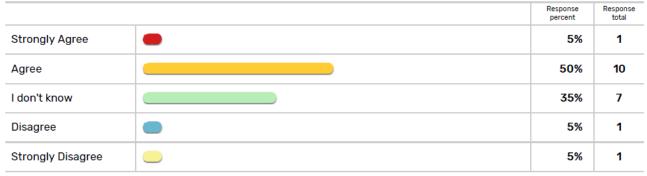


Q8: SPP's leadership demonstrated necessary knowledge and expertise during the event, and were consistent in the delivery of their message.



Statistics based on 20 respondents;

Q9: SPP's communications clearly explained the actions stakeholders should take during the winter storm event.



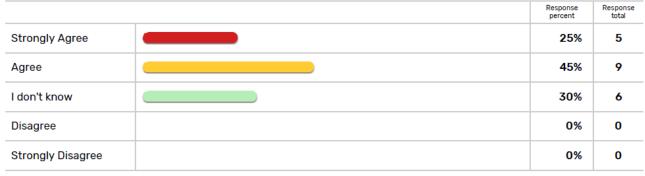
Statistics based on 20 respondents;

Q10: SPP's communications during the event increased my trust in the credibility of SPP.

	Response percent	Response total
Strongly Agree	10%	2
Agree	45%	9
l don't know	35%	7
Disagree	5%	1
Strongly Disagree	5%	1

Statistics based on 20 respondents;

Q11: SPP staff were available and willing to answer my questions during the event.



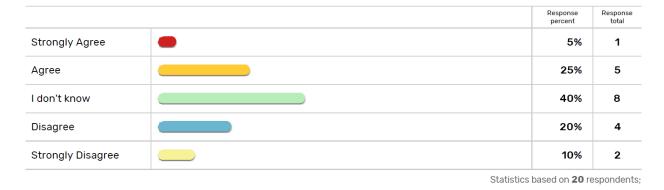
Statistics based on 20 respondents;

Q12: SPP's member organizations effectively communicated actions they were taking during the winter storm event.




Statistics based on 20 respondents;

Q13: SPP and its member organizations effectively shared responsibility for communicating with regulators during the event.



Q14: SPP and its member organizations effectively shared responsibility for communicating with other elected officials during the event.



Statistics based on **20** respondents;

APPENDIX F: COMMUNICATIONS SURVEY OF STAKEHOLDERS

SURVEY RESULTS BY QUESTION

Q1. Which of the following applies to you? (check all that apply)				
Respondent Type	#	%		
Communications staff at an SPP member organization	31	20%		
Government affairs staff at an SPP member organization	22	14%		
Regulatory staff at an SPP member organization	17	11%		
Operational staff at an SPP member organization		29%		
Market staff at an organization participating in SPP's Integrated Marketplace	15	10%		
Roster member of an SPP working group or committee	58	37%		
Members Committee member of SPP		16%		
SPP board member	7	5%		
SPP staff	0	0%		

Communications staff at an organization that is not a member of SPP		1%
Other role at an organization that is not a member of SPP		3%
Other role at an SPP member organization		10%
Other		5%
All Respondents (155 respondents)	250	100%

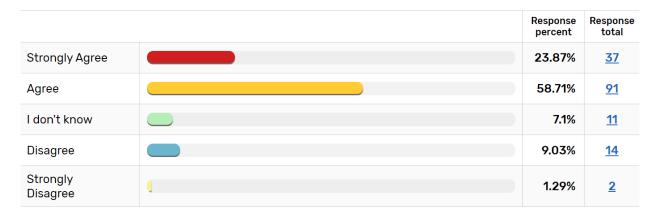
Q1. In what state(s) does your organization operate?		
State	#	%
Oklahoma / OK	53	14%
Kansas / KS	46	12%
Nebraska / NE	40	10%
Texas / TX	33	9%
Arkansas / AR (and one response of "AK" probably intended to be "AR")	27	7%
Missouri / MO	27	7%
South Dakota / SD	25	7%
New Mexico / NM	22	6%
Iowa / IA	21	5%
Louisiana / LA	17	4%
Minnesota / MN	17	4%
North Dakota / ND	17	4%
Montana / MT	12	3%
Wyoming / WY	13	3%
Colorado / CO	9	2%
Arizona / AZ	1	0%
California / CA	1	0%
Nevada / NV	1	0%
Utah / UT	1	0%
All Respondents (152 respondents)	383	100%

Q3: How would you rate the overall effectiveness of SPP's communication during the winter storm event? (154 responses)

		Response percent	Response total
Highly Effective		13.64%	<u>21</u>
Effective		66.23%	<u>102</u>
Neutral		16.23%	<u>25</u>
Ineffective		2.6%	<u>4</u>
Highly Ineffective	•	1.3%	<u>2</u>

The survey asked respondents to their agreement with the following statements.

Q4: SPP's communication during the winter storm event was timely. (155)



Q5: SPP communicated with appropriate frequency during the winter storm event. (155)

	Response percent	Response total
Strongly Agree	26.45%	<u>41</u>
Agree	54.84%	<u>85</u>
l don't know	9.03%	<u>14</u>
Disagree	8.39%	<u>13</u>
Strongly Disagree	1.29%	<u>2</u>

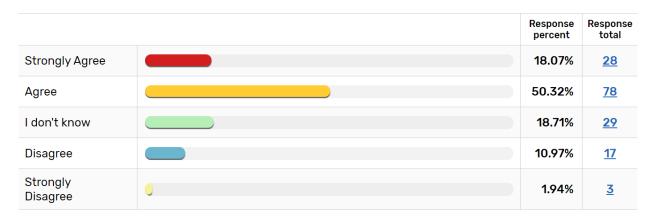
	Response percent	Response total
Strongly Agree	24.52%	<u>38</u>
Agree	56.77%	<u>88</u>
l don't know	10.32%	<u>16</u>
Disagree	7.74%	<u>12</u>
Strongly Disagree	0.65%	1

Q6: Communication from SPP during the winter storm event was clear and understandable. (155)

Q7: SPP effectively used a variety of communication methods (email, press releases, webinars, phone calls, website updates and social media) during the event. (155)

	Response percent	Response total
Strongly Agree	21.94%	<u>34</u>
Agree	54.84%	<u>85</u>
l don't know	17.42%	<u>27</u>
Disagree	5.16%	<u>8</u>
Strongly Disagree	0.65%	1

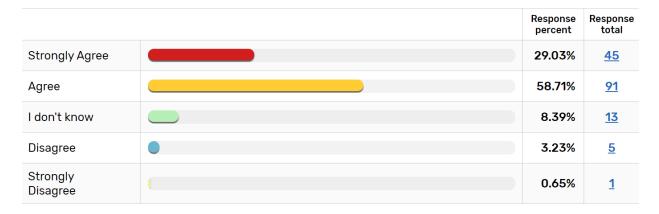
Q8: SPP's communications clearly explained the actions stakeholders should take during the winter storm event. (155)



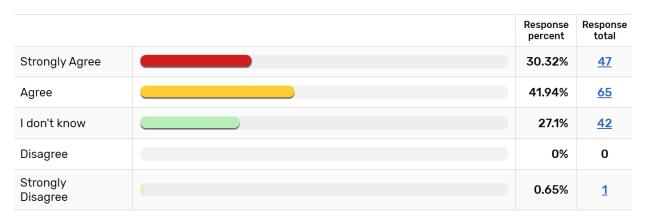
Q9: SPP communications during the event increase	d my trust in the credibility of SPP. (155)
--	---

		Response percent	Response total
Strongly Agree		20%	<u>31</u>
Agree		50.32%	<u>78</u>
l don't know		24.52%	<u>38</u>
Disagree		3.87%	<u>6</u>
Strongly Disagree	4	1.29%	<u>2</u>

Q10: SPP's leadership demonstrated necessary knowledge and expertise during the event, and were consistent in the delivery of their message. (155)



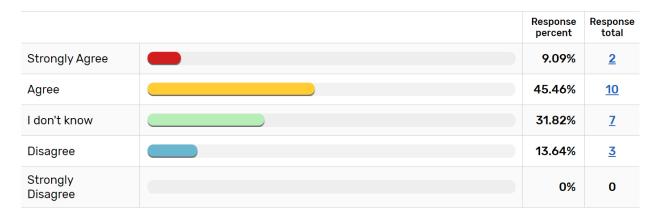
Q11: SPP staff were available and willing to answer my questions during the event. (155)



Q12: SPP's member organizations effectively communicated actions they were taking during the winter storm event. (155)

		Response percent	Response total
Strongly Agree		8.39%	<u>13</u>
Agree		46.45%	<u>72</u>
l don't know		32.9 %	<u>51</u>
Disagree		10.97 %	<u>17</u>
Strongly Disagree	0	1.29%	2

Q13: SPP and its member organizations effectively shared responsibility for communicating with regulators during the event. (22 Respondents – this question was only available to respondents who indicated they were government affairs or regulatory staff)



Q14: SPP and its member organizations effectively shared responsibility for communicating with other elected officials during the event. (22 Respondents – this question was only available to respondents who indicated they were government affairs or regulatory staff)

