

/

1

Exhibit No.: Issues: Allocations Witness: Beverlee R. Agut Sponsoring Party: Aquila Networks-L&P Case No.: HR-

Before the Public Service Commission of the State of Missouri

Direct Testimony

of

Beverlee R. Agut

TABLE OF CONTENTS

CORPORATE COST ALLOCATIONS	2
UTILITY ALLOCATIONS	9

.

BEFORE THE PUBLIC SERVICE COMMISSION OF THE STATE OF MISSOURI DIRECT TESTIMONY OF BEVERLEE R. AGUT ON BEHALF OF AQUILA, INC. D/B/A AQUILA NETWORKS-L&P CASE NO. HR-____

1	Q.	Please state your name and business address.
2	A.	My name is Beverlee R. Agut and my business address is 10700 East 350 Highway,
3		Kansas City, Missouri
4	Q.	By whom are you employed and in what capacity?
5	A.	I am employed by Aquila, Inc. ("Aquila" or "Company") in the Networks Financial
6		Management group as Sr. Manager-Regulatory Accounting acting as a liaison between
7		the Financial Management and Regulatory Services groups and an advisor to the financial
8		systems groups.
9	Q.	Please state your educational background and experience.
10	A.	In 1986, I received a Bachelor of Science Degree in Business Administration with a major
11		in Accounting from Rockhurst University in Kansas City. I am a Certified Management
12		Accountant and a member of the Institute of Management Accountants. In 1976, I began
13		working for Missouri Public Service, now Aquila Networks-MPS ("MPS"), a division of
14		Aquila, and held various positions in the accounting and regulatory departments. In 1988,
15		I joined Kansas Public Service, previously a division of Aquila, as Manager of
16		Accounting and Regulatory Affairs. Since 1995, I have held various positions in Aquila's
17		Accounting, Regulatory Services, and Financial Management groups. I transferred to my
18		current position in June 2002.
19	Q.	Have you previously testified before any regulatory bodies?

ļ

÷

1 A. Yes. I have previously filed testimony before the Missouri Public Service Commission 2 ("Commission"), Kansas Corporation Commission, West Virginia Public Service 3 Commission, and Federal Energy Regulatory Commission. Q. What is the purpose of your testimony in this proceeding? 4 5 A. The purpose of my testimony is to: 1) describe the process for allocating costs associated 6 with various centralized support functions along with the impact of these allocations on 7 the operations of Aquila Networks-L&P ("L&P") and to sponsor the associated 8 centralized support function allocations relating to base test year Operations Adjustment 9 CS-16 and 2) describe the utility allocation factors developed for L&P and the purpose 10 and use of these allocation factors including the allocation factors used to allocate 11 operating and maintenance ("O&M") expense at the L&P Lake Road Generating Station 12 between electric and industrial steam jurisdictions. Adjustment CS-16 is illustrated in 13 Schedule SKB-4 included with the direct testimony of Aquila witness Susan Braun for 14 L&P. 15 CORPORATE COST ALLOCATIONS 16 Q. Please explain the objective for allocating corporate costs to the Aquila operating 17 divisions and subsidiaries. The Aquila cost allocation objective provides management with useful information to 18 Α. 19 control costs and provides a reasonable and consistent method for assigning costs to the 20 operating divisions and subsidiaries. 21 What is the theory behind the Aquila allocation method? Q. 22 Α. The method was developed to assign the cost of a service to the specific Business Unit(s) 23 that drives that specific cost. A Business Unit is a strategic business unit, operational

Direct Testimony: Beverlee R. Agut

• -

• •--

	1		group, or legal entity that requires its own (balanced) set of books because of regulatory
	2		or legal requirements. Costs are either "directly assigned" to Business Units, allocated to
	3		Business Units based upon a specific "cost driver" or allocated to Business Units based
	4		upon the "Massachusetts Formula." The Aquila preference is to directly assign costs
	5		wherever possible to facilitate the proper matching of costs to the appropriate Business
	6		Units that utilize the service.
	7	Q.	Please describe in more detail the "directly assigned" method of charging costs to
	8		Business Units.
	9	A.	From time to time, a department will provide a specific service to a specific Business
	10		Unit. For example, the Aquila department entitled HR-UED ("Human Resources") may
	11		place a newspaper ad in order to recruit prospective applicants for an open position. The
	12		cost of this newspaper ad is then directly assigned to the Business Unit requesting this
	13		service.
	14	Q.	Please explain in more detail a specific "cost driver" and provide an example of assigning
	15		costs to Business Units based upon a "cost driver."
	16	Α.	A cost driver has a direct cause and effect relationship to the costs incurred to provide a
	17		specific service. The allocation of the corporate headquarters department entitled Payroll
	18		is a good example of this concept. All payroll costs are allocated to the Business Units
	19		receiving the service based upon the number of paychecks issued to employees of each
	20		Business Unit. Allocating payroll costs to the Business Units based upon employee
	21		paychecks issued, "cost driver," results in each Business Unit absorbing an appropriate
-	22		level of cost. Furthermore, by understanding what drives the costs, Aquila will be in a
	23		better position to control those costs.

Q. Please describe the Massachusetts Formula and its use in the allocation of centralized
 support function costs.

A. If common costs cannot be charged directly to a Business Unit or if a specific cost driver
is not determinable, then the Massachusetts Formula is used as a general allocator to
allocate common costs. The Massachusetts Formula consists of the arithmetic average of
payroll charged to expense, gross margin and net plant. These statistics are gathered for
each division and averaged together on a weighted basis.

8 Q. Please quantify the amount of common costs allocated to the business units using the
9 Massachusetts Formula.

10 A. For the year ended December 31, 2002, approximately 73% of the total allocation pool
11 dollars are allocated via a specific cost driver while the remaining 27% are allocated
12 using the Massachusetts Formula.

13 Q. How does Aquila assign costs to its international operations?

Α. 14 Costs to the international operations are assigned directly. Each employee on his or her 15 timesheet or business expense report direct charges any work performed for a foreign or 16 international unit, such as Canada. The costs assigned through timesheet reporting 17 include labor, fringe loadings, and an overhead loading factor designed to fully distribute 18 overhead costs associated with the individual's employment. The overhead loading 19 factor includes such costs as corporate headquarter building costs (e.g., depreciation), 20 information technology support costs, telecom costs, and human resource costs. There 21 are specific Business Unit chart field designations in the financial accounting system 22 structure that identify the foreign unit. These direct foreign unit costs are then

1

2

accumulated and billed to the foreign partners by the corporate international reporting department.

3 Q. How often does Aquila make changes to its allocations drivers?

Aquila continually reviews the allocation process in order to ensure that costs are 4 A. 5 properly assigned to the various Business Units so that their financial performance can be 6 properly measured. The statistics associated with the allocations drivers, e.g., the number 7 of paychecks issued, are updated annually based upon the actual historical experience of 8 the prior year. This ensures that the most accurate cost causative driver is in place with 9 the most recent statistical data. For most centralized corporate departments, there exists a 10 specific cost driver that results in the most accurate causative relationship to the Business 11 Unit being serviced. Operations Adjustment CS-16 included in Schedule SKB-4 for L&P 12 reflects the most current cost drivers and statistics available at the time this case was 13 prepared.

14 Q. Please describe how the allocation process works.

15 A. System allocations are performed and maintained in two groups: IBU ("Intra-Business 16 Unit") allocations and ESF ("corporate headquarters") allocations. Each month, the costs 17 incurred in designated centralized allocable departments that have not been directly 18 charged out are systematically processed in the PeopleSoft Financial Accounting System 19 based on the allocation drivers and statistics associated with the drivers as more fully 20 explained in the Aquila Corporate Cost Allocation Manual ("CAM"). The 2002 CAM 21 was included with Aquila's March 2003 Fully Distributed Costing Filing to the 22 Commission.

23 Q. Please describe Operations Adjustment CS-16.

	1	A.	Operations Adjustment CS-16 represents the "residual" ESF and IBU allocation pool
	2		dollars allocated to L&P based on current allocation factors effective January 1, 2003 for
	3		ESF and February 1, 2003 for IBU. The term residual refers to the net remaining pool
	4		dollars that have not been adjusted by other Aquila witnesses in this application.
	5		Following is a listing of items that are being addressed by other Aquila witnesses and
	6		which are not included in Operations Adjustment CS-16. Reference can be made to
	7		Schedule SKB-4 for L&P for a more complete adjustment description. Each Aquila
	8		witness performed adjustments on allocated dollars following the same methodology as
	9		outlined in my testimony and as utilized in Operations Adjustment CS-16.
	10		1) Payroll (CS-5), Incentives (CS-6), Restructuring (CS-10), Miscellaneous Payroll
	11		Costs (CS-83), Payroll Taxes (CS-85), Interest Charges, Income Taxes – Aquila witness
	12		Ron Klote.
	13		2) Employee Pensions and Benefits (CS-11), Property Taxes (CS-90), Depreciation
	14		Expense (CS-95) – Aquila witness Stephanie Murphy.
	15		3) TransUCU residual elimination (CS-56) – Aquila witness Lisa Starkebaum.
	16		4) Dues and Donations (CS-60) and Advertising (CS-65) – Aquila witness Randy
	17		Erickson.
	18	Q.	Besides adjusting the ESF and IBU allocated dollars to the current allocation factors, have
	19		you made other adjustments to the pool dollars that were allocated to L&P during the test
,	20		year?
,	21	A.	Yes. Contained in the test year ESF and IBU centralized support function groups are
í	22		costs pertaining to events surrounding Aquila's negative financial results from our non-
	23		regulated businesses. It is Aquila's intention and desire to insulate the ratepayer from

- these events and not pass any of these costs through in the cost of service to Aquila's
 regulated utility customers. Aquila witness Keith Stamm further elaborates on this
 subject.
- 4 Q. How were these costs identified for elimination?

A. The majority of these costs were retained in departments that did not allocate to any of
Aquila's regulated business units. However, I also performed a review of several ESF
and IBU departments that did allocate costs to L&P during the test year and removed
either entire departments' allocated residual amounts or other identified transactions
which should not be passed along to the ratepayer.

- 10 Q. Which test year allocated departments were removed from the allocations adjustment?
- 11 A. The departments entitled "Strategic Initiatives," "Capital Structure and Analysis-

Domestic," "Strategic Planning & Analysis," "Chief Executive Officer," "Chief Financial
 Officer," and "UED Headquarters President" were removed from the allocations

- 14 adjustment. The first three departments were removed because their function during the

15 test period mainly focused on selling off business units. It is anticipated this type of work

- 16 will continue. With the resignation of Mr. Robert Green, Mr. Richard Green assumed
- 17 dual roles of Chairman and Chief Executive Officer. Therefore, it was proper to
- 18 eliminate the residual expenses in the separate Chief Executive Officer department. In
- 19 2002, the Chief Financial Officers, Messrs. Dan Streek and Rick Dobson, extensively
- 20 focused on maintaining the solvency of Aquila. It is anticipated this focus will continue
- for at least a couple of years. With the restructure of Aquila's domestic utility operations
- 22 to a state based organization, the department entitled "UED (UtiliCorp Energy Delivery)
- 23 Headquarters President" was eliminated and it was therefore proper to eliminate the

	1		residual expenses in this department. With the elimination of allocations from these six
-	2		departments and miscellaneous adjustments to other allocated departments,
	3		approximately \$17.4 million was removed from the allocation pool and incorporated in
	4		Operations Adjustment CS-16.
	5	Q.	What additional evidence on corporate cost allocations have you included?
	6	A.	As part of the settlement in MPS's last rate case, Case No. ER-2001-672, Aquila agreed
	7		to create additional reports in support of direct and allocated costs. On August 16, 2002,
	8		and again on May 15, 2003, I met with members of the Commission Staff and Office of
	9		the Public Counsel to review reports we created for MPS and L&P as part of this
	10		agreement. As part of this filing, I have included schedules in support of the allocated
	11		costs to L&P for the base test year ended December 31, 2002. The following information
	12		is included as part of my testimony, which also represents several of the reports created as
-	12		part of the agreement.
	14		
	14		Schedule BRA-1 (L&P) - Statement of Allocated Charges for Balance Sheet Accounts
			Schedule BRA-2 (L&P) - Statement of Allocated Charges for Income Statement
	16		Accounts
	17		Schedule BRA-3 (L&P) - Statement of ESF Allocated Charges by Department by
1	18		Resource
1	19		Schedule BRA-4 (L&P) - Statement of IBU Allocated Charges by Department by
2	20		Resource
2	21		In addition, I have included schedules summarizing the basis of the "ESF/IBU
2	22		Allocations Adjustment," Operations Adjustment CS-16.
2	23		Schedule BRA-5 - ESF Cost Allocations – Actuals Effective January 1, 2003. This

L

r.

· ·-- --

1		schedule lists the source departments ("pool"), the target business units, the allocation
2		driver, and the allocation percentages effective January 1, 2003.
3		Schedule BRA-6 - IBU Cost Allocations – Actuals Effective February 1, 2003. This
4		schedule lists the source IBU departments ("pool"), the target business units, the
5		allocation driver, and the allocation percentages effective February 1, 2003.
6		UTILITY ALLOCATIONS
7	Q.	Do you know whether in prior L&P rate cases there was an additional electric allocation
8		for the industrial steam operations?
9	A.	Yes, it is my understanding there was such an allocation. Schedule BRA-7 incorporates
10		the results of the industrial steam allocations. We've used and adopted the same O&M
11		steam allocation process approved and utilized by the Commission for the last several
12		years.
13	Q.	What is the purpose of having an additional O&M steam allocation process?
14	A.	Two separate products are produced at the L&P Lake Road Station: electricity for Aquila
15		Networks' electric power grid, and process steam (referred to as "Industrial Steam")
16		delivered to several industrial customers located near the Lake Road Station. The two
17		business operations are referred to as the electric and steam jurisdictions.
18	Q.	Could you summarize how the O&M expense allocation process for L&P's Lake Road
19		Station works?
20	A.	Yes. Operations and maintenance expenses are first collected using a system of accounts
21		designed to separate the various costs between the two jurisdictions. Where possible,
22		different accounts are used to separate expenses between jurisdictions. There are many
23		instances, however, where shared functions are involved and it is not possible to separate

.

1		expenses simply by using different accounts. For those situations, expenses are placed in
2		shared, or common accounts that need to be allocated between the two jurisdictions using
3		a system of allocations factors.
4	Q.	Is there any precedent established for how the allocable O&M expenses at the Lake Road
5		Station should be allocated between jurisdictions?
6	A.	Yes. An agreement addressing the Lake Road steam/electric expense allocation
7		methodology was reached between St. Joseph Light & Power Company and other parties
8		in Commission Case No. EO-94-36. The Commission approved this agreement in 1994.
9	Q.	What are the allocation factors that Aquila used to allocate the L&P Lake Road Station
10		O&M expenses?
11	A.	A listing of all the allocation factors and their definitions is provided on Schedule BRA-8.
12	Q.	Are these the same allocation factors that were used in the original allocation agreement?
13	A.	Yes, except for updates that occur with the updating of rolling-average data and revisions
14		that occur due to changes in plant equipment or operations that affect O&M expense
15		allocations.
16	Q.	Have any changes occurred to plant equipment or operation that have affected allocation
17		factors since the original allocation agreement in 1994?
18	A.	Yes. Some of the more significant changes include: 1) Changes in industrial steam load
19		due in part to customers entering or exiting the system; 2) the retirement of Boiler 7, a
20		heat recovery steam generator ("HRSG") associated with combustion turbine 5; 3)
21		conversion of Lake Road to low sulfur western coal operation; 4) conversion of Boiler 6
22		from wet to dry fly ash handling—eliminating the fly ash component of settling pond
23		cleaning; and 5) termination of No. 6 fuel oil use in Boilers $1 - 5$.

Q. 1 Are there any new allocation factors related to O&M expenses that were not part of the 2 original allocation agreement? 3 A. Yes. There are three new allocation factors including the "Missouri Air Law Fee Factor," 4 the "Total Plant #2 Oil Burn Allocation Factor," and the "Turbine 1-4 Extraction 5 Allocation Factor." 6 Q. Do you have any other comments regarding the O&M allocation process? 7 A. Yes. Per the merger agreement in Case No. EM-00-292, Aquila has been keeping 8 separate accounting ledgers for the L&P industrial steam operations. Implementation and 9 maintenance of the formal O&M expense allocation process described above is, however, 10 extremely tedious and time consuming on a monthly accounting basis. Thus, Aquila has 11 a proposal concerning this process. 12 Q. What is Aquila's proposal concerning the allocation process? 13 A. Aquila proposes keeping its accounting records for common electric O&M expenses in a 14 fashion similar to common electric and gas O&M expenses, i.e., no formal allocation 15 would be performed in the accounting system. Costs that can be assigned directly will be 16 kept in separate accounts, but those common costs that require allocations would only be 17 allocated in the context of a rate proceeding with allocation factors developed in the 18 manner outlined in the 1994 agreement. 19 Q. Does this conclude your direct testimony?

20 A. Yes.

	UNIT SJ				
		ed Charges for Balance Sheet	Accounts by Res	ource	
or the 12	months e	nded December 31, 2002			_
Ferc	GL	Resource	Balance Same		Current
Account	Resource	Description	Period last Year	Activity	Balance
····		(None)	0	174	17
		Postage and Delivery	0	(0)	
.		Legal Fees	0	0	
1			0	174	17
101000			····		
101100			i		
101200					
102000					
104000					
105000					
106000					
		Labor Straight Time Non-Union	0	69	(
		Payroll Taxes Loading	0	4	
		Benefits Loading COMPENSATED ABSENCES-LABOR	0	14 8	
		COMPENSATED ABSENCES-BENEFITS	0	4	
		P/R Tax Loading-Incent Non-Un	õ	1	
		Incentive Loading Non-Union	0	10	1
107000			0	110	1-
108000					
111000					
111200					
114000					
114002					
115000					
115002					
118000					
119000					
119100					
119200					
121000					
121100					
122000					
122200		[
123000					
123100		· · · · · · · · · · · · · · · · · · ·			
124000					
128000	· · · · · · · · ·	· · · · · · · · · · · · · · · · · · ·			
128003		· · · · · · · · · · · · · · · · · · ·			
128100		······································			
128110		<u> </u>			
128120					
131000					
132000					
134000					<u> </u>
135000				<u> </u>	
135000					
141000		······			
141000			· · · · · · · · · · · · · · · · · · ·		
142000		· · · · · · · · · · · · · · · · · · ·			
143000	_				

- ---

		D		1	
	UNIT SJI				
		ed Charges for Balance Shee	t Accounts by Hes	ource	
sr une 12 r	nonths er	nded December 31, 2002			
Ferc	GL	Resource	Balance Same		Current
Account	Resource	Description	Period last Year	Activity	Balance
145000					
146000					
151000					
152000	_				
152001					
154000					
155000					
156000					
158100					
		Labor Overtime Union	3	30	
		Labor Straight Time Non-Union	51,710	26,192	77,9
		Lbr Straight Time Union Bonus/Commissions	4,118 495	1,778	5,8
		Labor Overtime Non-Union	495	78 2	51
		Incentive	0	2,627	2.6
		Materials Stores	ő	14	2,0
		Other Materials	266	0	20
		Cellular Phone Costs	172	60	23
		Pagers	196	70	26
		Voice Tech Software Purchases	0	8	
		TeleConferencing	15	12	2
		Other Communication Costs	7	0	
		Software Costs/Maint/Licenses PC Supplies and Maintenance	0	581 5	58
		Comp Wrkstn Hardware/Supp/Main	0	5 54	Ę
		Other IT Costs	2,648	0	2,64
		Ind Dues/Fees/Subscrpt Tax Ded	317	8	32
		Ind Dues/Fees/Subscrpt Non Tax	30	0	3
		Office and Warehouse Supplies	1,398	646	2,04
		Postage and Delivery	1,788	162	1,95
		Janitorial Service	1	1	
		Office and Equip Repair/Maint	0	23	2
		Printing Expenses	53	8	e
		MEALS for Bus Mtg - 100%Deduct Other Office Expenses	85 484	19	10
		Air Transportation	484 1,257	139 161	62 1 4 1
		Rental Car Expense	517	40	1,41 55
		Mileage Reimbursement	1,708	398	2,10
		Parking Fees	110	13	12
		MEALS - 50% Tax Deduct	1,624	532	2,15
		Lodging	2,120	157	2,27
		Other Travel	89	44	13
		Education/Seminar/Training Exp	1,219	159	1,37
		Employee Gifts & Awards Benefits AD&D Insurance	0	3	-
		Benefits Suggest One	59 27	0 3	5
		Benefits Great Pursuits	150	3 90	23
		Benefits Other	0	2	20
		Legal Fees	2,764	1,666	4,43
		Computer Fees	84	0	8
		Consulting Fees	0	429	42
		Temp Employee Services	5,610	407	6,01
		Other Outside Services	1	3	
		Interview Expenses	947	356	1,30
		Job Placement Advertising	1,339	1	1,34

· · –

--

-

USINESS	_UNIT SJL	_P			
	-	ed Charges for Balance Sheet	Accounts by Res	ource	
		nded December 31, 2002			
<u>, alo 12</u>					
			B-1		
Ferc	GL	Resource	Balance Same		Current
Account	Resource	Description	Period last Year	Activity	Balance
		Vehicle Loading	13	0	1
		Payroll Taxes Loading Benefits Loading	3,288 11,724	2,094 5,696	5,38 17,42
		COMPENSATED ABSENCES-LABOR	7,175	3,550	10.72
		COMPENSATED ABSENCES-BENEFITS	3,071	1,526	4,59
		P/R Tax Loading-Incent Non-Un	641	18	65
		Incentive Loading Non-Union	7,447	185	7,63
		Incentive Loading- Union	5	3	
		P/R Tax Loading- Incent Union	0	1	
163000			116,777	50,058	166,83
164100					
165000					
166000					
167000					
171000					
172000					
173000					
174000					
181000					
182200					
182300					
182301					
182303					
183100		· · · · · · · · · · · · · · · · · · ·			
183200					
		Labor Overtime Union	່ິ	0	
		Labor Straight Time Non-Union	130,862	58,804	189,66
		Lbr Straight Time Union	119	0	11
		Labor Overtime Non-Union	1	1	
		Materials Purchased Storekeepr	202	0	20
		Purchase Land/Land Rights	0	128	12
		Other Materials	4	0	
		Long Distance Costs Cellular Phone Costs	0 524	53 20	54
		Pagers	524 43	20 1	54
		Software Costs/Maint/Licenses	440	0	44
		PC Supplies and Maintenance	32	0	
		Other IT Costs	188	188	37
		Ind Dues/Fees/Subscrpt Tax Ded	55	1	5
		Ind Dues/Fees/Subscrpt Non Tax	0	1	
		Postage and Delivery	2	0	
		Printing Expenses MEALS for Bus Mtg - 100%Deduct	14 11	1 12	1
		Other Office Expenses	505	12	2 67
		Air Transportation	1,486	396	1,88
		Rental Car Expense	338	115	45
		Mileage Reimbursement	3,882	1,103	4,98
		Parking Fees	28	3	з
		MEALS - 50% Tax Deduct	762	327	1,08
		Lodging	866	313	1,17
		Entertainment	10	0	1
		Other Travel	39	19	5
		Education/Seminar/Training Exp	322	188	51
		Benefits Other	44	10	5

.....

-

· · · · ·

USINESS	UNIT SJI	LP	I	1	
		 ed Charges for Balance Sheet	Accounts by Res	ource	
		nded December 31, 2002	Accounts by fies		
	GL		Balance Come		
Ferc		Resource	Balance Same	A - 12 - 12	Current
Account	Resource	Description	Period last Year	Activity	Balance
		Consulting Fees Other Outside Services	3,102 2	2,939 0	6,04
		Vehicles Fuel	0	7	
		Vehicle Loading	3	0	
		Payroli Taxes Loading	7,634	4,015	11,64
		Benefits Loading	27,497	12,147	39,64
		COMPENSATED ABSENCES-LABOR	16,822	7,534	24,35
		COMPENSATED ABSENCES-BENEFITS	7,199	3,237	10,43
		P/R Tax Loading-Incent Non-Un Incentive Loading Non-Union	1,628 18,885	76 840	1,70 19,72
		Incentive Loading- Union	10,000	040	19,72
184000			228,469	92,653	321,12
184003				,000	
184009		<u> </u>			
184016					
185000					
186000					
186001					
186002					
186003			· · · · · · · · · · · · · · · · · · ·		
186020					
188000					
189000					
190000				·]	
191000				·····	
199999					
201000					
204000					
205000					
206000					
207000					
210000					
211000			· · · · · · · · · · · · · · · · · · ·		
213000					
214000					
216000					
216100					
217000					
221000					
222000					
224000					
227000					
228100					
228200					
228300					
228400					
229000					
231000					
232000					
232044					
232045					

-

SCHEDULE BRA-1 Page 4 of 5

	UNIT SJI		e Sheet Accounts by Res		
		nded December 31, 200		Juice	
Ferc	GL	Resource	Balance Same		Current
Account	Resource	Description	Period last Year	Activity	Balance
233000					
		(None)	(13,101,976)	(14,672,109)	(27,774,08
234000			(13,101,976)	(14,672,109)	(27,774,08
235000					
236000					
237000					
238000					
239000					
241000					
242000					
242027					
242032					
242033					·
242034					
242047					
242048					
242049		1			
243000					
252000					
253000					
253001					<u> </u>
253008					
253017					
253020					
254000					
255000					
255001				·······	
281000					
282000		<u>+</u>			
283000					
439000					
TOTAL			-12756730.02	-14529200.4	-27285930.4

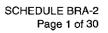


--

	ry Report				
	S_UNIT SJ	a			
tatemen	t of Alloc	ated Charges by Income Stater	nent Accounts b	y Resourc	e
		nded December 31, 2002			
Ferc	GL	Resource			
Account	Resource	Description	Total		
400001	1	beachption			
400001	2000	Depressisting (Depleting	1 000 040		
	2000	Depreciation/Depletion	1,229,049		
403000			1,229,049		
403001				<u> </u>	
	2100	Amortization	51,007		
404000			51,007		
	2100	Amortization	3,632		
404300			3,632		
	2100	Amortization	2,250		
405000			2,250		
406000					
407000					
	1702	FICA (OASDI)	254,739		
	1702	FUTA	5,311		
	1705	ISUTA	2,555		
	1706	Medicare	95,355		
	1707	Other Payroll Taxes	(277,751)		
	1708	Education/Seminar/Training Exp	14		
	1799	Benefits Other	0		
	2200	Property Tax	61,387		
	2202	City/County Tax	(52,754)		
	2203	State and Local Use Tax	1		
	2205	Sales Tax	1		
	2209	Business/Occupation Tax & Lic	9		
• •	2210	Real & Personal Property Tax	127		
	2299	Other Taxes	11		
	9005	A&G Loading	(3,874)		
	9100	Payroll Taxes Loading	259,645		
	9106	P/R Tax Loading-Incent Non-Un	26,012		
	9114	P/R Tax Loading- Incent Union	45		
408100			370,834		
	1799	Benefits Other	0		
	9100	Payroll Taxes Loading	(0)		
408200			(0)		
	2204	Income Tax	(9,160)		
409100			(9,160)		
	2204	Income Tax	(2,217)	· · · · ·	
409101			(2,217)		
409101			(2,217)		
409201					
409300					
	2204	Income Tax	9,302		
410100	}	ļ	9,302		
410200					
	2204	Income Tax	1,865		
411100			1,865		
411200					
411400					
412000					
413000					
			· · · · · · · · · · · · · · · · · · ·		<u> </u>
415000	·				
416000					
	(None)	(None)	(2,372)		
417000			(2,372)		
	(None)	(None)	(227)		
	1001	Labor Straight Time Non-Union	527,361		
	1002	Lbr Straight Time Union	14,150		
	1003	Bonus/Commissions	2,314		
	1006	Labor Overtime Non-Union	28		
	1091	Severence	3,407		
• • • · · · · · · · · · · · · · · · · ·	1099	Labor Other	2		i

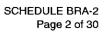
- - --





	S_UNIT SJ	·		L	
		ated Charges by Income Stater	nent Accounts b	y Resource	ce
r the 12	months e	nded December 31, 2002			l
				· · · · · · · · · · · · · · · · · · ·	
Ferc	GL	Resource			
ccount	Resource	Description	Totai		
	1200	Local Phone Service	1		
	1201	Long Distance Costs	4		
	1202 1203	Cellular Phone Costs Pagers	43	+	
	1225	TeleConferencing	27	ł	
•	1301	Software Costs/Maint/Licenses	31	t	
	1304	Comp Wrkstn Hardware/Supp/Main	1	1	
	1400	Ind Dues/Fees/Subscrpt Tax Ded	2		
<u>.</u>	1403	Office and Warehouse Supplies	0		
	1404	Postage and Delivery	7	ļ!	
	1411	Printing Expenses Co Dues/Fees/Subscrpt Tx Ded	1 39		
	1419	MEALS for Bus Mtg - 100%Deduct			
	1499	Other Office Expenses	52		
	1600	Air Transportation	60		
	1601	Rental Car Expense	37		
	1602	Mileage Reimbursement	215		
	1603	Parking Fees	7	ļ	
	1604	MEALS - 50% Tax Deduct	88 138	ļ]	
	1699	Other Travel	130		
	1708	Education/Seminar/Training Exp	115		
	1709	401K Employer Share	(4)		
	1713	Employee Gifts & Awards	0		
	1724	Relocation Expenses	192		
	1729	Benefits Great Pursuits	121		
	1798	BENEFITS LOADINGS	0	•••••	
	1799	Benefits Other	0		
	1809	Consulting Fees	1,721		
	1899	Other Outside Services	10		
	1903	Handouts/Brochures/Collateral	6		
	1905	Business Promotion	1,116		
	1906	Promotional Entertainment	59		
	2499	Other Contributions	0		
	2700	Vehicles Fuel Interview Expenses			
•••	9004	Vehicle Loading	81		
	9005	A&G Loading	(0)		
	9100	Payroll Taxes Loading	34,786	i I	
	9102	Benefits Loading	113,672		
	9103	COMPENSATED ABSENCES-LABOR	(507,517)		
	9104	COMPENSATED ABSENCES-BENEFITS	(217,226)		
	9106 9112	P/R Tax Loading-Incent Non-Un Incentive Loading Non-Union	(40)		
·	9112 9113	Incentive Loading- Union	(665)		
	9114	P/R Tax Loading- Incent Union	9		
	9115	Clearing 184001 FERC 922	(0)		· · ·
	9116	Clearing 184001 FERC 925	(0)		
	9200	FDC Load Corp Services	16		
	9201	FDC Load HR ESF	2	ļļ	
	9202 9204	FDC Load Telecom FDC Load Network Services	0		
	9204 9205	FDC Load IT Assets	4		· · · · · · · · · · · ·
	9203	FDC ESF Alloc Load USU			
	9220	FDC USU Alloc Load	1,218		
417100			(23,782)		-
417199			, , , , , , , , , , , , , , , , , , ,	· · · · · · · · · · · · · · · · · · ·	
	(None)	(None)	(2,544)		
418000			(2,544)		
418001					
418002					
418003					

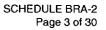




	_UNIT SJ				<u> </u>
atemen	t of Alloc	ated Charges by Income State	ment Accounts b	y Resour	ce
r the 12	months e	nded December 31, 2002			ļ
Ferc	GL	Resource			
Account	Resource	Description	Total		
	3099	Other Interest	(368)		
419000			(368)		
419100	(None)	(None)	1,164		
421000	(NOIIC)		1,164		
421000	(None)	(None)	(874)		
421100	·	<u></u>	(874)		
	1600	Air Transportation	444,751		
421200			444,751		
425000					
	1410	Safety and Medical Supplies	3		
	1419	MEALS for Bus Mtg - 100%Deduct	3		
	1499	Other Office Expenses	275		
	1604	MEALS - 50% Tax Deduct	1		
	1605 1606	Lodging Entertainment	1		
	1708	Education/Seminar/Training Exp	81		
	1905	Business Promotion	53		
	1906	Promotional Entertainment	9		
	2400	Charitable Contributions	12,172		
	2402	Social & Community Gifts	3,711		
	2499	Other Contributions	743		
426100			17,052		
426200					
426300					
	1001	Labor Straight Time Non-Union	84		
	1203 1419	Pagers MEALS for Bus Mtg - 100%Deduct	4		
	1419	Other Office Expenses	173		
	2401	Political Contributions	5,916		
	2402	Social & Community Gifts	183		
	2403	Lobbying Contributions/Gifts	1,666		
	2499	Other Contributions	591		
	3304	Diversity Expenses	14		
	9102	Benefits Loading	18		
	9103	COMPENSATED ABSENCES-LABOR	11		
	9104	COMPENSATED ABSENCES-BENEFITS	5		
400400	9112	Incentive Loading Non-Union			
426400	1600	Air Transportation	<u>8,666</u> 0		
	1600	Mileage Reimbursement	16		
	1602	MEALS - 50% Tax Deduct	4		
	1605	Lodging	36		1
	2502	A/R Sales Program Fees	17,118		
· · · · · · · · ·	2599	Other Financing Charges	326		
426500			17,500		ļ
	3099	Other Interest	9,742		<u> </u>
427000			9,742		ļ
428000					
428100					
429000					
	3002	Capital Charges	944,190		
430000		· · · · · · · · · · · · · · · · · · ·	944,190		
	3099	Other Interest	251,338		
431000			251,338		<u> </u>
	3000	AFUDC	(812)		
432000			(812)		
434000					
435000					
437000					
438000					



-

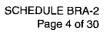


-

IGINECC	5_UNIT SJ			ł	1
					I
tatemen	t of Alloc	ated Charges by Income Staten	nent Accounts b	y Resour	<u>ce</u>
or the 12	months e	nded December 31, 2002		l	
Ferc	GL	Resource			L
Account	Resource	Description	Total		
440001					[
442000					
442001					<u> </u>
444000	· ·				<u> </u>
445000					
447000					
447010					
447030		<u> </u>			
448000					
449000					
449100			· · · · · · · · · · · · · · · · · · ·		
	(None)	(None)	0		
450000		· · · · · · · · · · · · · · · · · · ·	0	·	
451000		<u> </u>		<u> </u>	
453000					<u> </u>
	(None)	(None)	(40,753)		
454000			(40,753)		
	(None)	(None)	(1,419)		
456000			(1,419)		
456001					
480000					-
480001					
481000			·		
482000					
483000		<u> </u>			
484000					
	(None)	(None)	0		
487000	<u>, </u>		0	<u> </u>	
488000		<u> </u>			
489000				·	
490000		······			
492000					
493000					
433000	(None)	(None)	(22)		
495000	()		(22)	·	
496000			(22)		
	1001	Labor Straight Time Non-Union	36,818	·	
	1101	Materials Purchased Storekeepr	101		
	1201	Long Distance Costs	(27)		
	1202	Cellular Phone Costs	479		
	1225	TeleConferencing	274		
	1403	Office and Warehouse Supplies	1,215		
_	1404	Postage and Delivery	10		·
	1419 1499	MEALS for Bus Mtg - 100%Deduct Other Office Expenses	<u> </u>		
	1600	Air Transportation	141		
	1601	Rental Car Expense	26		
	1602	Mileage Reimbursement	239		
	1603	Parking Fees	2		
	1604	MEALS - 50% Tax Deduct	618		
	1605	Lodging	171		
	1606	Entertainment	39		
_	1699	Other Travel	9		
	1708	Education/Seminar/Training Exp	465		
	1809 1817	Consulting Fees Temp Employee Services			
	1819	On-Line Service Fees	399		<u> </u>
	2700	Vehicles Fuel		<u></u>	
	9103	COMPENSATED ABSENCES-LABOR	5,287		·
[5105		0,201		

. . .

. . .



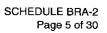
	S_UNIT SJ				
		ated Charges by Income Stater	nent Accounts b	y Resource	ce
r the 12	months e	nded December 31, 2002			
Ferc	GL	Resource			
ccount	Resource	Description	Total		
500000			47,517		
501000					
501030					
502000					
504100					
504200					
504300					
504400	-				
505000					
	1404	Postage and Delivery	0	· · ·	
	1602	Mileage Reimbursement	5		
506000			5		
507000					
	1805	Environmental Fees	6	_	
509000			6		
510000					
	1101	Materials Purchased Storekeepr	16		
511000			16		
512000					
513000					
514000					
	1000	Labor Overtime Union	65		
	1001	Labor Straight Time Non-Union	8,310		
	1002	Lbr Straight Time Union	131		
	1199 1201	Other Materials	4		
	1419	Long Distance Costs MEALS for Bus Mtg - 100%Deduct	53		
	1499	Other Office Expenses	544		
	1601	Rental Car Expense	5		
•	1602	Mileage Reimbursement	59		
	1604	MEALS - 50% Tax Deduct	72		
	1605	Lodging	262		
	1699	Other Travel	4		
	1708	Education/Seminar/Training Exp	341		
	1906	Promotional Entertainment	305		
	2700	Vehicles Fuel Vehicle Maint & Repair - Labor	30		
	2901	Retirements	2 (50)		
	3405	Ground Transportation	12		
	9103	COMPENSATED ABSENCES-LABOR	1,218		
	9211	FDC ESF Alloc Load USU	45		
	9220	FDC USU Alloc Load	183		
546000			11,613		
547000	<u> </u>				
547030					
	1800	Legal Fees	16,828		
548000			16,828		
	1001	Labor Straight Time Non-Union	13,153		
	1002	Lbr Straight Time Union	6		
	1006	Labor Overtime Non-Union	20		
	1201 1202	Long Distance Costs Cellular Phone Costs	54		
	1202	Pagers			
	1205	TeleConferencing	88		
	1226	Local Exchange Carrier Circuit	16		
	1304	Comp Wrkstn Hardware/Supp/Main	7		
	1404	Postage and Delivery	18		
	1419	MEALS for Bus Mtg - 100%Deduct	43		
	1499	Other Office Expenses	81		
	1602	Mileage Reimbursement	56		
	1603	Parking Fees MEALS - 50% Tax Deduct	0		

.....

-



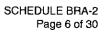
.



HCINECC	_UNIT SJ	LD.			
		ated Charges by Income State	ement Accounts D	y Resource	;e
or the 12	months e	nded December 31, 2002			
Ferc	GL	Resource			
Account	Resource	Description	Total		
	1800	Legal Fees	3,024		
	1804	Computer Fees	7,792		
	1809	Consulting Fees	11,907		
	1819	On-Line Service Fees	297		
	1899	Other Outside Services	93		
	9103	COMPENSATED ABSENCES-LABOR	1,898		
	9200	FDC Load Corp Services	10		
	9201	FDC Load HR ESF	2		
	9202	FDC Load Telecom	0		
	9204	FDC Load Network Services	6		
	9205	FDC Load IT Assets	2		
	9210	FDC ESF Alloc Load AEC	18		
	9211	FDC ESF Alloc Load USU	28		
	9220	FDC USU Alfoc Load	429		
549000			39,095		
550000					
551000					
552000					
553000					
554000					
555000					
555030		· · ·			
555030	1001	Labor Straight Time Non-Union	215,744		
	1001	Lbr Straight Time Union	(1,327)		
	1002	Labor Overtime Non-Union	(1,327)		
	1200	Local Phone Service	318		
	1200	Long Distance Costs	212		
	1202	Cellular Phone Costs	195		
	1203	Pagers	125		
	1205	Data Communications	265		
	1230	Cellular Data Costs	3		
	1403	Office and Warehouse Supplies	654		
	1404	Postage and Delivery	2		
	1407	Equipment & Storage Rent/Lease	166		
	1411	Printing Expenses	184		
	1419	MEALS for Bus Mtg - 100%Deduct	387		
	1499	Other Office Expenses	373		
	1600	Air Transportation	1,010		
	1601	Rental Car Expense	307		
	1602	Mileage Reimbursement	570		
	1603	Parking Fees	61		
	1604	MEALS - 50% Tax Deduct	383		
	1605	Lodging	877		
	1606	Entertainment	27		
	1699	Other Travel	18		
	1708	Education/Seminar/Training Exp	1,093		
	1819	On-Line Service Fees	6,834		
	1825	Contractor Payments-Equipment	10,079		
	1904	Business Gifts Bromotional Entertainment	118		
	1906 2700	Promotional Entertainment	153		
	2700 9103	COMPENSATED ABSENCES-LABOR	8 31,091		
	9103	Incentive Loading Non-Union	(6,446)		
	9112 9210	FDC ESF Alloc Load AEC	(6,446)		
FERROR					
556000		Labor Overtime Union	263,551		
	1000		0		
	1001	Labor Straight Time Non-Union	31,586		
	1002	Lbr Straight Time Union	296		
	1090 1091	Incentive Severence	(20,037)		
	1091	Labor Other	19,874	· · · · · ·	
	1201	Long Distance Costs	21		
	1202	Cellular Phone Costs	(9)		
	1202	Pagers	17	F	



- -



USINESS					
tatemen		ated Charges by Income Stater	ment Accounts h	v Resource	
		nded December 31, 2002	nent Accounts E	y nesource	
				· · · · · · · · · · · · · · · · · · ·	
Ferc	GL	Resource			
Account	Resource	Description	Total	i	
Account	1225	TeleConferencing	76	·	
	1220	Local Exchange Carrier Circuit	65		
	1301	Software Costs/Maint/Licenses	271	· · ·	
	1302	PC Supplies and Maintenance	70		
	1304	Comp Wrkstn Hardware/Supp/Main	80	·	
	1403	Office and Warehouse Supplies	5		
	1404	Postage and Delivery	25		_
	1410	Safety and Medical Supplies	41		
	1411	Printing Expenses	138		
	1419	MEALS for Bus Mtg - 100%Deduct	66		
	1499	Other Office Expenses	52		
	1600	Air Transportation			
	1601	Rental Car Expense	25		
	1602	Mileage Reimbursement			
	1603 1604	Parking Fees MEALS - 50% Tax Deduct	19 323	· · · ·	
	1604	Lodging	323		<u> </u>
	1605	Entertainment	79		
	1699	Other Travel	5		
· ••• · ·	1800	Legal Fees	3,739		
	1809	Consulting Fees	7,250		
	1819	On-Line Service Fees	108		
	1821	Contr Payments - Labor	361	-	
	1899	Other Outside Services	676		
	2700	Vehicles Fuel	4		
	3099	Other Interest	7,801		
	3405	Ground Transportation	9		
	9100	Payroll Taxes Loading	(1)		
	9102	Benefits Loading	(2)		
	9103	COMPENSATED ABSENCES-LABOR	4,612		
	9104	COMPENSATED ABSENCES-BENEFITS	(0)		
	9112	Incentive Loading Non-Union	(8,907)		
	9200 9201	FDC Load Corp Services	38		
	9201	FDC Load Telecom	0		
	9202	FDC Load Network Services	23		
	9205	FDC Load IT Assets			
	9211	FDC ESF Alloc Load USU	108		
	9220	FDC USU Alloc Load	641		
557000			52,105		
	1001	Labor Straight Time Non-Union	190		
	1800	Legal Fees	127		
	1805	Environmental Fees	1	· · · · · · · · · · · · · · · · · · ·	
	9103	COMPENSATED ABSENCES-LABOR	24		
560000			342		
	1001	Labor Straight Time Non-Union	97,413		
	1002	Lbr Straight Time Union	245		
	1199	Other Materials	4		
	1201	Long Distance Costs	28		
	1202	Cellular Phone Costs	219		
	1411	Printing Expenses	4		
	1419	MEALS for Bus Mtg - 100%Deduct	14		
	1499	Other Office Expenses	572		
	1600 1601	Air Transportation Rentat Car Expense	935 342	· · · · ·	
	1601	Mileage Reimbursement	1,426		
	1602	Parking Fees	41	· · · · · · · · · · · · · · · · · · ·	
	1604	MEALS - 50% Tax Deduct	314		
	1605	Lodging	728		
	1699	Other Travel			
	1708	Education/Seminar/Training Exp	123		
	1800	Legal Fees	515		
	1819	On-Line Service Fees	3,689		
			.,	1	

.



.

ISINESS.	UNIT SJ							
			ent Accounte b					
Statement of Allocated Charges by Income Statement Accounts by Resource For the 12 months ended December 31, 2002								
or the FZ	montus e	nded December 31, 2002						
F		D						
Ferc	GL	Resource						
Account	Resource	Description	Total					
	9103	COMPENSATED ABSENCES-LABOR	12,516					
	9112	Incentive Loading Non-Union	0					
	9211	FDC ESF Alloc Load USU	47					
	9220	FDC USU Alloc Load	67					
561000			121,542					
562000	1000							
	1899	Other Outside Services	3,621					
563000			3,621					
564000								
565000								
	1001	Labor Straight Time Non-Union	51,279					
	1002	Lbr Straight Time Union	113					
	1003	Bonus/Commissions	147					
	1006	Labor Overtime Non-Union	72					
	1090	Incentive	(119)					
	1091	Severence	7,073					
	1099	Labor Other Materials Stores	1,460					
	1100 1101	Materials Stores	1					
	1101	Materials Furchased Storekeepr Materials Small Equip & Tools	518					
	1199	Other Materials	25					
	1200	Local Phone Service						
	1200	Long Distance Costs	254					
	1202	Cellular Phone Costs	373					
	1203	Pagers	130					
	1208	Voice Tech Hardware Purch	2					
	1212	Toll Free, Dedicated	456					
	1213	Toll Free, Switched	3					
	1217	Long Distance, Dedicated	85					
	1218	Long Distance, Switched	72					
	1225	TeleConferencing	267					
	1226	Local Exchange Carrier Circuit	15					
	1299	Other Communication Costs	(148)					
	1301	Software Costs/Maint/Licenses	25					
	1302	PC Supplies and Maintenance	3					
	1304	Comp Wrkstn Hardware/Supp/Main	63					
	1402	Maps Charts and Logs	1					
	1403	Office and Warehouse Supplies	452					
	1404	Postage and Delivery	159					
	1405	Utilities	18					
	1406	Janitorial Service	1,107					
	1410	Safety and Medical Supplies Printing Expenses	1					
	1411 1416	Economic Development Costs	165					
	1416	MEALS for Bus Mtg - 100%Deduct	87	<u></u>				
	1419	Other Office Expenses	258					
	1499	Air Transportation	421	<u> </u>				
	1601	Rental Car Expense	195					
	1602	Mileage Reimbursement	1,005					
	1603	Parking Fees	40					
	1604	MEALS - 50% Tax Deduct	798					
	1605	Lodging	562					
	1606	Entertainment	45					
	1607	Entertain Customers Europe	0					
	1698	Unused Airline Ticket Refunds	(1)					
	1699	Other Travel	32					
	1708	Education/Seminar/Training Exp	487					
	1800	Legal Fees	6,257					
	1801	Accounting Services	46					
	1809	Consulting Fees	544					
	1817	Temp Employee Services	100					
	1819	On-Line Service Fees	18					
	1824 1899	3rd Party Insurance Admin Other Outside Services	1 400					

· -

.....

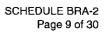
· ·--- .

· - · ____

.

	ry Report				ļ
ISINESS	_UNIT SJ	LP			
atemen	t of Alloc	ated Charges by Income State	ement Accounts b	v Resour	ce
		nded December 31, 2002	1	,	<u> </u>
	montais e			· · · · ·	
Ferc	GL	Resource			
Account	Resource	Description	Total		
1	2700	Vehicles Fuel	3		
	2799	Vehicles Other	0		
	3300	Interview Expenses	1		
	3301	Outplacement Services	0		
	3405	Ground Transportation	4		
	9004	Vehicle Loading	20		1
	9103	COMPENSATED ABSENCES-LABOR	6,884		1
	9112	Incentive Loading Non-Union	(512)		1
	9113	Incentive Loading- Union	0		1
	9200	FDC Load Corp Services	2		
	9201	FDC Load HR ESF	0		
	9202	FDC Load Telecom	0		1
	9203	FDC Load End User Support	2		
	9204	FDC Load Network Services	2		1
	9205	FDC Load IT Assets	1		
	9211	FDC ESF Alloc Load USU	22		
	9220	FDC USU Alloc Load	30		
500000					
566000			81,859		<u> </u>
	1407	Equipment & Storage Rent/Lease	2,650	- · · · ·	
	2704	Vehicles Rent and Leases	4		
567000			2,654		
	1001	Labor Straight Time Non-Union	3,387		
	9103	COMPENSATED ABSENCES-LABOR	434		
	9112	Incentive Loading Non-Union	(0)		
568000			3,821		
569000					
	1001	Labor Straight Time Non-Union	3,028		
	1202	Cellular Phone Costs	29		
	1419	MEALS for Bus Mtg - 100%Deduct	1		
	1499	Other Office Expenses	8		
	1499	Air Transportation	530		
	1601	Rental Car Expense	330		+
	1602		110		
		Mileage Reimbursement	· · · · ·		
· ···	1603	Parking Fees MEALS - 50% Tax Deduct	1 129		
	1604				
	1605	Lodging	239		
	1699	Other Travel	3		
	1815	Constr Fee/Contractor Pymts	52		
	2700	Vehicles Fuel	0		
	9103	COMPENSATED ABSENCES-LABOR	388		1
	9112	Incentive Loading Non-Union	(0)		1
570000			4,521		
	1001	Labor Straight Time Non-Union	1,274		
	1106	Purchase Land/Land Rights	2		
	1201	Long Distance Costs	(4)		
	1202	Cellular Phone Costs	13		
	1203	Pagers	0		
	1499	Other Office Expenses	6		† · · ·
	1601	Rental Car Expense	1		
	1602	Mileage Reimbursement	44		1
	1602	Parking Fees	1		•
	1603	MEALS - 50% Tax Deduct	20		
	1605	Lodging	8		
	1699	Other Travel	(1)		-
	1814	Tree Trimming Fees	17		<u> </u>
	9103	· · · · · · · · · · · · · · · · · · ·			-
		COMPENSATED ABSENCES-LABOR	163		-
	9112	Incentive Loading Non-Union	0		
571000			1,543		
572000					
	1001	Labor Straight Time Non-Union	2,235		
	1106	Purchase Land/Land Rights	186		
	1202	Cellular Phone Costs	12		
	1301	Software Costs/Maint/Licenses	1		
	1403	Office and Warehouse Supplies	611		1

. . .



Ferc GL Account Resour 1404 1405 1406 1406 1406 1406 1406 1406 1406 1406 1406 1406 1401 1419 1499 1600 1601 1602 1603 1604 1605 1699 1809 9103 9112 9211 9220 573000 1001 1002 1006 1201 1202 1301 1403 1404 1411 1419 1403 1404 1401 1411 1411 1419 1403 1404 1401 1411 1403 1404 1800 1605 1605 1699 1724 1800 1805 1817 1805 1906 27	ocated Charges by Income Stateme s ended December 31, 2002 Resource	ent Accounts by	
Pr the 12 months Ferc GL Account Resour 1404 1405 1406 1406 1406 1406 1406 1406 1407 1406 1408 1411 1419 1499 1600 1601 1602 1603 1604 1605 1699 1809 1899 9103 9112 9211 9220 573000 573000 1001 1002 1006 1201 1202 1301 1403 1404 1411 1419 1499 1601 1602 1602 1604 1605 1699 1724 1800 1805 1817 1805 1807 1906 2700 9004 9102 9103 9104 9113	s ended December 31, 2002 Resource ce Description Postage and Delivery Utilities Janitorial Service Office and Equip Repair/Maint Printing Expenses	Total	
Ferc GL Account Resour 1404 1405 1406 1406 1406 1406 1406 1406 1406 1406 1411 1419 1499 1600 1601 1602 1603 1604 1605 1699 1809 9103 9112 9211 9220 573000 1001 1002 1006 1201 1202 1301 1403 1404 1411 1419 1409 1601 1602 1604 1605 1699 1724 1800 1805 1817 1805 1899 1906 2700 9004 9102 9103 9104 9112 9113 9211 9220 580000 1000	Resource ce Description Postage and Delivery Utilities Janitorial Service Office and Equip Repair/Maint Printing Expenses Printing Expenses		
Account Resour 1404 1405 1404 1405 1406 1408 1411 1419 1419 1499 1600 1601 1602 1603 1604 1605 1699 1809 9112 9211 9220 573000 573000 1001 1002 1006 1201 1202 1301 1403 1404 1411 1419 1499 1601 1602 1002 1301 1003 1403 1404 1411 1419 1499 1602 1604 1605 1699 1724 1800 1805 1817 1809 1905 1906 2700 9004 9102 9103 9104 9112 9103 <t< th=""><th>ce Description Postage and Delivery Utilities Janitorial Service Office and Equip Repair/Maint Printing Expenses</th><th></th><th></th></t<>	ce Description Postage and Delivery Utilities Janitorial Service Office and Equip Repair/Maint Printing Expenses		
Account Resour 1404 1405 1404 1405 1406 1408 1411 1419 1419 1499 1600 1601 1602 1603 1604 1605 1699 1809 9112 9211 9220 573000 573000 1001 1002 1006 1201 1202 1301 1403 1404 1411 1419 1499 1601 1602 1002 1301 1003 1403 1404 1411 1419 1499 1601 1602 1604 1605 1699 1724 1805 1897 1906 2700 9004 9102 9103 9104 9112 9103 9104 9112 <t< th=""><th>ce Description Postage and Delivery Utilities Janitorial Service Office and Equip Repair/Maint Printing Expenses</th><th></th><th></th></t<>	ce Description Postage and Delivery Utilities Janitorial Service Office and Equip Repair/Maint Printing Expenses		
1404 1405 1406 1408 1411 1419 1419 1600 1601 1602 1603 1604 1605 1699 1809 9112 9211 9220 573000 1001 1002 1001 1002 1001 1002 1001 1002 1001 1002 1001 1002 1301 1403 1404 1411 1419 1403 1404 1411 1419 1403 1404 1411 1419 1499 1602 1604 1605 1699 1724 1805 1906	Postage and Delivery Utilities Janitorial Service Office and Equip Repair/Maint Printing Expenses		
1405 1406 1408 1411 1411 1411 1411 1411 1411 1411 1411 1411 1411 1419 1600 1601 1602 1603 1604 1605 1699 1809 9211 9220 573000 1001 1002 1001 1002 1006 1201 1202 1301 1403 1404 1411 1419 1403 1404 1411 1419 1403 1404 1411 1419 1403 1602 1603 1605 1606 1605 1605	Utilities Janitorial Service Office and Equip Repair/Maint Printing Expenses	40	1
1406 1408 1411 1411 1411 1411 1411 149 1600 1601 1602 1603 1604 1605 1699 9103 9112 9211 9220 573000 1001 1002 1006 1201 1202 1301 1403 1404 1411 1419 1403 1404 1411 1419 1403 1404 1411 1419 1499 1602 1604 1605 1699 1724 1805 1817 1899 1906 2700 9004 9102 9103 <	Utilities Janitorial Service Office and Equip Repair/Maint Printing Expenses		
1406 1408 1411 1411 1411 1411 1411 149 1600 1601 1602 1603 1604 1605 1699 9103 9112 9211 9220 573000 1001 1002 1006 1201 1202 1301 1403 1404 1411 1419 1403 1404 1411 1419 1403 1404 1411 1419 1499 1602 1604 1605 1699 1724 1805 1817 1899 1906 2700 9004 9102 9103 <	Office and Equip Repair/Maint Printing Expenses	142	
1411 1419 1499 1600 1601 1602 1603 1604 1605 1699 1809 1899 9103 9112 9211 9220 573000 1001 1002 1006 1201 1202 1301 1403 1404 1411 1499 1601 1602 1604 1605 1604 1605 1604 1605 1604 1605 1604 1605 1604 1605 1805 1806 1906 2700 9004 9102 9103 9104 9112 9113 9211	Printing Expenses	1,674	
1419 1499 1600 1601 1602 1603 1604 1605 1699 1899 9103 9112 9211 9220 573000 1001 1002 1006 1201 1202 1301 1404 1411 1419 1403 1602 1603 1604 1605 1602 1604 1605 1605 1606 1605 1606 1805 1817 1805 1805 1906 2700 9004 9102 9103 9104 9112 9113 9211 9220		156	
1499 1600 1601 1602 1603 1604 1605 1699 1899 9103 9112 9211 9220 573000 1001 1002 1006 1201 1202 1301 1403 1404 1411 1419 1605 1606 1201 1202 1301 1403 1404 1411 1419 1605 1606 1605 1606 1800 1805 1817 1806 1906 2700 9004 9102 9103 9104 9112 113 9211 9220	MEALS for Bus Mto - 100%Deduct	0	
1600 1601 1602 1603 1604 1605 1699 1809 9103 9112 9211 9220 573000 1001 1002 1006 1201 1202 1301 1403 1404 1411 1419 1403 1404 1411 1419 1403 1404 1411 1419 1403 1404 1411 1419 1409 1602 1604 1605 1699 1724 1805 1805 1906 2700 9004 9102 9103 9104 9113	in the second second	0	
1601 1602 1603 1604 1605 1699 1809 9103 9112 9211 9220 573000 1001 1002 1006 1201 1202 1301 1403 1404 1411 1419 1499 1602 1604 1605 1602 1604 1605 1699 1724 1805 1817 1805 1805 1906 2700 9004 9102 9103 9104 9112 9113 9211 9220 580000 1000 1000	Other Office Expenses	359	
1602 1603 1604 1605 1699 1809 9103 9112 9211 9220 573000 1001 1002 1006 1201 1202 1301 1403 1404 1411 1419 1403 1404 1411 1419 1403 1404 1411 1419 1499 1601 1602 1604 1605 1805 1817 1809 1905 1906 2700 9004 9102 9103 9104 9112 9113 9211 9220 580000	Air Transportation	11	
1603 1604 1605 1699 1809 1899 9103 9112 9211 920 573000 1001 1002 1006 1201 1202 1301 1403 1404 1411 1419 1499 1601 1602 1604 1805 1699 1724 1800 1805 1817 1899 1906 2700 9004 9102 9103 9104 9112 9113 9220 580000 1000 1000	Rental Car Expense	1	
1604 1605 1699 1899 9103 9112 9211 9220 573000 1001 1002 1006 1201 1202 1301 1403 1404 1411 1419 1499 1601 1602 1604 1605 1699 1724 1800 1805 1817 1805 1906 2700 9004 9102 9103 9104 9112 9113 9211 9220 580000 1000 1001	Mileage Reimbursement	68	
1605 1699 1809 9103 9112 9211 9220 573000 1001 1002 1006 1201 1202 1301 1403 1404 1411 1419 1499 1601 1602 1604 1605 1699 1724 1800 1805 1817 1899 1905 1906 2700 9004 9102 9103 9104 9112 9113 9211 9220 580000 1000 1001	Parking Fees	0	
1699 1809 1899 9103 9112 9211 9220 573000 1001 1002 1006 1201 1202 1301 1403 1404 1411 1419 1499 1601 1602 1604 1605 1699 1724 1800 1805 1817 1899 1905 1906 2700 9004 9102 9103 9104 9112 9113 9211 9220 580000 1000 1001	MEALS - 50% Tax Deduct	40	
1809 1899 9103 9112 9211 9220 573000 1001 1002 1006 1201 1202 1301 1403 1404 1411 1419 1499 1601 1602 1604 1605 1699 1724 1805 1899 1905 1906 2700 9004 9102 9103 9104 9112 9113 9211 9220 580000 1000 1000	Lodging	45	
1899 9103 9112 9211 9220 573000 1001 1002 1006 1201 1202 1301 1403 1404 1411 1419 1499 1601 1602 1604 1605 1699 1724 1800 1805 1817 1899 1906 2700 9004 9102 9103 9104 9112 9113 9211 9220 580000 580000	Other Travel		
9103 9112 9211 9220 573000 1001 1002 1006 1201 1202 1301 1403 1404 1411 1419 1499 1601 1602 1604 1805 1899 1906 2700 9004 9102 9103 9104 9112 9113 9220 580000 1000 1000	Consulting Fees	6	
9112 9211 9220 573000 1001 1002 1006 1201 1202 1301 1403 1404 1411 1419 1499 1601 1602 1604 1605 1699 1724 1805 1699 1724 1800 1805 1899 1906 2700 9004 9102 9103 9104 9112 9113 9211 9220 580000 1000 1000	Other Outside Services	5,057	
9211 9220 573000 1001 1002 1006 1201 1202 1301 1403 1404 1411 1419 1499 1601 1602 1604 1605 1604 1605 1604 1605 1604 1605 1604 1605 1604 1605 1604 1605 1604 1605 1604 1605 1604 1605 1906 2700 9004 9102 9103 9104 9112 9113 9211 9221 9220 580000 1000	COMPENSATED ABSENCES-LABOR	294	<u> </u>
9220 573000 1001 1002 1006 1201 1202 1301 1403 1404 1411 1419 1499 1601 1602 1604 1605 1699 1724 1800 1805 1817 1899 1905 1906 2700 9004 9102 9103 9104 9112 9113 9211 9220 580000 1000	FDC ESF Alloc Load USU		
573000 1001 1002 1006 1201 1202 1301 1403 1404 1411 1419 1499 1601 1602 1604 1605 1699 1724 1805 1817 1699 1905 1906 2700 9004 9102 9103 9104 9112 9113 92211 9220 580000 1000	FDC USU Alloc Load	86	
1001 1002 1006 1201 1202 1301 1403 1404 1411 1419 1499 1601 1602 1604 1605 1699 1724 1800 1805 1817 1699 1905 1906 2700 9004 9102 9103 9104 9112 9113 9221 9220 580000 1000			
1002 1006 1201 1202 1301 1403 1404 1411 1419 1499 1601 1602 1604 1605 1699 1724 1800 1805 1817 1899 1906 2700 9004 9102 9103 9104 9112 9113 92211 9220 580000 1000 1001	Labor Straight Time Man Union	11,094	
1006 1201 1202 1301 1403 1404 1411 1499 1601 1602 1604 1605 1699 1724 1805 1805 1805 1906 2700 9004 9102 9103 9104 9112 9113 9211 9220 580000 1000 1000	Labor Straight Time Non-Union	18,159	
1201 1202 1301 1403 1404 1411 1419 1601 1602 1604 1605 1609 1724 1805 1805 1805 1906 2700 9004 9102 9103 9104 9112 9113 9220 580000 1000 1000	Labor Overtime Non-Union		
1202 1301 1403 1404 1411 1419 1601 1602 1604 1605 1699 1724 1800 1805 1817 1699 1906 2700 9004 9102 9103 9104 9112 9113 9221 9220 580000 1000 1000	Long Distance Costs	53	
1301 1403 1404 1411 1419 1499 1601 1602 1604 1605 1699 1724 1800 1805 1817 1899 1905 1906 2700 9004 9102 9103 9104 9112 9113 9211 9220 580000 1000 1000	Cellular Phone Costs	137	
1403 1404 1411 1419 1499 1601 1602 1604 1605 1699 1724 1800 1805 1817 1899 1905 1906 2700 9004 9102 9103 9104 9112 9113 9211 9220 580000 1000	Software Costs/Maint/Licenses	3	
1404 1411 1419 1499 1601 1602 1604 1605 1699 1724 1800 1805 1805 1805 1805 1906 2700 9004 9102 9103 9104 9112 9113 9221 9220 580000 1000	Office and Warehouse Supplies	9	
1419 1499 1601 1602 1604 1605 1699 1724 1800 1805 1805 1805 1906 2700 9004 9102 9103 9104 9112 9113 9211 9220 580000 1000 1001	Postage and Delivery	14	
1499 1601 1602 1604 1605 1699 1724 1800 1805 1817 1899 1905 1906 2700 9004 9102 9103 9104 9112 9113 9211 9220 580000 1000 1000	Printing Expenses		
1601 1602 1604 1605 1699 1724 1800 1805 1817 1899 1905 1906 2700 9004 9102 9103 9104 9112 9113 9211 9220 580000 1000 1001	MEALS for Bus Mtg - 100%Deduct	5	
1602 1604 1605 1699 1724 1800 1805 1817 1899 1905 1906 2700 9004 9102 9103 9104 9112 9113 92210 580000 1000 1001	Other Office Expenses	28	
1604 1605 1699 1724 1800 1805 1817 1899 1905 1906 2700 9004 9102 9103 9104 9112 9113 9211 9220 580000 1000 1001	Rental Car Expense	60	
1605 1699 1724 1800 1805 1817 1899 1906 2700 9004 9102 9103 9104 9112 9113 9221 9220 580000 1000	Mileage Reimbursement	311	
1699 1724 1800 1805 1817 1699 1905 1906 2700 9004 9102 9103 9104 9112 9113 9220 580000 1000 1001	MEALS - 50% Tax Deduct	127	
1724 1800 1805 1817 1899 1905 1906 2700 9004 9102 9103 9104 9112 9113 9211 9220 580000 1000	Lodging	82	
1800 1805 1817 1899 1905 2700 9004 9102 9103 9104 9112 9113 9211 9220 580000 1000	Other Travel	2	
1805 1817 1699 1906 2700 9004 9102 9103 9104 9112 9113 9211 9220 580000 1000 1001	Relocation Expenses	80	
1817 1899 1905 1906 2700 9004 9102 9103 9104 9112 9113 9211 9220 580000 1000 1001	Legal Fees	927	
1899 1906 2700 9004 9102 9103 9104 9112 9113 9211 9220 580000 1000	Environmental Fees	7	
1905 1906 2700 9004 9102 9103 9104 9112 9113 9211 9220 580000 1000	Temp Employee Services	34	
1906 2700 9004 9102 9103 9104 9112 9113 9211 9220 580000 1000	Other Outside Services		
2700 9004 9102 9103 9104 9112 9113 9211 9220 580000 1000	Business Promotion	0	
9004 9102 9103 9104 9112 9113 9211 9220 580000 1000 1001	Promotional Entertainment	18	
9102 9103 9104 9112 9113 9211 9220 580000 1000 1001	Vehicles Fuel	- 4	
9103 9104 9112 9113 9211 9220 580000 1000 1001	Vehicle Loading	2	
9104 9112 9113 9211 9220 580000 1000 1000	Benefits Loading COMPENSATED ABSENCES-LABOR		
9112 9113 9211 9220 580000 1000 1001	COMPENSATED ABSENCES-LABOH	2,112	
9113 9211 9220 580000 1000 1001	Incentive Loading Non-Union	(243)	
9211 9220 580000 1000 1001	Incentive Loading-Union	(243)	<u> </u>
9220 580000 1000 1001	FDC ESF Alloc Load USU		
580000 1000 1001	FDC USU Alloc Load	- 7	· ·
1000		22,382	
1001	Labor Overtime Union	22,302	
	Labor Straight Time Non-Union	19,185	
1002		4,115	
1002		18	
1817	Lbr Straight Time Union	678	
9103	Lbr Straight Time Union Labor Callout Union	3,112	
9112	Lbr Straight Time Union Labor Callout Union Temp Employee Services	(0)	
9211	Lbr Straight Time Union Labor Callout Union Temp Employee Services COMPENSATED ABSENCES-LABOR		
9220	Lbr Straight Time Union Labor Callout Union Temp Employee Services	836	1

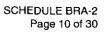
· - · ·

--- -

_



İ.



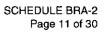
	ry Report		···· ·		
	UNIT SJ			-	L
		ated Charges by Income Staten	nent Accounts b	y Resour	<u>ce</u>
r the 12	months e	nded December 31, 2002			
Ferc	GL	Resource			
Account	Resource	Description	Total		
582000					
	1001	Labor Straight Time Non-Union	3,862		<u> </u>
	1201	Long Distance Costs	9		
	1202	Cellular Phone Costs	18		
	1602	Mileage Reimbursement	5		ļ
	1604	MEALS - 50% Tax Deduct	5		
	9103	COMPENSATED ABSENCES-LABOR	494		
583000			4,394		
	1404	Postage and Delivery	0		
	1815	Constr Fee/Contractor Pymts	23		
	1899	Other Outside Services	20		
584000			44		
585000					
	1000	Labor Overtime Union	93		
	1002	Lbr Straight Time Union	264		
	1101	Materials Purchased Storekeepr	2,732		1
	1199	Other Materials Cellular Phone Costs	140		
·	1202	Cellular Data Costs	<u>162</u>		
	1604	MEALS - 50% Tax Deduct	4		
	9004	Vehicle Loading	52		
	9103	COMPENSATED ABSENCES-LABOR			[··
	9113	Incentive Loading- Union	0		
586000			3,507		-
	1006	Labor Overtime Non-Union	24		
	1101	Materials Purchased Storekeepr	119		
	9103	COMPENSATED ABSENCES-LABOR	3		
587000			146		
	1000	Labor Overtime Union	96		·
	1001	Labor Straight Time Non-Union	174,656		
	1002	Lbr Straight Time Union	5,153		
	1003	Bonus/Commissions	1,453		
	1006	Labor Overtime Non-Union	1,942		
	1090	Incentive	(773)		
	1091	Severence	85,297		
	1096	Labor Callout Union	7		
	1097	Labor Callout Non-Union	47		
	1099	Labor Other	4,551	-	
	1100	Materials Stores			
	1101	Materials Purchased Storekeepr	785		ļ
	1106	Purchase Land/Land Rights	209		
	1199 1200	Other Materials			
	1200	Long Distance Costs	8,017		
	1207	Cellular Phone Costs	565		
	1202	Pagers	502		
· <u> </u>	1204	Phone System Maintenance	9.064		<u> </u>
	1207	Radio Equipment Maintenance	38		
	1208	Voice Tech Hardware Purch	1,105		
	1212	Toll Free, Dedicated	46,798		
	1213	Toll Free, Switched	190		
	1217	Long Distance, Dedicated	7,065		
	1218	Long Distance, Switched	4,458		
	1223	Voice Networking	2,815		
	1225	TeleConferencing	2,291		
	1226	Local Exchange Carrier Circuit	6,782		
	1299	Other Communication Costs	(1,105)		ļ
	1301	Software Costs/Maint/Licenses	468		ļ
	1302	PC Supplies and Maintenance	68		
	1304	Comp Wrkstn Hardware/Supp/Main	558		
	1399	Other IT Costs	198		
	1402	Maps Charts and Logs	1		ļ
	1403 1404	Office and Warehouse Supplies Postage and Delivery	437 552		

····· · ·



ļ

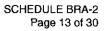
•



USINES	S_UNIT SJ	LP			
tatemer	nt of Alloc	ated Charges by Income State	ment Accounts b	y Resourd	ce
		nded December 31, 2002		-	
					<u> </u>
Ferc	GL	Resource			
Account	Resource	Description	Total		
	1406	Janitorial Service	0		
	1408	Office and Equip Repair/Maint	44		
	1410	Safety and Medical Supplies	4		
	1411	Printing Expenses Economic Development Costs	46,612		
	1410	MEALS for Bus Mtg - 100%Deduct	180		
	1420	Corporate Assoc Memberships	3		
	1499	Other Office Expenses	2,635		
	1600	Air Transportation	1,855		Ì
	1601	Rental Car Expense	771		
	1602	Mileage Reimbursement	2,202		
	1603	Parking Fees	82		
	1604	MEALS - 50% Tax Deduct	2,421		
	1605	Lodging Entertainment	2,146		
	1605	Entertain Customers Europe	109	· · ·	
	1698	Unused Airline Ticket Refunds	(11)		
	1699	Other Travel	214		
	1708	Education/Seminar/Training Exp	2,001		
	1800	Legal Fees	44,050		
	1801	Accounting Services	261		
	1808	Engineering Fees	27		
	1809	Consulting Fees	6,903		
	1810 1817	Benefit/Payroll Admin Fees	9,764		
	1819	Temp Employee Services	9,784		
	1821	Contr Payments - Labor	61		_
	1822	Contr Payments - Materials	44		
	1824	3rd Party Insurance Admin	4		
	1899	Other Outside Services	2,579		
	2700	Vehicles Fuel	13		
	2799	Vehicles Other	3		
	3300	Interview Expenses	200		
	3301	Outplacement Services	0		
	3302	Job Placement Advertising Search Firm Agency Fees	29		
	3399	Other Personnel Services	30		
	3405	Ground Transportation	50		
	9004	Vehicle Loading	370		
	9100	Payroll Taxes Loading	2		· · · ·
	9102	Benefits Loading	6		
	9103	COMPENSATED ABSENCES-LABOR	25,517		
	9104	COMPENSATED ABSENCES-BENEFITS	1		
	9106	P/R Tax Loading-Incent Non-Un	0		
	9112	Incentive Loading Non-Union Incentive Loading- Union	(3,692)		
	9113 9200	FDC Load Corp Services	139		
·····	9200	FDC Load Colp Services	21		1
	9202	FDC Load Telecom			1
	9203	FDC Load End User Support	50		
	9204	FDC Load Network Services	85		
	9205	FDC Load IT Assets	31		
	9211	FDC ESF Alloc Load USU	181		
	9220	FDC USU Alloc Load	251		
588000			513,972		
	1206	Commun Equip Rent and Leases	19		
	2704	Vehicles Rent and Leases	31		
589000	· · · · · · · · · · · · · · · · · · ·	· · · · · · · · · · · · · · · · · · ·	50		
590000					
	1002	Lbr Straight Time Union	1		
504000	9103	COMPENSATED ABSENCES-LABOR	0	<u></u>	
591000		Labor Straight Time Non-Union	3,242		
	1001	Cellular Phone Costs	3,242		

	ry Report				-
	S_UNIT SJ				
tatemen	it of Alloc	ated Charges by Income State	ment Accounts b	y Resour	ce
or the 12	months e	nded December 31, 2002			
	1				
Ferc	GL	Resource			
Account	Resource	Description	Total		
	1203	Pagers	40		
	1419	MEALS for Bus Mtg - 100%Deduct	1		
	1499	Other Office Expenses	4		
	1600	Air Transportation	339		
	1601	Rental Car Expense	54		··· ··
	1602	Mileage Reimbursement	125		
	1603	Parking Fees	3		
	1604	MEALS - 50% Tax Deduct	158		
	1605	Lodging	277		
	1699	Other Travel	3		
	1899	Other Outside Services	559		<u> </u>
	2700	Vehicles Fuel	0		
	9103	COMPENSATED ABSENCES-LABOR	415		
	9112	Incentive Loading Non-Union	34	ļ	ļ
592000			5,298		
	1001	Labor Straight Time Non-Union	6,119		
	1104	Materials Small Equip & Tools	15		
	1106	Purchase Land/Land Rights	131		
	1201	Long Distance Costs	(36)		
	1202	Cellular Phone Costs	100		
	1203	Pagers Office and Warehouse Supplies	(21)		
	1403	Other Office Expenses			
	1601	Rental Car Expense	41		
	1602	Mileage Reimbursement	304		
	1603	Parking Fees			
	1604	MEALS - 50% Tax Deduct	154		
	1605	Lodging	52		
	1699	Other Travel	(4)		
	1814	Tree Trimming Fees	2,612		
	1815	Constr Fee/Contractor Pymts	58		
	9103	COMPENSATED ABSENCES-LABOR	783		
	9112	Incentive Loading Non-Union	(0)		
593000	1		10,326		
	1200	Local Phone Service	3		
	1404	Postage and Delivery	(1)		
594000			2		
595000					
596000					
	1000	Labor Overtime Union	42		
· · •	1002	Lbr Straight Time Union	1,927		
	1101	Materials Purchased Storekeepr	287		[
	1821	Contr Payments - Labor	4,256		
	1822	Contr Payments - Materials	82		l
	9103	COMPENSATED ABSENCES-LABOR	252		
	9113	Incentive Loading- Union	4		
597000			6,850		
	1001	Labor Straight Time Non-Union	5,473		
	1101	Materials Purchased Storekeepr	130		
	1106	Purchase Land/Land Rights	4		
	1301	Software Costs/Maint/Licenses	8		
	1402	Maps Charts and Logs	23		
	1403	Office and Warehouse Supplies	63		
	1408	Office and Equip Repair/Maint	1,026		ļ
	1411	Printing Expenses	3		
	1419	MEALS for Bus Mtg - 100%Deduct	3	ļ	
	1499	Other Office Expenses	5	ļ	
	1600	Air Transportation	84	ļ	
	1601	Rental Car Expense	5		<u> </u>
	1602	Mileage Reimbursement	234	ļ	· · · ·
	1603 1604	Parking Fees	<u> </u>	l	
	1604	MEALS - 50% Tax Deduct	252		
	1699	Other Travel	8	1	1

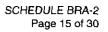




	1 AT ALLAS	ated Charge by Income States	iont Accounte b	W Recourse
or the 12	months e	ated Charges by Income Statem nded December 31, 2002	ient Accounts b	
				·····
Ferc	GL	Resource		
Account	Resource	Description	Total	······
Account	1809	Consulting Fees	45	
	1822	Contr Payments - Materials	1,470	
	1825	Contractor Payments-Equipment	8,922	
	9103	COMPENSATED ABSENCES-LABOR	701	
	9112	Incentive Loading Non-Union	9	
598000			18,563	
717000				
728000				
728001				
730100				· · · · ·
730200	F			
730300		<u> </u>		
735000				
736000		·····		<u> </u>
730000	r		i	
172000	1805	Environmental Fees		
750000			1	
752000		······································	· · ·	
752000		h		
754000	r			
755000				
	h	· · · · · · · · · · · · · · · · · · ·		
756000			· •• · ••	
757000	9112	Incentive Loading Non-Union	(4)	
759000		Incentive Loading Non-Onion	(1)	
			(1)	
760000				
760100	t			
761000		· · · · · · · · · · · · · · · · · · ·		· _ · · · · ·
763000				
764000	F			
765000	F			
766000	ł		-	
767000				
769000				
771000				
773000				
774000		<u> </u>	i	
775000				
776000				
783000				
785000				
789000				
791000				
800000				
800100				
801000				
803000		<u> </u>		
804000	+	<u> </u>	0	
805000	h			
805100	t			
805200		{		
		┣		
806000				
807000		├ ────		
808000	h	····-		
808100				
000000	I			
808200 810000	·	ļ		

USINESS	ry Report				
		ated Charges by Income Statem	ent Accounts b	y Resource	
or the 12	months e	nded December 31, 2002			
Ferc	GL	Resource			
Account	Resource	Description	Total		
812000			(20)		
	1001	Labor Straight Time Non-Union	(1)		
	9100	Payroll Taxes Loading Benefits Loading	(0)		
	9102 9103	COMPENSATED ABSENCES-LABOR	(0) (0)		
	9103	COMPENSATED ABSENCES-BANEFITS	(0)		
813000		COMPENSATED ADDENDED DENETTIO	(8)		
814000		·			
815000	<u> </u>				
		· ···			
816000					
817000					
818000					
819000					
820000				·	
821000					
823000		ļ			
824000					
826000					
830000					
831000					
832000					
833000					
834000					
835000		······			
836000					
837000				·	
850000	<u> </u>				
851000					
852000					
853000					
854000					
855000					
856000					
857000					
858000					
	1001	Labor Straight Time Non-Union	220		
	1203	Pagers	11		
	1404	Postage and Delivery	3		
	9103	COMPENSATED ABSENCES-LABOR	28		
050000	9112	Incentive Loading Non-Union	0	<u> </u>	
859000	[262		
860000				<u>}</u>	
861000		· · · · · · · · · · · · · · · · · · ·			
862000		<u> </u>			
863000					
864000					
	9004	Vehicle Loading	10		
865000		ļ	10		
866000					
867000					
868000					
	1001	Labor Straight Time Non-Union	4,147		
	1006	Labor Overtime Non-Union	18		
	1104	Materials Small Equip & Tools	2		
	1199	Other Materials	46		
	1201	Long Distance Costs	1		
	1202	Cellular Phone Costs	10		
	1301	Software Costs/Maint/Licenses	0		





-	ry Report				ļ
	S_UNIT SJ				
tatemen	t of Alloc	ated Charges by Income State	ement Accounts b	y Resour	ce
or the 12	months e	nded December 31, 2002			
	1				
Ferc	GL	Resource			
Account	Resource	Description	Total	. <u> </u>	
Account	1403				
	1403	Office and Warehouse Supplies	21		
	6	Postage and Delivery	2	<u> </u>	-
	1405	Utilities	6		
	1406	Janitorial Service	2		ļ
	1409	Security Expenses	1		<u> </u>
	1411	Printing Expenses	314		ļ
	1419	MEALS for Bus Mtg - 100%Deduct	1		-
	1499	Other Office Expenses	41		
	1600	Air Transportation	34		
	1601	Rental Car Expense	13		
	1602	Mileage Reimbursement	239		
	1603	Parking Fees	2		
	1604	MEALS - 50% Tax Deduct	86		
	1605	Lodging .	86		
	1699	Other Travel	5		
	1708	Education/Seminar/Training Exp	34		
	1724	Relocation Expenses	6		
	1800	Legal Fees	19		
	1808	Engineering Fees	15		
	1817	Temp Employee Services	3		
	1899	Other Outside Services	Ō		1
	1905	Business Promotion	0	-	
	2700	Vehicles Fuel	1		
	9004	Vehicle Loading	0		
	9103	COMPENSATED ABSENCES-LABOR	524		
	9112	Incentive Loading Non-Union	42		
	9211	FDC ESF Alloc Load USU	4		
	9220	FDC USU Alloc Load	6		
870000			5,736		
	1408	Office and Equip Repair/Maint	3,738		h .
	1499	Other Office Expenses	0		
	1600	Air Transportation	5		
	1601	Rental Car Expense			
	1602	Mileage Reimbursement	1		
	1602	Parking Fees	0	· <u> </u>	
	-				
	1604	MEALS - 50% Tax Deduct	1		
	1605	Lodging	2		
871000			13		
872000					
873000					1
	1001	Labor Straight Time Non-Union	2		
	1104	Materials Small Equip & Tools	0		
	1199	Other Materials	13		
	1404	Postage and Delivery	0		1
	1419	MEALS for Bus Mtg - 100%Deduct	1		
	1604	MEALS - 50% Tax Deduct			
	1899	Other Outside Services	20	·	
	9004	Vehicle Loading	0		
	9103	COMPENSATED ABSENCES-LABOR	0		
	9211	FDC ESF Alloc Load USU	0		
	9220	FDC USU Alloc Load	0		
874000			· · · · · · · · · · · · · · · · · · ·		
			37		
875000					
876000					
877000					
	1230	Cellular Data Costs	0	_	
878000			0		
2,0000	1006	Labor Overtime Non-Union	2	·	
	1094	Labor Standby Union			
	1094	Labor Standby Onion			
		Materials Small Equip & Tools	3	·	
	1104	COMPENSATED ABSENCES-LABOR	2		
	9103	COMPENSATED ABSENCES-LABOH	0 16	ļ	

. .--

-

.

	S_UNIT SJ			_ !
		ated Charges by Income State	ment Accounts by Resou	rce
For the 12	2 months e	nded December 31, 2002		
Ferc	GL	Resource		
Account	Resource	Description	Total	
	(None)	(None)	20	
	1000	Labor Overtime Union	11	
	1001	Labor Straight Time Non-Union	21,870	
	1002	Lbr Straight Time Union	252	
	1003	Bonus/Commissions	124	-
	1006	Labor Overtime Non-Union	256	-1
	1090	Incentive	(80)	
	1091	Severence	12,853	
	1096	Labor Callout Union	1	
	1097	Labor Callout Non-Union	5	
	1099	Labor Other	456	
	1100	Materials Stores	2	
	1101	Materials Purchased Storekeepr	1	
	1109	Purchase Other Assets	10	
•••••	1199	Other Materials	5	
	1200	Local Phone Service	23	
	1201	Long Distance Costs	792	
	1202	Cellular Phone Costs	34	
	1203	Pagers		<u> </u>
•	1204	Phone System Maintenance	880	
	1208	Voice Tech Hardware Purch Toll Free, Dedicated	109	
	1212	Toll Free, Switched	4,588	
	1213	Long Distance, Dedicated	692	
	1218	Long Distance, Switched	423	
	1223	Voice Networking	275	
	1225	TeleConferencing	177	
	1226	Local Exchange Carrier Circuit	664	-
	1299	Other Communication Costs	(104)	
	1301	Software Costs/Maint/Licenses	69	
	1302	PC Supplies and Maintenance	7	
	1304	Comp Wrkstn Hardware/Supp/Main	78	
	1399	Other IT Costs	20	
	1402	Maps Charts and Logs	1	
	1403	Office and Warehouse Supplies	23	
	1404	Postage and Delivery	114	
	1405	Utilities	1	-
	1406	Janitorial Service	0	
	1408	Office and Equip Repair/Maint	3	
	1410	Safety and Medical Supplies	11	
	1411	Printing Expenses	4,506	
	1416	Economic Development Costs	39	
	1419	MEALS for Bus Mtg - 100%Deduct	83	
	1420	Corporate Assoc Memberships	0	
	1499	Other Office Expenses	276	
	1600	Air Transportation	253	
	1601	Rental Car Expense	124	
	1602	Mileage Reimbursement	568	<u> </u>
	1603	Parking Fees	11	
	1604 1605	MEALS - 50% Tax Deduct	415	
	1605	Entertainment	610	
	1607	Entertain Customers Europe	40	
	1698	Unused Airline Ticket Refunds		
	1699	Other Travel	(2)	
	1701	Uniforms	2	
	1708	Education/Seminar/Training Exp	339	
	1800	Legal Fees	5,248	
	1801	Accounting Services	53	
	1808	Engineering Fees	3	
	1809	Consulting Fees	908	
	1810	Benefit/Payroll Admin Fees	8	
	1817	Temp Employee Services	1,005	+
	· · · · · · · · · · · · · · · · · · ·			

· ---

	<u>UNIT SJ</u>			<u> </u>	
		ated Charges by Income Statem	ent Accounts b	y Resour	ce
or the 12	months e	nded December 31, 2002		ļ	
Ferc	GL	Resource			
Account	Resource	Description	Total		
	1899	Other Outside Services	453		
	2700	Vehicles Fuel		<u> </u>	
	2703	Vehicles Licensing	1		
	2799 3300	Vehicles Other	0	[
	3300	Outplacement Services	<u>19</u> 0		
	3302	Job Placement Advertising	3		<u> </u>
	3307	Search Firm Agency Fees	3		
	3405	Ground Transportation	5		
	9004	Vehicle Loading	191		
	9100	Payroll Taxes Loading	0		
	9102	Benefits Loading	0		
	9103	COMPENSATED ABSENCES-LABOR	3,297		
	9104	COMPENSATED ABSENCES-BENEFITS	0		
	9106	P/R Tax Loading-Incent Non-Un	0		
	9112	Incentive Loading Non-Union	(161)		
	9113	Incentive Loading- Union	0		
	9200	FDC Load Corp Services	14	ļ	[
	9201 9202	FDC Load HH ESF	2		
	9202	FDC Load Telecom	5		· · ·
	9203	FDC Load Network Services		· · · ·	
	9205	FDC Load IT Assets	3	· ·	
	9211	FDC ESF Alloc Load USU	40		
	9220	FDC USU Alloc Load	55		
880000	· · ·	·····	63,209		
	1206	Commun Equip Rent and Leases	2	····	
	1407	Equipment & Storage Rent/Lease	69	· · · · · · · · · · · · · · · · · · ·	
	2704	Vehicles Rent and Leases	12		
881000	-		83		
885000				c.	
	1002	Lbr Straight Time Union	0		
	1604	MEALS - 50% Tax Deduct	0		
	9103	COMPENSATED ABSENCES-LABOR	0		· · · · · · · · · · · · · · · · · · ·
886000			0		
	1001	Labor Straight Time Non-Union	284	·	
	1109	Purchase Other Assets	1		
	1200	Local Phone Service	0		
	1201	Long Distance Costs	2	<u>_</u>	
	1202	Cellular Phone Costs	3		
	1403	Office and Warehouse Supplies	0		
	1404	Postage and Delivery	0		
	1499	Other Office Expenses	2		
	1600 1602	Air Transportation Mileage Reimbursement	6 28		
	1602	Parking Fees	28		
	1604	MEALS - 50% Tax Deduct	5		
	1605	Lodging			
	1699	Other Travel	0		
	1708	Education/Seminar/Training Exp	4	······································	
	1899	Other Outside Services	5		
	2799	Vehicles Other	0		
	9103	COMPENSATED ABSENCES-LABOR	36		
	9112	Incentive Loading Non-Union	0		
887000			390		
888000					
	1000	Labor Overtime Union	5		
_	1001	Labor Straight Time Non-Union	840		
	1002	Lbr Straight Time Union	186		
	1006	Labor Overtime Non-Union	60		
	1096	Labor Callout Union	1		
	1097	Labor Callout Non-Union	1		
	1099	Labor Other	0		

- -

	S_UNIT SJ				
		ated Charges by Income Staten	nent Accounts by	Resource	
		nded December 31, 2002	_		-
	1		i		
Ferc	GL	Resource			
Account	Resource	Description	Total		
	1201	Long Distance Costs	0		
	1404	Postage and Delivery	0		
	1499	Other Office Expenses	0		
	1602	Mileage Reimbursement	1		
	1604	MEALS - 50% Tax Deduct	38		
	1605	Lodging Vehicles Fuel	90		
	2799	Vehicles Other	0		
· ·	9004	Vehicle Loading	398		
	9103	COMPENSATED ABSENCES-LABOR	140		
-	9112	Incentive Loading Non-Union	(6)		
	9113	Incentive Loading- Union	0		
_	9211	FDC ESF Alloc Load USU	8		
	9220	FDC USU Alloc Load	12		
889000			1,780		
	1000	Labor Overtime Union	9		
	1001	Labor Straight Time Non-Union	690		
	1002	Lbr Straight Time Union	256		
	1006	Labor Overtime Non-Union	6		
	1099	Materials Purchased Storekeepr	29		
	1199	Other Materials	1		
	1499	Other Office Expenses	0		
	1602	Mileage Reimbursement	1		
	1604	MEALS - 50% Tax Deduct	23		
	1605	Lodging	32		
	2703	Vehicles Licensing	0		
	2799	Vehicles Other	0		
	9004	Vehicle Loading	321		
	9103	COMPENSATED ABSENCES-LABOR	123		
	9112 9113	Incentive Loading Non-Union	(20)		
	9211	FDC ESF Alloc Load USU	2		_
	9220	FDC USU Alloc Load	3		
890000			1,477		
	1000	Labor Overtime Union			
	1001	Labor Straight Time Non-Union	389		
	1002	Lbr Straight Time Union	114		_
	1006	Labor Overtime Non-Union	6		_
-	1099	Labor Other	0		_
	1101	Materials Purchased Storekeepr	5		
	1104	Materials Small Equip & Tools	11		
	1406	Janitorial Service	0		
	1602	Mileage Reimbursement MEALS - 50% Tax Deduct	0		
-,	1605	Lodging	6		
	1899	Other Outside Services	28	· ·	
	9004	Vehicle Loading	110	· · _	
	9103	COMPENSATED ABSENCES-LABOR	66		
	9112	Incentive Loading Non-Union	(8)		
_	9113	Incentive Loading- Union	0		
	9211	FDC ESF Alloc Load USU	3		
	9220	FDC USU Alloc Load	5		
891000			749		
892000					
	1000	Labor Overtime Union	1		
	1001	Labor Straight Time Non-Union	3,589		
	1002	Lbr Straight Time Union			
	1006	Labor Overtime Non-Union	48		
	11096	Materials Purchased Storekeepr	87		
_	1199	Other Materials	827		
	1201	Long Distance Costs	0		
_	1202	Cellular Phone Costs	92		

_ - · ·

JSINES:	S_UNIT SJ	LP)	ļ ļ
		ated Charges by Income State	ment Accounts b	v Resource
		nded December 31, 2002		
	i montino e			· · · · · · · · · · · · · · · · · · ·
F a				
Ferc	GL	Resource		
Account	Resource	Description	Total	
	1203	Pagers	8	· · · · · · · · · · · · · · · · · · ·
	1402	Maps Charts and Logs Office and Warehouse Supplies	10	·
	1403	Postage and Delivery	1	
	1404	Utilities	132	
	1406	Janitorial Service	61	
	1409	Security Expenses	2	
	1410	Safety and Medical Supplies	5	
	1419	MEALS for Bus Mtg - 100%Deduct	11	
	1499	Other Office Expenses	42	
	1600	Air Transportation	17	· · · · · · · · · · · · · · · · · · ·
	1601	Rental Car Expense	14	
	1602	Mileage Reimbursement	21	
	1603	Parking Fees	1	
	1604	MEALS - 50% Tax Deduct	31	
	1605	Lodging	60	<u> </u>
	1699	Other Travel	2	
	1708	Education/Seminar/Training Exp	12	
	1805	Environmental Fees Constr Fee/Contractor Pymts	23	···
	1815 1899	Other Outside Services	139	
	2700	Vehicles Fuel	1 1	
	2701	Vehicle Maint & Repr-Materials	1	
	2703	Vehicles Licensing	0	
	2706	Vehicle Maint & Repair - Labor	2	
	3405	Ground Transportation	0	· · · · · · · · · · · · · · · · · · ·
	9004	Vehicle Loading	448	
	9103	COMPENSATED ABSENCES-LABOR	365	
	9112	Incentive Loading Non-Union	143	
	9113	Incentive Loading- Union	0	
	9211	FDC ESF Alloc Load USU	1	
	9220	FDC USU Alloc Load	1	
893000	/		6,310	
	1301	Software Costs/Maint/Licenses	1	
	1403	Office and Warehouse Supplies	6	· · · · · · · · · · · · · · · · · · ·
	1404	Postage and Delivery	1	
	1405	Utilities	(59)	
	1406	Janitorial Service	2	
	1408	Office and Equip Repair/Maint	97	
	1499	Other Office Expenses MEALS - 50% Tax Deduct	1	· · · _
	1809	Consulting Fees	4	·
	1899	Other Outside Services	1	
894000		Other Odiblide Berrises	56	
895000	1001	Labor Straight Time Non-Union	1,624	
	1006	Labor Overtime Non-Union	29	
	1201	Long Distance Costs	51	
	1202	Cellular Phone Costs	141	
	1203	Pagers	118	· · · · · · · · · · · · · · · · · · ·
	1403	Office and Warehouse Supplies	5	
	1404	Postage and Delivery	14	
	1411	Printing Expenses	254	
	1419	MEALS for Bus Mtg - 100%Deduct	350	
	1499	Other Office Expenses	856	
	1600	Air Transportation	380	
	1601	Rental Car Expense	150	
	1602	Mileage Reimbursement	823	
	1603	Parking Fees	15	
	1604	MEALS - 50% Tax Deduct	837	
	1605	Lodging	1,192	
	1606	Entertainment	247	
	1699 1708	Other Travel Education/Seminar/Training Exp	1,217	

.

	S_UNIT SJ			
atemer	nt of Alloc	ated Charges by Income Staten	nent Accounts by	Resource
		nded December 31, 2002	[_]	
Ferc	GL	Resource		
Account	Resource	Description	Total	
	1800	Legal Fees	409	
	1809	Consulting Fees	9,264	
	1817	Temp Employee Services	3,679	
	1821	Contr Payments - Labor	7,942	
	1899	Other Outside Services	1,939	
	1906	Promotional Entertainment	180	
	9103	COMPENSATED ABSENCES-LABOR	5,843	
	9112	Incentive Loading Non-Union	(23)	
•	9211	FDC ESF Alloc Load USU	55	
	9220	FDC USU Alloc Load	75	
901000	,		37,693	
	1001	Labor Straight Time Non-Union	1,692	
	1002	Lbr Straight Time Union	215	
	1101	Materials Purchased Storekeepr	0	
	1199	Other Materials	5	
	1202	Cellular Phone Costs	0	
	1230	Cellular Data Costs	4	
	1299	Other Communication Costs Postage and Delivery	0	_
	1404	Utilities	2	
	1405	Safety and Medical Supplies	21	
	1410	Other Office Expenses	73	
	1600	Air Transportation		
	1601	Rental Car Expense	33	
	1602	Mileage Reimbursement	15	
	1603	Parking Fees	6	
	1604	MEALS - 50% Tax Deduct	17	
	1605	Lodging	93	
	1899	Other Outside Services	90	
	9004	Vehicle Loading	0	
	9103	COMPENSATED ABSENCES-LABOR	248	
	9112	Incentive Loading Non-Union	(0)	
	9113	Incentive Loading- Union		
	9211 9220	FDC ESF Alloc Load USU FDC USU Alloc Load	7	
000000	f	FDC 030 Alloc Load	10	
902000	1000	Labor Overtime Union	2,600	
	1000	Labor Straight Time Non-Union	286,972	
<u> </u>	1002	Lbr Straight Time Union	72,129	
	1002	Bonus/Commissions	102	
	1006	Labor Overtime Non-Union	18,868	
	1094	Labor Standby Union	95	
	1095	Labor Standby Non-Union	17	
	1096	Labor Callout Union	23	
	1097	Labor Callout Non-Union	423	
	1099	Labor Other	1,320	
	1101	Materials Purchased Storekeepr	46	
	1199	Other Materials		
	1201	Long Distance Costs Cellular Phone Costs	98	
	1202	Pagers	227	
	1203	Voice Tech Hardware Purch	311	·
	1208	Long Distance, Switched	7	
	1299	Other Communication Costs	264	
	1301	Software Costs/Maint/Licenses	(694)	
	1302	PC Supplies and Maintenance	27	
	1403	Office and Warehouse Supplies	2,083	
•	1404	Postage and Delivery	226,346	
	1408	Office and Equip Repair/Maint	3,725	
	1411	Printing Expenses	316	
	1412	Cash Over and Short	36	
	1419	MEALS for Bus Mtg - 100%Deduct	402	
	1499	Other Office Expenses	3,256	

.

.

.

.

SCHEDULE BRA-2 Page 21 of 30

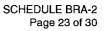
SUSINESS	S_UNIT SJ	LP			
		ated Charges by Income State	ment Accounte h	W Recours	
		nded December 31, 2002	inent Accounts b	y nesour	
	monuis e	inded December 31, 2002			
F		<u> </u>			
Ferc	GL	Resource			
Account	Resource	Description	Totai		
	1601	Rental Car Expense	650		ļ
	1602	Mileage Reimbursement	1,456		
	1603	Parking Fees MEALS - 50% Tax Deduct	37		
	1604 1605	Lodging	2,037		
	1606	Entertainment	3,351		
	1699	Other Travel	62		
	1708	Education/Seminar/Training Exp	391		·
	1809	Consulting Fees	1,299	·	
	1810	Benefit/Payroll Admin Fees	280		
	1812	Management Fees	738		
	1813	Collection Agency Fees	68,930		
	1815	Constr Fee/Contractor Pymts	133		
	1817	Temp Employee Services	16,396		
	1819	On-Line Service Fees	6		
	1820	Agent Fees/Agent Commissions	(11,395)		
	1821	Contr Payments - Labor	21,215		
	1899	Other Outside Services	13,064		
	2700	Vehicles Fuel	42		
	2701	Vehicle Maint & Repr-Materials	2		
	3307	Search Firm Agency Fees	130		
	3399 3405	Other Personnel Services Ground Transportation	0		
	9103	COMPENSATED ABSENCES-LABOR	51,185		
	9112	Incentive Loading Non-Union	(2,675)		
	9113	Incentive Loading-Union	75	· · ·	
	9211	FDC ESF Alloc Load USU	165		
	9220	FDC USU Alloc Load	227		•
903000			791,835		
	2300	Uncollectible Amounts	(100)		
	9100	Payroll Taxes Loading	0	· · · · ·	
	9102	Benefits Loading	0		
	9103	COMPENSATED ABSENCES-LABOR	0		
	9104	COMPENSATED ABSENCES-BENEFITS	0		
	9106	P/R Tax Loading-Incent Non-Un	(0)		
	9112	Incentive Loading Non-Union	(0)		
904000			(100)		_
	1201	Long Distance Costs	3		
905000			3		
	1000	Labor Overtime Union	90		
	1001	Labor Straight Time Non-Union	43,995		
	1002	Lbr Straight Time Union	2,162		
	1003	Bonus/Commissions	1		
	1006	Labor Overtime Non-Union	828		
	1094	Labor Standby Union	7		
	1095	Labor Standby Non-Union	51		
	1096 1097	Labor Callout Union Labor Callout Non-Union	11		
	1099	Labor Other	216 30		
	1199	Other Materials	2		
	1201	Long Distance Costs	34		
	1202	Cellular Phone Costs	123		
	1203	Pagers	128		
	1299	Other Communication Costs	34		
	1403	Office and Warehouse Supplies	2		
	1404	Postage and Delivery	24		
	1411	Printing Expenses	125		
	1419	MEALS for Bus Mtg - 100%Deduct	1,209		
	1499	Other Office Expenses	958		
	1600	Air Transportation	41		
	1601	Rental Car Expense	89		
	1602	Mileage Reimbursement	641		
T	1603	Parking Fees	4		

-

- ---

JSINESS	S_UNIT SJ	LP			
		ated Charges by Income Staten	nent Accounts b	y Resourc	e
or the 12	months e	nded December 31, 2002			
	GL	Passures			
Ferc Account	Resource	Resource Description	Total		
ACCOUNT	1605		774		
	1606	Entertainment	90		
	1699	Other Travel	8		
	1708	Education/Seminar/Training Exp	281		
	1809	Consulting Fees	1,954		
	1817	Temp Employee Services	16		
	2700	Vehicles Fuel	11		
	9103	COMPENSATED ABSENCES-LABOR	6,454		
	9112	Incentive Loading Non-Union	(459)		
	9113 9211	Incentive Loading- Union	0		
	9220	FDC USU Alloc Load	0		
907000			60,557		
908000					
00000	1000	Labor Overtime Union	14		
	1001	Labor Straight Time Non-Union	11,776		
	1002	Lbr Straight Time Union	179		
	1006	Labor Overtime Non-Union	635		
	1099	Labor Other	55		
	1199	Other Materials	108		
	1201	Long Distance Costs	22		
	1202	Cellular Phone Costs	25		
	1215 1404	Directory Listings Postage and Delivery	20,175		
	1409	Security Expenses	14	• • •	
	1411	Printing Expenses	42		
	1419	MEALS for Bus Mtg - 100%Deduct	5		
	1499	Other Office Expenses	15		
	1601	Rental Car Expense	2		
	1602	Mileage Reimbursement	29		
	1603	Parking Fees	3		
	1604	MEALS - 50% Tax Deduct	118		
	1605	Lodging	70		
	1606	Entertainment Other Travel	151		
	1699 1708	Other Travel Education/Seminar/Training Exp	153		
• •	1817	Temp Employee Services	5		
· · ·	1899	Other Outside Services	15,896		
	1900	Magaz/Newspaper/Yellow Pg Ads	16,589		
	1903	Handouts/Brochures/Collateral	16,709		
	1905	Business Promotion	651		
	1906	Promotional Entertainment	98		
	1999	Other Advertising & Promo	9		
	2700		0		
	9103 9112	COMPENSATED ABSENCES-LABOR Incentive Loading Non-Union	1,734		
	9113	Incentive Loading- Union	0		
909000		internet induced ground in	85,164		
	1001	Labor Straight Time Non-Union	8,234		
	1006	Labor Overtime Non-Union	501		
	1095	Labor Standby Non-Union	14		
	1097	Labor Callout Non-Union	53		
	1099	Labor Other	7		
	1201	Long Distance Costs	13		
	1202	Cellular Phone Costs	21	<u> </u>	
	1203	Pagers			
	1404	Postage and Delivery	1		
	1411	Printing Expenses	174		
	1419 1499	MEALS for Bus Mtg - 100%Deduct Other Office Expenses	220		
	1601	Rental Car Expense	181		
	1602	Mileage Reimbursement	164		1
	1603	Parking Fees		t	1





--- -

OONLOC	S_UNIT SJ	LP		1
tatemen	t of Alloc	ated Charges by Income Staten	nent Accounts by	y Resource
		nded December 31, 2002		
Ferc	GL	Resource		
Account	Resource	Description	Total	
	1605	Lodging	602	
	1606	Entertainment	1	
	1699	Other Travel	7	
	1708	Education/Seminar/Training Exp	3	
	2700	Vehicles Fuel	22	
	9103	COMPENSATED ABSENCES-LABOR		
910000			11,947	
	1001	Labor Straight Time Non-Union	6,359	
	1006	Labor Overtime Non-Union	6	
<u> </u>	1201	Long Distance Costs	12	
	1202	Cellular Phone Costs Pagers		
	1203	Cellular Data Costs	97	
	1411	Printing Expenses	101	
	1419	MEALS for Bus Mtg - 100%Deduct	4	
	1499	Other Office Expenses		
	1602	Miteage Reimbursement	366	
	1604	MEALS - 50% Tax Deduct	84	
	1605	Lodging	32	
	1606	Entertainment	56	
	1809	Consulting Fees	(6,250)	
	1899	Other Outside Services	(4)	
	9103	COMPENSATED ABSENCES-LABOR	888	
	9211	FDC ESF Alloc Load USU	0	
	9220	FDC USU Alloc Load	0	
911000			1,781	
	1001	Labor Straight Time Non-Union	12,485	
	1201	Long Distance Costs	93	
	1202	Cellular Phone Costs	2	
	1203	Pagers		
	1230	Cellular Data Costs Software Costs/Maint/Licenses	3,826	
	1301 1403	Office and Warehouse Supplies	59 17	
	1403	Postage and Delivery	160	
	1411	Printing Expenses	10	
	1419	MEALS for Bus Mtg - 100%Deduct	56	
	1499	Other Office Expenses	2,624	
	1600	Air Transportation	471	
	1601	Rental Car Expense	173	
	1602	Mileage Reimbursement	164	
	1603	Parking Fees	25	
	1604	MEALS - 50% Tax Deduct	125	
	1605	Lodging	1,162	
	1606	Entertainment	137	
	1699	Other Travel	30	
	1899	Other Outside Services	3,429	
	2700	Vehicles Fuel	5	
	3405	Ground Transportation	0	
	9103	COMPENSATED ABSENCES-LABOR	1,840	
	9112	Incentive Loading Non-Union	(8,883)	
912000			18,120	
	1001	Labor Straight Time Non-Union	360	
	1215	Directory Listings	6,408	
	1403	Office and Warehouse Supplies		
	1411	Printing Expenses		
	1604	MEALS - 50% Tax Deduct	7	
	1899	Other Outside Services	4,804	
	1900	Magaz/Newspaper/Yellow Pg_Ads Handouts/Brochures/Collateral	5,676	
	1903 1904	Business Gifts	3,461	
	1904	Business Onits Business Promotion	2,326	
	1905	Promotional Entertainment	8,845	
	1907	Internet Advertising	96	
	1908	Trade Show/Customer Event Fees	2,100	

	V Report				
		ated Charges by Income State	ment Accounts h	N Resource)
		nded December 31, 2002	inent Accounts L		
Ferc	GL	Resource			
Account	Resource	Description	Total		
	1999	Other Advertising & Promo	1,290	· · ·	
	9103	COMPENSATED ABSENCES-LABOR	46		
	9112	Incentive Loading Non-Union	(3)	_	
913000			37,127		
	1000	Labor Overtime Union	93	·	
	1001	Labor Straight Time Non-Union	65,924	· · · · ·	
	1002	Lbr Straight Time Union	233		
	1006	Labor Overtime Non-Union	108		
	1200	Local Phone Service	0		
	1201	Long Distance Costs	51		
	1202	Cellular Phone Costs	41		
	1203	Pagers Cellular Data Costs	<u>56</u> 663		
	1403	Office and Warehouse Supplies	003		
	1403	Postage and Delivery		·· ·· ·-	····
	1411	Printing Expenses	42		
	1419	MEALS for Bus Mtg - 100%Deduct	138		
_	1499	Other Office Expenses	465		
	1600	Air Transportation	692		
	1601	Rental Car Expense	215		
	1602	Mileage Reimbursement	649		
	1603	Parking Fees	69		
	1604	MEALS - 50% Tax Deduct	494		
	1605	Lodging	711		
	1606	Entertainment			
	1699	Other Travel	35		
	1708 1800	Education/Seminar/Training Exp Legal Fees	1,261		
	1808	Engineering Fees	539		
	1809	Consulting Fees	664		
	1899	Other Outside Services	16,257		
	2700	Vehicles Fuel	4		
	3405	Ground Transportation	1		
_	9103	COMPENSATED ABSENCES-LABOR	8,860		
	9112	Incentive Loading Non-Union	9,589		
	9113	Incentive Loading- Union	0		
	9200	FDC Load Corp Services	4		
	9201	FDC Load HR ESF	1		
	9202	FDC Load Telecom	0		
	9204 9205	FDC Load Network Services	2		
	9200	FDC LOAD IT ASSES	1		
916000	1000	Labor Quadima Union	109,251		
	1000 1001	Labor Overtime Union Labor Straight Time Non-Union	234		
	1002	Labor Straight Time Union	2,034,093		
	1002	Bonus/Commissions	6,326		
	1006	Labor Overtime Non-Union	11,741		
	1090	Incentive	23,582		
	1091	Severence	271,826		
	1098	Payroll Other	6,314		
	1099	Labor Other	(9,548)		
	9100	Payroll Taxes Loading	4		
	9102	Benefits Loading	10		
	9103	COMPENSATED ABSENCES-LABOR	265,449		
	9104	COMPENSATED ABSENCES-BENEFITS	3		
	9112	Incentive Loading Non-Union	96,774		
	9113	Incentive Loading- Union	3		
920000			2,779,332		
	1200	Local Phone Service	12,118		
	1201	Long Distance Costs	10,045		
	1202	Cellular Phone Costs	14,257		
	1203	Pagers Maintenant	2,137		
	1204	Phone System Maintenance	10,317		

-

. - -

aleillei	nt of Alloc	ated Charges by Income Stat	ement Accounts b	V Hesourc	e
		nded December 31, 2002		<u>,</u>	-
Ferc	GL	Resource	Tatal		
Account	Resource	Description	Total		
	1207	Radio Equipment Maintenance	46		
	1200	Toll Free, Dedicated	38,191		
	1213	Toll Free, Switched	139		
	1214	Calling Card	1.946	-	
	1215	Directory Listings	(1)		
	1216	Directory Assistance	21		
	1217	Long Distance, Dedicated	12,909		
·	1218	Long Distance, Switched	12,872		
	1219	Premium Calls	106		
	1221	SCADA Communication Exp Radio Communications	4,839		
	1222	Voice Networking	4,009		
	1225	TeleConferencing	5,813		
	1226	Local Exchange Carrier Circuit	21,123		
	1228	Radio Tower Exp	403		
	1229	Mobile Radio Exp	97		
	1230	Cellular Data Costs	3,568		
	1299	Other Communication Costs	(54,467)		
	1300	Mainframe Hardware/Suppl/Maint Software Costs/Maint/Licenses	370,531 311,734		
	1301	PC Supplies and Maintenance	8,334		
	1302	Comp Wrkstn Hardware/Supp/Main	9,912		
	1305	Weather Data Hardware/Software	6		
	1307	Cabling/Wiring DataCtr PIntBui	114		
	1308	LAN/WAN Hrdwre/Supp/Maint	2,027		
	1309	Printer Hrdwre/Supplies/Maint	129		
	1310	WINTEL Server Hrdwre/Supp/Main	344		
	1311	MidrangeServer Hrdwre/Supp/Mai	3		
	1399	Other IT Costs	5,956		
	1400	Ind Dues/Fees/Subscrpt Tax Ded Ind Dues/Fees/Subscrpt Non Tax	15,080 8,411		
	1401	Maps Charts and Logs	17		
•	1403	Office and Warehouse Supplies	32,552		
	1404	Postage and Delivery	38,652		
	1405	Utilities	58,396		
	1406	Janitorial Service	50,704		
	1408	Office and Equip Repair/Maint	79,193		
	1409	Security Expenses	793		
	1410	Safety and Medical Supplies	1,471		
	1411	Printing Expenses	56,946		
	1412	Cash Over and Short Economic Development Costs	5 4,316		
	1410	Office Rent/Lease	93,314		
	1418	Filing Fees/Incorporation	417		
	1419	MEALS for Bus Mtg - 100%Deduct	5,827		
	1499	Other Office Expenses	667,730		
	1600	Air Transportation	278,426		
	1601	Rental Car Expense	5,464		
	1602	Mileage Reimbursement	16,939		
	1603	Parking Fees	659		
	1604	MEALS - 50% Tax Deduct	22,868 27,602		
	1606	Entertainment	3,299		
	1608	Transportation Deduct Europe	3,299		
	1699	Other Travel	(4,929)		
	1701	Uniforms	1,147		
	1708	Education/Seminar/Training Exp	83,144		
-	1713	Employee Gifts & Awards	10,581		
	1723	Benefits Suggest One	214		
	1724	Relocation Expenses	46,007		
	2500	Bank and Credit Card Charges	71,228		
	2503	Insurance Bonds	125		
	2599 2700	Other Financing Charges	4,731		

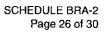
.

_

.

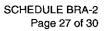


.



USINESS	S_UNIT SJ	LP			1
		ated Charges by Income Stat	ement Accounts b	v Resour	
	-	nded December 31, 2002		y nesoui	1
	monuis e	inded December 31, 2002	<u> </u>		
Ferc	GL	Resource			<u> </u>
Account	Resource	Description	Total		
	2701	Vehicle Maint & Repr-Materials	51		
	2702	Vehicles Insurance	6		
	2703	Vehicles Licensing	32		
	2706	Vehicle Maint & Repair - Labor	14		
	2799	Vehicles Other	1		
	3000	AFUDC	164		
	3099	Other Interest	15,828	_	1
	3300	Interview Expenses	23,132		
	3301	Outplacement Services	727		
	3302	Job Placement Advertising	288		
	3303	College Recruiting Costs	18		<u> </u>
	3304	Diversity Expenses	2,745		
	3305	Career Fair Expenses	5		
	3306	New Employee Orientation	731		ļ
	3307	Search Firm Agency Fees	1,543		
	3399	Other Personnel Services	491		-
	3403	Aircraft Charter	6,631		ļ
	3405	Ground Transportation	3,003		
	3504	Coal for Generation	26		
	9004	Vehicle Loading	3,337		
	9011	PgmMgmt-EAST Allocation	92		
	9012	General Allocation Expense	15		[
	9200	FDC Load Corp Services	6,145		
	9201	FDC Load HR ESF	941		
	9202	FDC Load Telecom	48		
	9203	FDC Load End User Support	5,169		
	9204	FDC Load Network Services	3,973		
	9205	FDC Load IT Assets	1,270		
	9210	FDC ESF Alloc Load AEC	385		
	9211	FDC ESF Alloc Load USU	729		
<u></u>	9212	FDC ESF Alloc Load UCS	5		
	9220	FDC USU Alloc Load	3,765		
921000			2,904,643		
	1403	Office and Warehouse Supplies	5		
	(1499	Other Office Expenses	3		[
	1602	Mileage Reimbursement	6		
	1604	MEALS - 50% Tax Deduct	1		
	9005	A&G Loading	122		
	9115	Clearing 184001 FERC 922	(18,712)		
922000			(18,574)		
	9200	FDC Load Corp Services	(28,416)	-	
	9201	FDC Load HR ESF	(5,605)		
	9202	FDC Load Telecom	(153)		
	9203	FDC Load End User Support	(22,126)		
	9204	FDC Load Network Services	(16,810)		1
	9205	FDC Load IT Assets	(6,628)		
	9211	FDC ESF Alloc Load USU	(3,628)		
	9220	FDC USU Alloc Load	(57,876)		
922001			(141,241)		
	1800	Legal Fees	209,283		
	1801	Accounting Services	88,803		
	1802	Tax Services	53,857		
	1803	Audit Services	208,486		<u> </u>
	1804	Computer Fees	1		
	1805	Environmental Fees	401		
	1807	Geological Fees	5		
	1809	Consulting Fees	182,922		
	1810	Benefit/Payroll Admin Fees	0		
	1815	Constr Fee/Contractor Pymts	4		
	1817	Temp Employee Services	36,726		
	1818	Telemarketing Expenses	0		1
	1819	On-Line Service Fees	10,862		1
	1821	Contr Payments - Labor	22,133		1

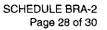




CINCOC	LINITO	for			
	<u>UNIT SJ</u>			_	I
		ated Charges by Income Stater	nent Accounts b	y Resource	ce
r the 12	months e	nded December 31, 2002			
Ferc	GL	Resource			
ccount	Resource	Description	Total		
	1823	Broker Insurance Services	44		
	1824	3rd Party Insurance Admin	877		
	1828	Contracted Security Services	8,485		
	1899	Other Outside Services	232,648		
923000			1,063,525		
924000			-		
	1501	Ins General Liab/ Umbrella	62		
	1502	Ins Directors and Officers	8		
	1503	Ins Workers Compensation	2		
	1504	Aviation Liability	400		
	1520	Fiduciary Liability Insurance	2	÷	
	1521	Crime Insurance	2		
	1529	Insurance for Wrongful Acts	12		
	2603	General Liability Accruals	99,679		
	2605	Property Damage Accruals	(90)		
	2607	Auto Liability Accruals	(29)		
	2610	Workers Comp Claims	18,385		
	2611	Workers Comp Accruals	15,966		
	9116	Clearing 184001 FERC 925	(1,041)		
925000			133,355		
	1090	Incentive	(2,627)		
	1091	Severence	68,314		
	1092	LT Incentive & Stock	(2,002)		l
	1093	Tax Fringe Ben/Exec Tax Plan	13,008		
	1098	Payroll Other	0		
	1404	Postage and Delivery	405		
	1413	Co Dues/Fees/Subscrpt Tx Ded	16		
	1499	Other Office Expenses	3		
	1703	Health Insurance	454		
	1707	Other Payroll Taxes	(6,242)		
	1709	401K Employer Share	221,782		
	1710	Pension Employer Share	40,792		
	1711	ESCP	130,496 (l
	1712	Non Qualified SCRP/CAP Plan	7,573		
	1713	Employee Gifts & Awards	7,396		
	1715	Benefits Health and Dental Benefits Life Insurance	467,138		
	1716 1717	Benefits Educational Reimb	23,657		
	1718	Benefits AD&D Insurance	8,042	· · ·	
	1719	Benefits SFAS 106 OPRB	15,674		
	1723	Benefits Suggest One	803		
	1724	Relocation Expenses	10,062		
	1724	Benefits Supp Retirement	139,188		
	1726	Benefits Restricted Stock	492,014		
	1727	Benefits LT & ST Disability	28,842		
	1729	Benefits Great Pursuits	13,071		[
	1730	Benefits Employee Cost	(99,411)		[
	1731	Long Term Incentive Plan Acri	(13,580)		
	1798	BENEFITS LOADINGS	(1,059,184)		1
	1799	Benefits Other	2,182		ł
	1800	Legal Fees	1,517		ĺ
	1803	Audit Services	896		
	1809	Consulting Fees	49,195		
	1810	Benefit/Payroll Admin Fees	1,392		
	1817	Temp Employee Services	125		
	1899	Other Outside Services	957		
	9005	A&G Loading	(1,868)		·-
	9100	Payroll Taxes Loading	1,087		
	9102	Benefits Loading	805,308		1
	9104	COMPENSATED ABSENCES-BENEFITS	192,492	•	1
926000	······		1,571,751		
926001					
926002		<u> </u>		······································	1
926002		· · · · · · · · · · · · · · · · · · ·			



···--



USINESS	S_UNIT SJ	LP		
		ated Charges by Income Staten	ent Accounts by	v Resource
		nded December 31, 2002		y nesource
	inena <u>i</u> e e			
Ferc	GL	Resource		
Account	Resource	Description	Total	_
926004				
926004		······		
926005		·····		
926006				
		· · · · · · · · · · · · · · · · · · ·		
927000	3200	Regulatory Commission Expenses	(0.440)	
928000		Regulatory Commission Expenses	(2,449)	
929000			(2,449)	
930100	1001	Labor Straight Time Non-Union	10,785	
	1003	Bonus/Commissions	889	
	1006	Labor Overtime Non-Union		
	1100	Materials Stores	428	
	1101	Materials Purchased Storekeepr	52	
	1104	Materials Small Equip & Tools	4	
	1106	Purchase Land/Land Rights	25	
	1109	Purchase Other Assets	2,371	
	1199	Other Materials	491	
	1201 1203	Long Distance Costs Pagers	3	
	1301	Software Costs/Maint/Licenses	647	
	1403	Office and Warehouse Supplies		
	1404	Postage and Delivery	86	
	1411	Printing Expenses	3,264	
	1413	Co Dues/Fees/Subscrpt Tx Ded	56,749	
	1414	Co Dues/Fees/Subscrpt Non Tax	12,553	
	1419	MEALS for Bus Mtg - 100%Deduct	10	
	1499	Other Office Expenses	148	
	1600	Air Transportation	69	
	1601 1603	Rental Car Expense		
	1603	Parking Fees MEALS - 50% Tax Deduct	40	
	1605	Lodging	153	
	1606	Entertainment	2	
	1708	Education/Seminar/Training Exp	59	
_	1800	Legal Fees	225	
	1806	Transfer Agent Fees	41,835	
	1809	Consulting Fees	72	
	1811	Directors Fees	47,173	
	1819	On-Line Service Fees	868	
	1899	Other Outside Services	4,106	
	1905 3405	Business Promotion Ground Transportation	103	
	3405 9103	COMPENSATED ABSENCES-LABOR	113	· · · · · · · · · · · · · · · ·
	9112	Incentive Loading Non-Union	2	
	9210	FDC ESF Alloc Load AEC	35	
930200			184,734	
930201		· · · · · · · · · · · · · · · · · · ·		
	1206	Commun Equip Rent and Leases	1,496	
	1303	Computer Equip Rent and Lease	43,553	
	1407	Equipment & Storage Rent/Lease	26,752	
	2704	Vehicles Rent and Leases	722	
931000			72,524	
	1001	Labor Straight Time Non-Union	12,592	
	1003	Bonus/Commissions	65	
	1006	Labor Overtime Non-Union	4	
	1201	Long Distance Costs	100	
	1202	Cellutar Phone Costs	113	
	1203	Pagers	65	
	1204	Phone System Maintenance	962	
	1301 1304	Software Costs/Maint/Licenses	10,342	
	1403	Comp Wrkstn Hardware/Supp/Main Office and Warehouse Supplies	(1,953) 946	

SCHEDULE BRA-2 Page 29 of 30

L

- -----

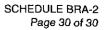
	S_UNIT SJ			
		ated Charges by Income Statem	ent Accounts by F	lesource
or the 12	months e	nded December 31, 2002		
Ferc	GL	Resource		
Account	Resource	Description	Total	
	1404	Postage and Delivery	593	
	1405	Utilities	(131)	· · · · · ·
·	1406	Janitorial Service	636	
	1408	Office and Equip Repair/Maint	2,604	
	1409	Security Expenses	53,042	
	1410	Safety and Medical Supplies	2,735	
····	1411	Printing Expenses	581	
	1419	MEALS for Bus Mtg - 100%Deduct	303	
	1499	Other Office Expenses	143	
	1600	Air Transportation	377	
	1601	Rental Car Expense	43	
	1602	Mileage Reimbursement	14	
	1603	Parking Fees	12	
	1604	MEALS - 50% Tax Deduct	209	
	1605	Lodging	248	
	1699	Other Travel	16	
	1708	Education/Seminar/Training Exp	9	
	1800	Legal Fees	(2,127)	
	1809	Consulting Fees	12,918	
	1815	Constr Fee/Contractor Pyrnts	3,661	
	1817	Temp Employee Services	526	
	1821	Contr Payments - Labor	4	
	1899	Other Outside Services	1,812	
	2901	Retirements	(79)	
	9103	COMPENSATED ABSENCES-LABOR	1,507	
	9112	Incentive Loading Non-Union	(0)	
	9220	FDC USU Alloc Load	10	
935000	<u>ا ا ا ا ا ا ا ا ا ا ا ا ا ا ا ا ا ا ا </u>		102,922	
Tota			14,441,260	

-- · · ·

-

----- - · · ·





i

											-				+	
Name1 ESF	_															
Sum of Sum Total Annt	Hesource	Description2								11						
DeptID Description	Ē	1001 Labor Straight	- JE	1003 Bonus/Commist	006 ahor Overtime	1090 1 Incentive 5	001 1	Q3 V Ednos Box	1098 10 Deuml Other 1	1069 1000 1	1101 0. mat 11	1104 [1	199 12	00	01 11	1202
IT Ent Fin Applications		42,159	ist:	186	6 6	11	11.934					51 I	UTION MAKONAIS LO		110	
Corporate Services - 20W9th Corporate Services - Revicun		41,087 8 564	F	8/6		•	20,630				8				174	23
Corp Srvcs-1815 Capitol		6,578			18					T	T				8	
IT Assets - Reytown CC/CAD															3	
11 Assets + Peoplecon	-															
IT Assets - UED																
IT Assets - HRMS													╏			ľ
IT Assets - PowerPlant																
IT Assets - Work Managertiant IT Assets SCADA/Other UED-UPS																
It Assets-Cad							Î					t				1
IT Assets ESF												t	+-			ľ
IT Assets																ĺ
CONFECTION OF CONCER	"	43,625		20.765	1.408	55	145	2,590		(835)				21	375	
Strategic Initiatives		3.535		AC J'RC	206	-	8773	226			•			+	197	
Chief Financial Officar		17,438			161	0	2		t	10.2177					85	ĺ
Chaiman		72,176		14	006	(1,280)	1,098	2,237		(282)		4	┢	0	2 <u>8</u>	
Supplier Diversity Group		10,859			Ş		1,740								1	127
Strategic Planning & Analysis Brant of Disertone Management		5,994				2										
Environmental		10			T		3054						12		ឌ	
Cep Struct & Anelysis-Domestic		8.967			87	(282)	1000	360		Ť	Ť		╉	ţ	-	
External Communications	2	34,701		10	268	1,351	16.763			l	ſ		c	16	- 29	
Troasury		37,153	8	ŝ	354	0)	2,725	342							107	
Hecorus Management Invastor/Shombolder Bolation-		5,380	Ĩ	1 202	913						21					
Risk Solutions		BAR AC		700	N.	4	1010								733	
Office of the CRO		7,808		l	8	e e	245	955				Ť		ľ	8	
Credit Risk Management		3,586	82		4	(0)	2,120						 - 	>	8 2	
Accounts Payable	8	26,232			1,936		140						(81)			ĺ
General Leoger	2	22,370		1,341	8		2.768									
Corp Financial Reporting		34,514	257		ŝ	2	1.188	Ì			+					ĺ
Tex		16,426									T		ł		8.4	1
Hisk Assessment & Audit Srvs		8,914	8				750	-		112					20	ĺ
ESF Financial Management		32,433		1,693		(O)									50	ĺ
Perpresson Haporting		12,043	8	485		ľ										
Tax- Property Team		21719		ž		2	41812							٥	13	
Tax-Income Team		17,836					2,272		T							
Benefits Administration		17,549			4	(0)									at	ĺ
Compensation Administration	2	13,252			8	ð					-				!	
HE Evended Clineare	_	28,0075		I	4	~	128/01									
Diversity	4	6.795	1.202		84	2	9.755	800	T		1			£	32	
Hr-Est		10,547			4	©	8,307	ſ		T					2	
HR People Center		40,090			100	0	12,213				9	T			c	
Business Risk Solutions		5,075		653		0	7,030								•	l
Web Ent Support Team		14,802	83				875								ĺ	ĺ
Ent Carrient / Server Services		15,119				0	ŝ				0				5	ľ
Edit. (Peril) (Network Objected)	+	5 907		00	F		6,206							312	476	470
Ent Information Centers		26,084		278	009					7.10		-+		17,507	189	101
IT Business Services		28,365				1,564	7,193	538	T	3	t	Ţ		4		
Ent Tech Support Ctr / Svcs		32,929			2							t		en új	21	
IT Ent HR Applications		42,579	2	1,089	8		2,323							ie)	,	59
Ent Artificture Support Learn		9,735		12											3	
LUCU Accounting Acculate		10/		Ţ	ĺ											ĺ
GNG IT Shared Assets		17					(091)		3,277		16	2	5			
ESF Benefits Residual			75				2 547	T								
4499 TransUCU Residual Transfer								┢								
Public Attains								-								
[what																l

SCHEDULE BRA-3 Page 1 of 12

1205 1206 1206 1211 1205 1206 1206 1211 1205 1206 1206 1211 1205 1206 1206 1211 1205 1206 1206 1211 1205 1206 1206 1211 1205 1206 1206 1211 1205 1206 1206 1211 1205 1206 1206 1211 1205 1206 1206 1211 1206 1206 1206 1206 1211 1206 1206 1206 1206 1206 1206 1206 1206 1206 1206 1206 1206 1206 1206 1206 1206 1206 1206 1206 1206 1206 1206 1206 1206 1206 1207 1206 1206 1206 1206 1207 1206 1206 </th <th>Rise TODA <th< th=""></th<></th>	Rise TODA TODA <th< th=""></th<>
333 862	Ragens 1204 1205 Ragens 1204 1205 Ragens 1206 1206 183 Ragens 1205 183 Ragens 1205 193 Ragens 1205 101 Ragens 1205 102 Ragens 1205 103 Ragens 1205 104 Ragens 1205 105 Ragens 1205 105 Ragens 1205 105 Ragens 1205 125 Ragens 1305 105 Ragens 1305 105 Ragens 1305 105 Ragens 1305 105 Ragens 1305 106 Ragens 1305 107 Ragens 1306 108 Ragens 1306 109 Ragens 1306 101 Ragens 1306 101 1306 <td< td=""></td<>

----SCHEDULE BRA-3

~

····

12 Months Ended DECEMBER 31, 2002																
								_								
ESF																
Sum of Sum Total Amt																
Description	Nainframe Han Soft	tware Costs F	PC Subplies an Co	X3 13 mouter Equil C	1303 1304 1304 15 an Computer Equil Comp Wrkstn H W	1305 1307 Weather Data & Cablino Miring	130 1130	1308 1389 ANAVAN Himb Other	T Code	1400 1400 140	1401 140	1403 11	1404 1405		1406	1407
IT Ent Fin Applications	36,182	36,182			18						JUBS/LEBS/LOI	20 20	51 51		Jarutorial Servit	Equip
Corporate Services - 20W9th Commete Services - Davtourn		428			13		114	2,027		129	207	14,063	19,321	26,870	27,524	
Corp Srvcs-1815 Capitol					15					27		6.443	4,187	11,206	8,041	
IT Assets - Raytown CC/CAD					2				Ì	2	T	1,627	3,278	19,853	14,496	
IT Assets - PeopleSoft		100.01									F					
If Assets - UED		16,281					╎									
IT Assets - HRMS		Ī											ê			
IT Assets - PowerPlant									ŀ	╎			ĺ			
If Assets - Work Management																
H Assets-SCAUA/Other UED-UPS																
IT Assets FSF		42 545		i												
IT Assets		7617					╉									
Chiet Executive Officer		ľ	19		8		ł	ł		090	200	100				
Gen Counsel & Corp Secretary		9			47					382	2	142	83			
Strategic Intlatives			-									4	-	T		
Cherry Financial Officer		8			9	9			(4)	38		138	Ξ			
Sumler Diversity Gmin		» 9		Ì	4					1.132	216	57	522			
Stratedic Planning & Analysis	ł	2	╋		5		Ì		┦	- ;		298	194			
Board of Directors Management					,	-	╏			F	-		0			
Environmental							$\left \right $		T			3	2			
Cap Struct & Analysis-Domestic					3					28	27	171		ŀ		
External Communications		1 8	-							1,59.0	34	2,193	4.219	-		
I reasury Rowrite Management		~ •	-		3					(2)			316			
Investor/Shareholder Relations		879		╋	a					4	1	ß	91			
Risk Solutions					,		+.	+		191	8	8	82			
Office of the CRO		23	8		27					8	8	"	8			
Credit Risk Management										43	4	~ 4				
Accounts Payeble		8	187		(53)							φ	8	Ī		
Joeneral Leoper				╏	•				-	8			6			
Con Financial Reporting		5	ſ		(JUE)					17		21	1,383			
Tax		22	,	Ì	100	-				e) :		ø	2			
Risk Assessment & Audit Srvs		18			123		╞			5	a 1	45	N			
ESF Financial Management		20					t		ł	3	-	5		Ī		
PeopleSoft Reporting		8														
Systems Administration		<u>8</u>			266							(28)			Ī	
		Į.														
Benefits Administration		*		Ť	Ť		ł			164			-			
Compensation Administration		3	99		4					87	0	37	17			
Organization Effectiveness					!			┢	ł	æ ç	205	ž	198		1	
HR Executive		61								2 00	3.691	8	\ ¥			
Diversity		•								2	311		S ^u			
HR Peonle Center			8		8					27		9	, , ,	28		
Fusiness Rick Solutions	ł	<u></u>										13	317			
Web Ent Support Team	74	(1951)	-	Ì			ł					18	6 4			
Ent Client / Server Services		8,299	239	ł	647	┢	╞	╞	+	+		ľ				
Ent. Tech / Network Services	47,621	2,211	74	ŀ	3,219	+	╞	╞	404	+	+	£,	*			
ESF Voice Services							f	╞	 	Ø	┢	2	3	Ţ		
Ent Information Centers	107,765	25,814	212	14,633	(4)			╞	╎	+	F	2 155				
II Business parvices	(11,844)	88	8	178	437				3	=	51	512	, <u>*</u>			
ICH 1944 Supput Var Svis	┦	3	Ī		582				8	24	╞	4	111			
Ent Architecture Sunnort Test		92.0													T	
Ent. Data Management		2	╉				+		σ					ľ		
UCU Accounting Accruats		10		ſ	(1 924)	1	╡									
GNG IT Shared Assets					1								2	(132)		
ESF Benefits Residual				ſ								1				
4499 TransUCU Residual Transfer						ł	╞	╞	+	╉	┦		1,181			
Public Attairs								ł			_		_			l
ytat	143,616	178 242										ĺ				

.

- -

⁻SCHEDULE BRA-3

Liso2 Li

_ _ .

.....

CSCHEDULE BRA-3

	Regulatory Business Unit L&P Statement of ESF Allocated Charges by Depart	- 5															
Bar Bar <th>nded DECEMBER 31, 2002</th> <th></th>	nded DECEMBER 31, 2002																
	SF																
International Internat		1600	1601	1602	505	1604					1702	1 7013				1707	Į,
	escription	Air Transportat	Rental Car Eq	Mileage Reimt	arting Fees	MEALS-	odging	Entertainment	ravel	Unitoms	FICA (OASDI)	Health Insurand				Other Payroll T	Educati
	Ert Fin Applications	92 (52)	5	8 3	ľ				9								
	orporate Services - Raytown	(ma)	2	ន					4								
	orp Srvcs-1815 Capitol		\$			3											
	Assets - PeopleSoft																
	Assets-Fame																
	Assets - UED																
	Assets - FIHMS Assets - PowarPlant						Ī										
	Assets - Work Management																
	Assets-SCADA/Other UED-UPS																
2910 20 1 <th1< th=""> 1 1 1</th1<>	Assets-Cad																
2930 100 <td>Assets</td> <td></td> <td>Ī</td> <td></td> <td></td> <td></td> <td>1</td>	Assets												Ī				1
$ \begin{array}{ c c c c c c c c c c c c c c c c c c c$	chiel Executive Officer		3						65								
(1) (1) <td>ien Counsei & Corp Secretary</td> <td></td> <td></td> <td></td> <td></td> <td>L</td> <td></td> <td>F</td> <td>571</td> <td></td> <td></td> <td></td> <td></td> <td></td> <td></td> <td></td> <td></td>	ien Counsei & Corp Secretary					L		F	571								
100 100 <td>trategic Initiatives</td> <td></td> <td></td> <td></td> <td></td> <td>16</td> <td></td> <td></td> <td>3</td> <td></td> <td></td> <td></td> <td></td> <td></td> <td></td> <td></td> <td></td>	trategic Initiatives					16			3								
1000 101 <td>Net Financial Otticer</td> <td></td>	Net Financial Otticer																
	instmon	+										454					
1/18 1/18 200 </td <td>tutateolo Planning & Anelvais</td> <td></td> <td></td> <td></td> <td></td> <td></td> <td></td> <td>Ì</td> <td></td> <td></td> <td></td> <td></td> <td></td> <td></td> <td></td> <td>ĺ</td> <td></td>	tutateolo Planning & Anelvais							Ì								ĺ	
$ \begin{array}{ c c c c c c c c c c c c c c c c c c c$	loard of Directors Management	-	ľ			596								Î			
$ \begin{array}{ c c c c c c c c c c c c c c c c c c c$	invironmental																
Maximum constant 12 1 0 7 0 7 0	Cap Struct & Analysis-Domestic																
1 1	XIBRUEL COMMUNICATIONS	_							5								
$ \begin{array}{ c c c c c c c c c c c c c c c c c c c$	tecords Management	-		1													
	westor/Shareholder Relations	1,030											Ī				
	Isk Solutions	1,050															ĺ
$ \begin{array}{ c c c c c c c c c c c c c c c c c c c$	mice of the UHU redit Risk Mananamant																
	counts Payable	3															
$ \begin{array}{c ccccccccccccccccccccccccccccccccccc$	eneral Ledger																
314 326 53 53 64 105	ayroll	- 28				36							ĺ				
	orp Financial Reporting	374							76								
	BK Job Accordances & Arrik Corr								-					79			ĺ
$ \begin{array}{ c c c c c c c c c c c c c c c c c c c$	SE Financial Managament	8 2							12								
$ \begin{array}{ c c c c c c c c c c c c c c c c c c c$	eopleSoft Reporting	3							6								
	ystems Administration	118	₽ L					^	191								
	ax-Property Team																
$ \begin{array}{ c c c c c c c c c c c c c c c c c c c$	ax-brcome Team	8	5		-	œ			5								
$ \begin{array}{ c c c c c c c c c c c c c c c c c c c$	omoneation Administration	₽ ₽							12								
$ \begin{array}{c ccccccccccccccccccccccccccccccccccc$	internization Effectiveness	2							B								
$ \begin{array}{ c c c c c c c c c c c c c c c c c c c$	R Executive	360	8						75								
$ \begin{array}{ c c c c c c c c c c c c c c c c c c c$	Iversity	260	32														
128 17 1 6 205 205 306 1 139 57 19 6 00 342 6 6 141 102 233 5 5 10 124 10 144 102 233 5 5 10 124 178 72 23 5 5 5 10 178 72 230 14 23 14 24 178 57 230 14 337 10 10 181 51 137 10 77 115 6 181 5 6 337 10 10 10 181 5 6 337 10 10 10 181 5 6 337 10 10 10 181 5 6 33 338 107 10 181 5 6 33 5 6 5 181 5 6 5 6 5 6 182 6 33 6 33 5 6 183 1 10 10 10 <t< td=""><td>ir Est</td><td>#</td><td></td><td></td><td></td><td></td><td></td><td></td><td></td><td></td><td></td><td></td><td></td><td></td><td></td><td></td><td></td></t<>	ir Est	#															
138 57 18 6 342 6 94 100 124 100 124 100 124 100 124 100 124 100 124 100 124 100 124 100 124 100 124 100 124 100 124 100	R Paopla Canter	128	2						8								
12 104 23 5 10 124 102 233 5 10 124 102 103	LISTINGER FLICK COLUTIONS	8	21						9								
414 102 233 6 65 228 228 228 228 228 228 228 228 228 228 228 238	nt Client / Server Services	192	5														
$ \begin{array}{ c c c c c c c c c c c c c c c c c c c$	nt. Tech / Network Services	44	102					ſ	56								
$ \begin{array}{c ccccccccccccccccccccccccccccccccccc$	SF Voice Services																
111 44 87 3 436 107 113 10 161 57 113 113 113 113 113 172 6 7 2 116 115 113 181 7 113 113 113 113 182 8 33 33 113 113 183 8 33 33 113 113 183 133 113 113 113 113 183 133 133 113 113 113 184 3 33 33 34 34 183 184 33 34 34 34 184 1 113 113 113 113 184 1 113 113 113 113 184 1 113 113 113 113 184 1 113 113 113 113 184 184 184 113 113 113 184 184 184 113 113 113 184 184 184 184 113 184 184	nt Information Centers	176	72						•								
Will Will <th< td=""><td>Hustness Services</td><td>6/ I</td><td>4</td><td></td><td></td><td></td><td></td><td></td><td>10</td><td></td><td></td><td></td><td></td><td></td><td></td><td></td><td></td></th<>	Hustness Services	6/ I	4						10								
42 30 10 43 36 44 40 42 30 78 3 43 86 1 42 30 78 3 43 86 1 43 43 86 1 1 1 548,947 1 1 1 1 1	F Ent HR Applications	8							\$ 								224
42 30 78 3 43 86 3 41 41 41 41 41 41 548 41 41 41 41 548 41 41 41 41	nt Architecture Support Team							Ī	3								
548.847 548.847 61.935 11.522 443 40.382	nt. Data Management	42	8	-				ſ	e		Ī		Ī				
	CU Accounting Accruats								(115)		61,935		1,522	443	40.362	1405 011	
548.847	Nd IT onlang Assess SF Benefits Residuel														and a large	(Jubacar)	
	ransUCU Residuat Transfer	548,847									ſ						
	Lblic Attains		:									ĺ	Ť	Ť		1	

.

· - ·

-SCHEDULE BRA-3

- -

~

 $\overline{}$

						1727 11729	Benefits Sugge Relocation Exp Benefits Supp (Benefits Restrict Benefits LT & Stemetits Great	865																																												(146		53		406,564	
						1726	upp Benefits R										_		-	-									+			-											+				+				+					Ş.	
					_	1725	Exp Benefits S		+	+			_				-					116					677					142					138						1.477			1 690	3					2,135				┦	
						1724	e Relocation E																				 		_									0		-						 - -	•					2,				_	
						1723	Benefits Sugg																						31				27						ę															ĺ			
						1719	Benetits SFAS																																																		15 578
						718	Baneitts AD&D			T																																															5 740
			+			11 11	anelits Educa										T																																								110.0
						16 11	cefits Life In B																																							ľ					T		T			T	12 848
						15 17	Benefits Health Benefits Life In Bonelits Educal Benefits AD&D		-	-					Ì		-+-	Ī										-															T				T						T				110 000
						13	nployee Gifts B	7												112		Υ.	121	2						8		ŀ	186	1,414	1,226	a -		295	205							ľ	•		15	•		45	ĺ			T	582
					-	712 117	Non Qualified SEmployee Gifts										ł			1,350	4		1,890				112	Ŷ	\$		16	\$						4				52	ſ	173	T							\$				T	
						Γ	ESCP																																																	Ī	54.125
		+							t						t			t				T							Ī										T											Ť			T			ľ	40.030
						171 00	401K Employed Pension Emplo														╞																			ľ					100		T										58.547
siness Unit ~ L&P	Statement of ESF Allocated Changes by Depart	1ed DECEMBER 31, 2002				1709	scription 40:	Ent Fin Applications	sporate Services - ZUW9IT	ID SNOS-1815 Capitol	Assets - Reytown CC/CAD	Assets - PeopleSoft	Assets -r ame	Assets - UEU Assets - HRMS	Assels - PowerPlant	Assets - Work Management	IT Assets-SCADA/Other UED-UPS	Assets Cord	Assets	iler Executive Officer	en Counsel & Corp Secretary	rategic reserves Vet Financial Officar	างเกาะ	Ipplier Diversity Group	rategic Planning & Analysis	bard of Directors Management	Cap Struct & Analysis-Domestic	demai Communications	easury	Investor/Shareholder Relations	sk Solutions	Office of the CHO	counts Payable	eneral Ledger	ayroll via Erende Bernelon		isk Assessment & Audit Srvs	SF Financial Management	eopleSon Heponing	tx- Property Team	tx-Income Team	Benefits Administration	rganization Effectiveness	q Executive	Versity	R Peorde Center	Istness Risk Solutions	eb Ent Support Team	nt Ctient / Server Services	nt. Teich / Network Services	rt Information Centers	Business Services	Firt HPR Applications	rt Architecture Support Team	Ent. Data Management LICU Accounting Accruais	NG IT Shared Assets	SF Banefits Residual
gulatory Bu	alement of E	Months En		Name1 ESt		aura oi sum Tolai Anit	b			4015 Co			4251 11/		1	11		1	E					ł				11		Τ	Π	4150				ł	4186 Ri			ł		4219 Be					1		4268 E		4275 E	58	92 83	NOS E	4306 EI	51 10 10	1

· · -·

-

-

- -

CSCHEDULE BRA-3

. -

Page 6 of 12

· _.._

Description 1730 1731 T Ent Fin Applications 1730 1731 T Ent Fin Applications 0 1731 Contrate Services - 20W8th 0 1 Contrate Services - 20W8th 0 1 Contrate Services - 20W8th 0 1 Contrate Services - 2000 1 1 1 Contrate Service 1 1 1 T Assets - Propaction 1 1 1 T Assets - Verthand 1 1 1 1	1786 BENEFTS LOJ Benefite Other (4) (4) (5) (5) (5) (5) (5) (5) (5) (5) (5) (5	1800 Legal Feea 3.090	1901 1902 Accounting Services	1803 Audit Soninge				
ageneration ageneration ar LIED-LIPS Secretary					1804 1804 Computer Fael Transfer Agent 1	1809 Constiting Fee Benetitiveyricii 11,777 11,777 1,715 1,715	1811 1817 yridi Dinctors Feas Tamp	17 1819 10 Employe Cn-Line Servic Cr 3 5.56 5.56
er Secretary	2.1 2.5							
		45,335 1,725 45,335 481 (2,895) 5,836 6 19,335	2,570	50 50 50 50 50 50 50 50 50 50 50 50 50 5	1100	245 (0) 3,534		101 585 1.292 222 344 13
Anolysis Anolysis Linegement Linegement Konsitic Kons	(12)	1,062 3,221 6,124	1001			234 6.622 984 916 1.629 1.629 (33,424)	47,114	75 22 125 666 3,014 74 74
IrrussionShareholder Reations Risk Solutiona Oradi Risk Management Accounts Payable Payroli Cop Financial Reporting		1,521 405 1,665 1,	82,990	180,057	40,731	1,840 2,968 224 255 255 1,005 1,005 1,005 337 365		7,406 32 5 5,081 5 5,714 5 13 276
Ilak Assessment & Audi Sivs ESF Financial Managoment ESF Financial Managoment Persons Administration Tax Property Team Tax Property Team Tax Property Team Compensation Administration		4,580	18.567 34,900 251	567 591 600 251 1,005		424 600 253 15,677		
eroess Bould		(0) 6.790				2.944 361 361 369 1.083 1.083 600 600 506 241		208 201
En. Tech / Network Services EsF Vice Services Ent Natiomation canters If Business Services If Ent HR Applearions Ent Applearions Ent Antangement UCL Accounting Accutals (17,431) ESF Bendia Facibial (17,431) ESF Bendia Facibial	B(1 (00+F1)22)	0 0 1,906				483 145 745 707 712 326 326 12,448		108 56 414 414 65 55 65 55 65 56 56 56 56 56 56 56 56

---- -

· —

-SCHEDULE BRA-3

<u>_____</u> . ____ . ____

-

	Regulatory Businees Unit – L&P Statement of ESF Allocated Charges by Depart					-									
100 100 <th>Ided DECEMBER 31, 2002</th> <th></th>	Ided DECEMBER 31, 2002														
100 100 <th></th>															
Nationalization (strating strating	otal Amt														
		1822 1823 Contr Payment Broker In	1824 sunann 3rd Party	1828 Insun	1899 Other Outs	1900 ide (Magaz/News	904 Ausiness		1906 Il Promotional Er	1908 Trade Show/Ci	1999 Advertised	2000 2000 2	11		2202 Cit. (O - mbr.)
	Ent Fin Applications Intorate Servicas - 20W9th	187			acu.	4							11		anyruc
	rporate Services - Raytown					38			1,211		23	36,193	36,237	43,646	(52.754)
	Assets - Raytown CC/CAD			+		\$						5.221	17,230		
	Assets - PeopleSoft											307,850			
	Assets - UED											02,764 018 D48			
	Assets - HRMS											33,828			
	Assets - Work Management											13,043			
	Assels-SCADA/Other UED-UPS			┝╿ ┝┥								47.242			
	Assets ESF											71,381			11
	Assets											8,265			
	uer Executive Officer en Counsel & Com Secretary		+			954		c	1,134						
	rategic initiatives					760		,	128						
	Net Financial Officer								141						
	taiman Ionior Obomity Consci				16			1	1,815						
	Introdic Planning & Analysis					5 5 5 6 7 6 7 6 7 6 7 7 7 7 7 7 7 7 7 7		0		315					
	pard of Directors Management					136	1		BRX.						
	Nironmental														ŀ
	ap struct & Analysis-Domestic demail Commissions						4								
$ \begin{array}{ c c c c c c c c c c c c c c c c c c c$	easury				1		2	56					- 		
	scords Management varior/Sharahofder Delettere					965									
	Sk Solutions		4	38		128	F 		-		384				
	Ice of the CHO					529								T	
	edit rusk management counts Payable				+	-									
$ \begin{array}{c ccccccccccccccccccccccccccccccccccc$	neral Ledger					4									
$ \begin{array}{c ccccccccccccccccccccccccccccccccccc$	yroli m Elwardi Banadiwa				Υ ^Λ	139									
						3									
7.000 1,200 1,200 1,200 1,200 1,200 1,200 1,200 1,000 <td< td=""><td>sk Assessment & Audit Srvs</td><td></td><td></td><td></td><td></td><td>6271</td><td></td><td>┥</td><td></td><td></td><td></td><td></td><td></td><td></td><td></td></td<>	sk Assessment & Audit Srvs					6271		┥							
$ \begin{array}{ c c c c c c c c c c c c c c c c c c c$	F Financial Management				7.	966			120						
$ \begin{array}{c ccccccccccccccccccccccccccccccccccc$	ouecout reporting stems Administration					0									
	x- Property Team					2									
	x- Income Team				12	920									
	mensestion Administration				ļ	VEG									
	ganization Effectiveness					200									
202 131 202 38 131 1 280 13 281 13 282 1 283 1 885 1 885 1 985 1	3 Executive								15						
	Fersity				-										
	t People Center						5				1				
	siness Risk Solutions					230									
	Po tint Support Team	2	-			5									
	L Tech / Network Services	88		+		875									
108 1,457 278 1,20 20 278 1,20 20 278 1,20 60 20 10 60 20 10 60 20 10 60 20 10 60 20 10 60 20 10 7 10 10	F Voice Services			+	-										
	t Information Centers	100				121	╎				Ť				11
	Business Services						8,		120					9.675	
7 TEAN 11 TEAN 12 TEAN	Find HR Amiltations					8					ľ				
5 5 5 5 5 5 5 5 5 5 5 5 5 5 5 5 5 5 5	t Architecture Support Team						 								
26 6 7 7 7 60 7 7 7 60 7 7 7 7 60 7 7 7 7	t. Data Management				 -	5									
264 264 264 264 264 264 264 264 264 264	U Accounting Accruais					\$					Ť	╋			
1 1600 11 1 10 10 10 10 10 10 10 10 10 10 10	F Banefits Residual			 +		- 73								T	
	InsUCU Residual Transfer														

[—]SCHEDULE BRA-3

1

12 Monthe Ended DECEMBER 11, 2002 Namosi ESF Sum of Sum Todal Amt							_		-		_		
Esf Total Amt													
ESF The second se													
m Total Amt													
Description R.	2210 2299 Real & Persons Other Teves	2400 Chadraha Coo	2401 Dollered Contril	2402	2499 25	2500 25	2502 2503 2599	2599	2603 2	805 260	2603 2605 2607 2610	2611	2700
IT Ent Fin Applications								HOR OTHER HINANCE	Cieneral Llability	roparty Dama Aun	o Lability A Workers (Comp Workers Comp	Vehicles Fu
Corporate Services - 20W8th										┢			
Com Srvcs-1815 Central	-												
IT Assets - Raytown CC/CAD							-					78	
T Assets - PeopleSoft													
11 Assets-Fame													
IT Assets - UPLU		-						-					
IT Assats - PowerPlant		╎											
IT Assets - Work Management												-	
IT Assets-SCADA/Other UED-UPS												+	
If Assets-Cad		_											
II ASSAUS ESF													
Child Executive Officer		+		4									
Gen Counsel & Com Secretary		+		2									
Stratectic Initiatives						Ť		2					
Chilef Financial Officer		11				} -							
Chairman	-		8 3,978	18	281	}-				ľ			
Supplier Diversity Group		87											
Strategic Planning & Analysis													
Environmental													
Cab Struct & Analysis-Domostic				Ī		Ì							
External Communications										-			
Treasury						18.067	811.71	154					
Records Management								326					
Investor/Shareholder Relations													
Hisk Solutions									2 99,679	(06)	(41) 3	3,548 6,171	
Credit Dick Management					-								
Accounties Pavelia					2			-			4		
General Ledoer												9	
Pavrol				T									
Corp Financial Reporting				Ī		2		=			_		
Tax													
Risk Assessment & Audit Srvs						Ì					1		
ESF Financial Management													
PeopleSoft Reporting													
Systems Administration													
Tax- Property Team													
Tax- Income Team	-												
Benefits Administration													
Compensation Administration													
Urgaritzation Ellectiveress HDF Eventifier													
Diversity		EAA			•	-}							
Hr-Est					•								
HR People Center					t								
4236 Business Risk Solutions						╞							
Web Eni Support Team													
Ent Client / Server Services								╞		╉			
Ent. Tech / Network Services								165		ł			
ESF Voice Services													
Ent Information Centers	49												
IT Business Services									Ì	╋			
Ent 1ect Support Ctr / Svcs										┢	╞		
Ent Ambitochine Summer Team		+											
Ent Data Manacana Support (Ballin		-											
LICU Accounting Accounts													
GNG IT Shared Associa													
ESF Benefits Residual													
TransUCU Residual Transfer				Ī	╞								
Public Affairs					╏								
	64	11 1.574	3.978	8	994	100001		ĺ					
					age D	1440,81	17,118	3 5,057	96,679	(06)	(37) 3	3.548 6.755	

SCHEDULE BRA-3

			¥ 3305 3306	I Diversity Exper Career Fair Ext New Employe																																							0 160		2													
			3303	College Recnu				╏												14																								, 	229		3											
			201 3302	Outplacement (Job Placement	-																																	-						0													12/	-
			3300	Interview Expe	8		8										•	4		18,412						196	e 9		685		10		m e	,	4	2	•				2	•	5	1	120		~	ç	2	5	~	6			8			-
			3002 3089	Ital Charge Other Interest	256.774	72,515	11,967	56,220 161 158	51.711	122,497	17,394	0,/01 B.565	45,132	38,612	89,905	4,982	-									251,598																													24,198			_
			3000	AFUDC 750	70/	2,891	237								(281)														8				3				4K	3									1.00	(128) (35)			- E	(100)			•	(181)		
	-	 	2901	a Other Rettrements							-																					-								-								1						-	+			
			706 2799	eNcie Maint & Vehicle	-	3		_											-							_	_																								-							
			2	>	53		8							-					_										8																													
		1	2701 2702 2704	e Maint & Vehicles Ins	81		11																																																			
Regulatory Bueiness Unth - L&P Statement of ESF Allocated Charges by Depart 12 Months Eviden processes as now	UCCEMBER 31, 2002	Gills of Start Ared		Description Vehicle	orale Services - 20W9th	orate Services - Raytown	Srvcs-1815 Capitol	sets - PeopleSoft	sets-Fame	ssøts - UED	ssels - HRMS scare - PrivarPlant	ssets - Work Management	ssets-SCADA/Other UED-UPS	isets-Cad	SSMS EDF	seets af Executive Officer	Counsel & Corp Secretary	tegic Intlatives	el Financial Officer	ulman	poller Diversity Group	ategic Pranting & Atalysis	Environmental	 Struct & Analysis-Domestic 	anal Communications	asury	orus marjagement storishersholdar Balationa	source tailer rouge investions	a of the CRO	dit Risk Management	Accounts Payable	erau Leoger	Financial Reporting		Assessment & Audit Srvs	Prinancial Management	ams Administration	-Property Team	- Income Team	efits Administration	Competisation Acameracitation	Executive	srsity	est	People Center Iness Risk Solutions	D Ent Support Team	Client / Server Services	Tech / Network Services	· Volce Services	triomation Centers	Tech Support Cir / Svcs	nt HR Applications	Architecture Support Team	Data Managament	OLU Accounting Accruais GNG IT Shared Assets	Benefits Residual	nsUCU Residual Transfer	

 $\overline{}$

• --

--- -

SCHEDULE BRA-3 Page 10 of 12

-SCHEDULE BRA-3

- -

_

• • • • •

Page 11 of 12

*____



12 Worlthe Ended DECEMBER 31, 2002 Mamei ESF Sum of Sum Total Amt											
										-	
8200	9200 EDC and Cond	9201 EDC 1 And HD 1	9202 EDC Load Tala	9202 9203 9204 9205 EDC coult Total EDC could have EDC could find a	1204 Not Not 1	9205 D.C. 1 and H. A	3210 The Feet All-1	9211 FDG FBC Aller	9210 9211 9212 9220	_	Grand Total
plications	12		0	21	B	5	202			153	107 530
Corporate Services - 20W9th	(28.416)			-						3	700,266
sivices - Raytown							0				344,169
B15 Capitol					-						144,927
RATIONT CC/CAD											160,713
eopleSoft											469,006
746											180,756
JED		Ĩ									340,544
IAMS											51,222
owerPlant											19,804
Vork Management											25,487
CADA/Other UED-UPS											92,374
-											109,993
<u>г</u>						(6,628)					275,936
											14 243
the Officer										200	107 JAE 107
Gen Counsel & Corp Secretary							14				111111111111111111111111111111111111111
tiativos	ſ						: ;			1	108'III
dat Officer	Ī						207				010/81
											71,76
										55	183,281
Supplier Diversity Group										231	18.001
arming & Analysis											151
rectors Management											50.00
		ſ	Ī								OR'RC
Analusia Damania	Ī	I									4,200
										250	12,002
mmunications											154,936
										ន	365.372
nagement											17 000
treholder Relations							74			1461	1407
											22.1
200	Ī									102	153,4/1
	Ī									-	19,983
MARINE STREET									1		9,362
ayatike							9				44.480
General Ledger											35.895
Com Financial Reporting	ſ				Ī		20			in c	AUB PEC
0					Î		3			(/A)	196° L 25
											46,670
ATTRACT & ALLOU SAVE										ន	14,122
at Management											52.50
PeopleSoft Reporting											17 016
Systems Administration										5	200 50
ty Team										1	1000
TAB											196'2
n initiation	Ī										78,195
											23,233
											45,851
n Entectiveness											34,661
HH Executive										~	64 176
									ľ		10.00
		(5,605)							ľ		1000
antar											145,22
ek Solitifons	Ī				T						/6,2BE
	Ī										17,320
		I					8			47	20,356
Server Services			(153)			ļ					32.245
Ent. Tech / Network Services					(16,810)		57			02	443 745
ervices									ľ	Ī	000000
Ent Information Centers					ſ					Ī	30,800
Services				F			10				ALC'RAL
poort Cir / Suce		ľ		100 1001	ĺ		5			4/E	41,543
	ł	Ī		1	ļ					121	23,685
	8	r		\$		•				21	105,738
MIR Support Team											13.317
anagement											10.0
filng Accruals											67C'A
ned Assets	ſ			ĺ			Ī				1,084,485
Debitist		Ī								5	(156
	Î	Ī			-			14		2	147,351
TransUCU Residual Transfer	-		 							ľ	240.042
10					Ī						28.82
	100 0701	100									64)
	1010-07	(RPC'C)	(153)	(22,061)	(16,784)	(6,618)	359	*	2	1.617	8.184.793

· -- - -

· _ ·

. - -

SCHEDULE BRA-3

Page 12 of 12

	ory Business Unit L&P																
Stateme	nt of IBU Allocated Charges by De	partment by F	lesource	L]	Ì											
12 Mont	hs Ended DECEMBER 31, 2002																
Name	IBU																
		·		<u>↓</u>							<u> </u>	<u> </u>			·	└─── ─	
Sum of S	Sum Total Amt	Resource	Description2		<u> </u>		L_						<u> </u>		L		
		1000	1001	1002	1003	1006	110	090	1091	1092	1093	1094	1095	1096	1097	1098	1099
Deptio	Description		Labor Straigh						Severence							Payroll Other	
	UPS-General	0		941	Bonusconni	Labor Ove	90	Centre	Severence	CT NICHTONE	a lax ringe be	LADOI SIANGL	Labor Stando		Canon Canon	Paylon Ouler	Labor Cone
	Producton	<u> </u>	55,836		183	┨───	86	525	2,531	· · · · · · · · · · · · · · · · · · ·	<u>├───</u> ──	<u> </u>	<u> </u>	├ ·	<u> </u>	╂	<u> </u>
	Wholesale Customer SvcsA	}	78,978	· · · · · ·		┟		269	4,356	· · · · · · · · · · · · · · · · · · ·	<u> </u>	<u> </u>		<u> </u>	 	÷	
		<u>∔</u>	198,519	(1,495)		ļ	45	(1,064)				<u>↓ </u>	<u>↓</u>	<u> </u>	<u> </u>	<u> </u>	1,864
	Regulated Mktg&DispatchA	<u> </u>			·		45		<u> </u>				<u>∤ </u>	<u> </u>	<u> </u>		1,864
	Regulated Power Group	ļ	75,464	· · · · · · · · · · · · · · · · · · ·	├ ────	↓	·	1,391	12,476		102	<u> </u>	↓	↓	[ł	<u> </u>
	Fuel and Purchased PowerA	<u> </u>	57,806		<u> </u>	ļ		0			 	<u> </u>	<u> </u>	<u> </u>	<u> </u>	<u>↓</u>	├ ───
1056	Trade AdministrationA	<u> </u>	22,476		<u> </u>	↓			962	h	<u>}</u>	<u>}</u>	<u> </u>		<u> </u>		<u> </u>
1057	Financial Mgmt-UPS		39,401		·	↓		<u> </u>	3,715	<u> </u>	<u> </u>	 	 		<u> </u>	<u> </u>	t
2301	GSS Planning & Operations	<u> </u>	104		<u> </u>				431	L	<u> </u>	<u> </u>		<u> </u>	<u> </u>	<u> </u>	L
2303	GSS Financial Accounting	<u> </u>	3,010			<u> </u>			12		<u> </u>	<u> </u>	<u> </u>	ļ	L	<u> </u>	L
2304	GSS General Allocation	<u> </u>	3,465		ļ	<u> </u>					<u> </u>	L	<u> </u>		I	<u> </u>	L
2308	GSS Administration	ļ. <u> </u>	137		L	ļ	2		I	L	<u> </u>	<u>↓</u>	<u> </u>	Ļ	Ļ	<u> </u>	↓
2309	GSS Cost Management	<u> </u>	105		ļ	L	_		7		<u></u>	Į	<u> </u>	<u> </u>	ļ	<u> </u>	
2317	GSS ANR Pipeline		946								<u> </u>	L				<u> </u>	L
4402	UED Benefits Residual																
4403	UPS Benefits Residual											I				1	
4420	GSS Benefits Residual												1	[·
4452	GSS Accounting Accruais	1	129		<u> </u>				1,422	1							[
4474	UED Accounting Accruals	1	28,248						24,568				1	T		2,893	
4475	UPS Accounting Accruals		(8,594							(2,002)						
5001	Elec Trans Ops-MO/SJ Gen		21,993	· · · · ·						-	· · · · · · · · · · · · · · · · · · ·						
5002	Elec Trans Ops-ROW-MO/CO/KS		1,580	1		<u> </u>						· · · · · · · · · · · · · · · · · · ·	1			1	
5023	Elec Trans Business Ops-Genl	t	23,646	t	t-—-	1	-1-		t	1	1	1	1	1	t	┨━───	1,460
5028	Transmission Eng MO-Gen	1	18,134											1	<u> </u>		
5030	Systems Operations_MO General	230	135,422	4,361	<u> </u>	<u>+</u>	46		·				1	18	<u> </u>	t	(
5032	Transmission Ops MO-Gen		17,394						· · · · · · · · · · · · · · · · · · ·			<u> </u>	<u> </u>	<u> </u>	·	╉─────	<u> </u>
5038	SCADA - General	<u> </u>	8,304		<u>+</u>				1	<u> </u>		1	+			<u>{</u> − −	<u> </u>
5080	V P Transmission Svcs	<u> </u>	17,978		<u> </u>	+	17	(0)	3,245	<u> </u>	118	<u> </u>		<u> </u>	<u> </u>	<u> </u>	<u> </u>
5083	Business Ops - Energy Delivery	<u> </u>	16,777		770	+	13		7,083	╂━━━━━━		<u>+</u> ────			<u> </u>	╉┅┈┅━───	┢━━━━━━
5090	Energy Del Products & Services	<u>+</u>	3,095		1	┼			3,500	<u> </u>			<u> </u>		<u>├</u>		<u>├──</u> ──
5100	VP of Network Management		8,019			+				<u>+</u>		<u> </u>	+	+	<u> </u>	+	ł
5130	MO Elec Business Support	<u> </u>	14,513			+			<u>∤</u>	<u> </u>		+			+	<u> </u>	
5190	General KS/CO/MO Gas Assets		3,183			+			2,327	ł	+		+		<u> </u>	┼━──━	<u> </u>
5250	MO Elec Engineering Service	<u> </u>	19,416		+	+	- {		<u></u> ,	t	+			+			<u> </u>
5250	MO Electric Planning & Design	<u> </u>	12,871		155	+	24		1	<u>+</u>	+	<u>†</u>	1	+	<u>+</u> ·	<u> </u>	╉─────
5252	UED Gas Planning & Design	+	3,709		I	+			722	+		+		<u> </u>	 	<u> </u>	┢────
5252	MO Electric Standards	+	13,797		t	+	-'+		+	┼┈ ━╸-	+	+	+	1	┼━━━━━	<u> </u>	ł
5253	Network Gas Stds & Safety Trng	<u> </u>	2,527		<u> </u>	+	31		250	<u>+ </u>	+	+	+	ł	<u> </u>	 	
	Forestry MO/CO/KS	<u> </u>	8,628		+	╆╾╾╸	<u> </u>			<u> </u>	<u>+</u>	╁━━━━━━	<u> </u>	<u> </u>	┼━───	┢────	├
5255 5257	UED Gas Technical Support	1	1,223		1	1			264	<u>+</u>	+	<u>}</u>	+	<u> </u>	1	<u> </u>	}
	Safety & Tech Trng-USU	<u> </u>	30,312		224	<u> </u>	286		10,545			+	<u> </u>	+	·}	<u> </u>	┝───-
5260		·			1,197		200			<u> </u>	1-1000	+	·	 	<u> </u>	<u> </u>	┢────
5304	VP of Network Operations		38,855			+		0	47,761	 	1,251	<u>+</u>	+	+		<u> </u>	L
5305	Net Ops Work Management	+	13,165		+			<u> </u>	<u>+</u> -	 	-{	 	I	<u>↓</u>	·	L	1
5352	General MO Elec Ntwrk Ops	·{	20,374		<u> </u>	·	\rightarrow		↓	┟ ╭ <u>─</u> ──	<u> </u>	<u> </u>	+	<u> </u>	1		L
5360	General Elec Measurement		17,061			╄───	_1		<u> </u>	<u> </u>	<u> </u>	-l	<u> </u>				
5361	Warrensburg Meter Shop	165				+			ļ	I							
5370	General Substation Maintenance	<u> </u>	8,389		+	+			<u> </u>						1		
5379	VP - Gas Field Operations	I	756												T		t
5381	Gen Gas Ntwrk Ops MO/KS/CO		3,685						I					T	1	1	t
5405	General MO Gas Networks		1,850		1		39		1		1	1	1	1	† — —	+	t
5490	General Gas Measurement		1,129										· · · · ·	1	<u>† </u>	+	<u>+</u>
5491	Small Volume Repair (CB)		705		I	T	- T		23	1	1	1	<u>† </u>	<u> </u>	+	<u>+</u>	+
5492	Large Volume/Warehouse (CB)]	1,059			Т	49		1	· · · · · · · · · · · · · · · · · · ·	1	1	+	+	+	+	<u> </u>
5493	Field Measurement	24	3,378	814		1	78	• • • • • • • • • • • • • • • • • • • •	279	<u> </u>		<u> </u>	1	2	<u> </u>	+	<u>+</u>
										·			<u> </u>	<u>-</u>	L 1	.L	

i

į

l :

i

ţ

Denul																
Regulato	ry Business Unit L&P											1	r	l —		· ·
Stateme	nt of IBU Allocated Charges by De															
12 Mont	IS Ended DECEMBER 31, 2002															
											·····		<u> </u>			
										-			1			
Name	ເສບ									1		·	<u> </u>	· · · -		
						· · · · · · · · · · · · · · · · · · ·					· · ·			· · · · · · ·		
Sum of S	um Total Amt		1	· · · · ·		<u> </u>	1	!		·		<u> </u>				
		1100	1101	1104	1106	1109	1199	1200	1201	1202	1.000	14004	4005	Line		
Dept/D	Description	Materials Stor	Materiale Pur	Matariale Smi	Purchase I an	Burchase Oth	Other Meteric	Local Phone S	1201	Collulas Dhan	1203	1204	1205	1206	1207	1208
	UPS-General	indionale oron		l materiale crit					CONT DISTANCE	Celular Phon	rayers	Phone System	Data Commu	Commun Equ	Radio Equipr	VOICE LECH I
	Producton		101		<u> </u>		47					+	l			
	Wholesate Customer SvcsA		- ····	 -			4/	<u> </u>	(1)		7				ļ	
	Regulated Mktg&DispatchA			_ · · ·	l	<u> </u>	I		102	393	167			ļ		
	Regulated Power Group			· · · ·			l	318	139	195	125		265	······	L	17
	Fuel and Purchased PowerA			<u> </u>				30	217	1	12	· · · · · · · · · · · · · · · · · · ·	<u> </u>	<u> </u>		
	Trade AdministrationA				<u> </u>				21	27		·		<u> </u>		
											1			1		
	Financial Mgmt-UPS		 	<u> </u>			L				<u> </u>					
	GSS Planning & Operations		 		L		<u>. </u>	0	9	2						
	GSS Financial Accounting		<u> </u>		· · · ·	Į	Į	_		L						
	GSS General Allocation		5	ļ	ļ	<u> </u>	ļ	2	15		12					
	GSS Administration		ļ		I			12	1	î		52				93
	GSS Cost Management	L					L		2							
	GSS ANR Pipeline	<u> </u>		L	L			L								
	UED Benefits Residual			ļ		<u> </u>	L								1	T
	UPS Benefits Residual			<u> </u>	1		L	1								
4420	GSS Benefits Residual															
4452	GSS Accounting Accruats														1	· · · · ·
	UED Accounting Accruals							1				1			1	
	UPS Accounting Accruals					1								1	1	t
5001	Elec Trans Ops-MO/SJ Gen				95	1		[76	62	38			1	¦	t
5002	Elec Trans Ops-ROW-MO/CO/KS				467					20	10	1		· · · · ·	1	
5023	Elec Trans Business Ops-Geni								33		35	1		<u> </u>		
5028	Transmission Eng MO-Gen						22		14					1	<u> </u>	
5030	Systems Operations_MO General			422			4	[31	212	21	1		<u> </u>		
5032	Transmission Ops MO-Gen			96				1	54							
5038	SCADA - General			1		1	1			12					<u> </u>	
5080	V P Transmission Svcs			1		1	25		37			· · · ·				
5083	Business Ops - Energy Delivery			1	1	1	1 1		29	(7)		<u> </u>			<u> </u>	<u> </u>
5090	Energy Del Products & Services				1	1	1		4		<u> </u>				·	·
5100	VP of Network Management	×	1	1		1	1	1	5				<u> </u>			
5130	MO Elec Business Support			1	1	1	1	1	44			<u> </u>		· · · · · · · · · · · · · · · · · · ·		· · · · ·
5190	General KS/CO/MO Gas Assets	f				1		†			11			+		· · · · · · · · · · · · · · · · · · ·
5250	MO Elec Engineering Service				1	<u> </u>	· · · · · · · · · · · · · · · · · · ·		32	6			<u> </u>			
	MO Electric Planning & Design	í	414				1				6		<u> </u>	<u> -</u>		
5252	UED Gas Planning & Design	1	1	i	1	1	0		4	18					+·	
5253	MO Electric Standards	Ì	1	1	1	t	58		<u>├</u>	<u>⊢ "</u>	<u> </u>		ł	<u> </u>	ł	
5254	Network Gas Stds & Safety Trng	Í	<u> </u>	ź	1	10	0			3				<u> </u>	ł	
5255	Forestry MO/CO/KS	1	t	t	4	 	t	<u> </u>	(40)			. <u> </u>	<u> </u>	<u> </u>	<u> </u>	· · · · · · · · · · · · · · · · · · ·
5257	UED Gas Technical Support	i	1	0		 	46	t					<u> </u>	<u> </u>	 	
5260	Safety & Tech Ting-USU		2		1	2,114	40		1					<u> </u>	1	
5304	VP of Network Operations	i	5		<u> </u>	1	t				38		<u> </u>		L	
5305	Net Ops Work Management	11	1	<u> </u>	+	ł	 	<u> </u>	3				I	L	38	
5352	General MO Elec Ntwrk Ops	·····	54	I		1	+			6			I			
5360	General Elec Measurement	í		t	<u> </u>	<u> </u>				148			L			
5361	Warrensburg Meter Shop		3,573	15		l		99	33	245	95					
5370	General Substation Maintenance			15	<u> </u>	+	149	<u> </u>		<u> </u>	26					
	VP - Gas Field Operations		ł	<u> </u>	ļ	÷		<u> </u>		251	40					I
	Gen Gas Ntwrk Ops MO/KS/CO		I	<u> </u>	<u> </u>		0			5					t	
		<u> </u>	 	<u>↓</u>		<u> </u>		ļ		7				r — —	<u> </u>	<u> </u>
5405	General MO Gas Networks General Gas Measurement	<u> </u>	<u> </u>		<u> </u>				2			1	· · · · ·	<u> </u>	t— —	
	Canaral (sag Maageuramant		50	1	I	1	1		0	6	T	1	<u> </u>	÷	<u> </u>	<u> </u>
5490		··			+									1	1	
5490 5491	Small Volume Repair (CB)		9				132		v		·	·		<u> </u>		
5490 5491 5492																

ł

.

•

2

rogaiato	ry Business Unit L&P														· · · · ·	<u> </u>
Statemer	nt of IBU Allocated Charges by Dei											·				<u> </u>
2 Mont	IS Ended DECEMBER 31, 2002														·	<u> </u>
			r									· · · ·				<u> </u>
	······································												<u> </u>	·		<u> </u>
Vame	IBU					·						·				L
vanie	IBU												l .			1
Sum of S	um Total Amt													1,		<u> </u>
		1209	1212	1213	1214	1215	1216	1217	1218	1219	1221	1222	1223	1225	1226	1228
DeptID	Description	Voice Tech S	Toll Free, Dec	Toll Free, Swi	Calling Card	Directory Listi	Directory Ass	Long Distance	Long Distance	Premium Call	SCADA Com	Badio Commi	Voice Networ	TeleConferen	Local Exchan	Dadio Tou
	UPS-General															Inadio Iow
029	Producton		1					<u> </u>				· · ·		323		<u> </u>
1039	Wholesale Customer SvcsA					· · · · · · · · · · · · · · · · · · ·									· · -	
	Regulated Mktg&DispatchA											· · · · ·		138		<u> </u>
	Regulated Power Group		<u> </u>		ł									58		L
	Fuel and Purchased PowerA					<u> </u>						·		11		
	Trade AdministrationA				· · ·									30		
	Financial Mgmt-UPS													2		
2301	GSS Planning & Operations				<u> </u>	<u> </u>	· · · · · · · · · · · · · · · · · · ·						L	. 8		
					<u> </u>									2		
	GSS Financial Accounting	·			<u> </u>	ļ										_
	GSS General Allocation				<u> </u>	L								1		
	GSS Administration		ļ		L		L	20							114	
	GSS Cost Management		1.				1							1		<u> </u>
	GSS ANR Pipeline												1	1		<u> </u>
	UED Benefits Residual		1											1		
4403	UPS Benefits Residual				1							f	1			
4420	GSS Benefits Residual				<u> </u>	1	<u> </u>			· · ·			<u> </u>	<u> </u>		┝───
	GSS Accounting Accruats				<u>†</u>					<u> </u>		·				<u> </u>
1474	UED Accounting Accruals		· · · · · · · · · · · · · · · · · · ·		<u> </u>	<u></u>							<u> </u>			
475	UPS Accounting Accruals				l	{						ļ	L	L		
	Elec Trans Ops-MO/SJ Gen						<u> </u>		ļ			[
	Elec Trans Ops-ROW-MO/CO/KS				h									205	_	
			i			ļ			L							
	Elec Trans Business Ops-Gent					ļ		<u> </u>						24		
	Transmission Eng MO-Gen					Į				L					· · · ·	
	Systems Operations_MO General	· · · · · ·			L	<u> </u>										
5032	Transmission Ops MO-Gen												T			
	SCADA - General											I	· · · ·		F	1
	V P Transmission Svcs											· · · · · · · · · · · · · · · · · · ·		128		<u> </u>
	Business Ops - Energy Delivery	-												92		<u> </u>
	Energy Del Products & Services												·	12		<u> </u>
5100	VP of Network Management		-		· · · · ·	1							· · · · ·	53		
5130	MO Elec Business Support				1	·			t · · ·				 			
	General KS/CO/MO Gas Assets			· ·			i						· · · · ·	32		
	MO Elec Engineering Service				1	-							<u> </u>	14	·	
251	MO Electric Planning & Design							<u> </u>						13		
	UED Gas Planning & Design				 								·			
	MO Electric Standards		<u>† · ·</u>		<u>+</u> −·──				·							
	Network Gas Stds & Safety Trng		<u> </u>				l			. <u> </u>				57		
	Forestry MO/CO/KS				<u> </u>				L					1		
						<u> </u>							· · · · -	1	· · · ·	
	UED Gas Technical Support								<u> </u>					1	· · · · · · · · · · · · · · · · · · ·	— —–
	Safety & Tech Ting-USU														— — — — — — — — — — — — — — — — — — —	t
	VP of Network Operations]							<u> </u>	146		·
	Net Ops Work Management									· · ·		<u> </u>			· · · · · · ·	<u> </u>
	General MO Elec Ntwrk Ops												t	852		<u> </u>
360	General Elec Measurement						- · · · · · · · · · · · · · · · · · · ·	i	<u> </u>			<u> </u>			<u> </u>	I
361	Warrensburg Meter Shop				· · · · · · · · · · · · · · · · · · ·	<u> </u>	·		167	···			<u> </u>	8		L
	General Substation Maintenance		i	<u> </u>	<u> </u>	<u> </u>			10/							
	VP - Gas Field Operations		t		<u>†</u>	<u> </u>	<u> </u>		<u> </u>			L				
	Gen Gas Ntwrk Ops MO/KS/CO		<u> </u>		 	l	ł							4		
			 		ļ					L				19	i — —	·
	General MO Gas Networks				L				44					· · · · ·	 	h
	General Gas Measurement													6		I
	Small Volume Repair (CB)	-				1			· · · ·				t	<u> </u>	· · · · · · · · · · · · · · · · · · ·	L
492	Large Volume/Warehouse (CB) Field Measurement										· · · · · · · · · · · · · · · · · · ·		·			<u> </u>

ioguiau	ory Business Unit L&P									· · ·				1	ł	
stateme	nt of IBU Allocated Charges by De	<u> </u>						<u> </u>			·····		[<u> </u>	· -		
2 Mont	hs Ended DECEMBER 31, 2002							· · · ·		i					·	· · · · · · · · · · · · · · · · · · ·
														· · ·		<u> </u>
							· · · · ·									
Vame	IBU	1			1				_ · ·							
		·							·		·	· · · ·				
Sum of S	Sum Total Amt					1			ļ		1		<u> </u>		<u> </u>	
		1229	1230	1299	1300	1301	1302	1303	1304	14000						
DeptID	Description		Cellular Data	Other Comm	Mainframe H	Software Cor	DC Supplies	1303	1304	1309	1310	1311	1399	1400	1401	1402
	UPS-General		Condial Data			Soliwale Cos	Tro Supplies	Computer Eq	Comp wrkstn	Printer Hrown	WINTEL Serv	MidrangeSen	Other IT Cost	Ind Dues/Fee	Ind Dues/Fee	Maps Ch
	Producton							· · · ·								
	Wholesale Customer SvcsA		+			562	84							48		
	Regulated Mktg&DispatchA	1	3				23		371					169	82	
	Regulated Power Group		3			636	213		21					58	106	
	Fuel and Purchased PowerA						8			1				235		
	Trade AdministrationA					261			80							
	Financial Mgmt-UPS								7							
		<u> </u>												99		
	GSS Planning & Operations	┥━	+			193	I	<u> </u>	ļ		L			4		
	GSS Financial Accounting						<u> </u>		0			1				
	GSS General Allocation					93		ļ		L				59		
	GSS Administration				ļ	0	Į	I						8		
	GSS Cost Management	ļ	+			ļ	l							3		
	GSS ANR Pipeline	ļ	l	ļ	k		1			L						Г [.]
	UED Benefits Residual	1	· · · · ·		l	I		1								
	UPS Benefits Residual										1		1			
	GSS Benefits Residual			I								1	1			
	GSS Accounting Accruals			I					ſ							
	UED Accounting Accruals										· · · ·					
	UPS Accounting Accruals												1			
	Elec Trans Ops-MO/SJ Gen								L		1			111		
	Elec Trans Ops-ROW-MO/CO/KS													0	<u> -</u>	<u></u>
5023	Elec Trans Business Ops-Genl	<u> </u>									1				<u> </u>	<u> </u>
	Transmission Eng MO-Gen	1														
5030	Systems Operations_MO General]											· · · · ·			
	Transmission Ops MO-Gen									1						
	SCADA - General									<u> </u>	†				ł	
	V P Transmission Svcs			2		21	9		76	1	h	<u> </u>			1	
	Business Ops - Energy Delivery					11	1				 			16	<u> </u>	<u> </u>
	Energy Del Products & Services						1	-	<u> </u>				<u> </u>		·	
	VP of Network Management										— —		<u> </u>	6		
	MO Elec Business Support			T		1			95	t	<u> </u>				<u> </u>	
5190	General KS/CO/MO Gas Assets				1	1		† · · · · · · · · · · · · · · · · · · ·	5				<u> </u>			
5250	MO Elec Engineering Service			1	1		1		<u> </u>	····	· · · · · · · · · · · · · · · · · · ·	 	I			·
5251	MO Electric Planning & Design			1	1	47		 	t		<u> </u>		<u> </u>		<u> </u>	├
5252	UED Gas Planning & Design				T	1	1	1	†	i			188			
	MO Electric Standards		1.			· · · · ·		1	t		t	1	188	4	1	<u> </u>
5254	Network Gas Stds & Safety Trng		· · · · · · · · · · · · · · · · · · ·		1	10	_			<u> </u>	<u> </u>	<u> </u>	<u> </u>	23		
5255	Forestry MO/CO/KS		1		1		1		<u> </u>	<u> </u>		<u> </u>	 	20	0	
5257	UED Gas Technical Support				Π		1	†	<u>†</u>	t	<u>+</u>	<u>├ · ── ·</u>	<u> </u>	4		ļ
5260	Safety & Tech Tmg-USU		1	T	1	96	1	1	55	<u> </u>	<u> </u>	<u>+</u> .	<u> </u>	1		ļ
	VP of Network Operations				1	40	1	<u> </u>	203	t	<u> </u>		<u> </u>	662	3	
	Net Ops Work Management				1	† <u>**</u>	† • • • • • • • • • • • • • • • • • • •	t	203	 				86	L	
5352	General MO Elec Ntwrk Ops	1	1	l	1	t	— ———		<u>├───</u> °		l	├	<u> </u>			
	General Elec Measurement	1	1	t	1	· · · ·	t	I	t			<u> </u>				L
	Warrensburg Meter Shop		1	t	<u> </u>			<u> </u>		-	 		<u> </u>			
	General Substation Maintenance			†	+	+	<u>├──</u>	<u> -</u>	<u> -</u>	·						
5379	VP - Gas Field Operations		<u> </u>	t	t	<u> </u>	 	 -	ŀ	 	L	ļ				
	Gen Gas Ntwrk Ops MO/KS/CO		+		<u> </u>	 	<u> </u>			<u> </u>	ļ					
	General MO Gas Networks	l	+		<u> </u>	l	l		7	l					·	<u> </u>
	General Gas Measurement		<u> </u>	<u> </u>	<u> </u>		L	L								<u>⊢ – –</u> –
	Small Volume Repair (CB)				··	↓	·	l						1	5	
		<u> </u>		ļ												
	Large Volume/Warehouse (CB)		<u> </u>	ļ	<u> </u>								<u>↑ </u>			<u> </u>
493	Field Measurement	1	1	l	L		1		12	· · · · ·	· · · · · · · · · · · · · · · · · · ·		<u> </u>		38	

.

٦

ſ

ł

regulati	ory Business Unit L&P															
tateme	nt of IBU Allocated Charges by De	1	ĺ									· · · · · · · · · · · · · · · · · · ·				. <u> </u>
2 Mont	hs Ended DECEMBER 31, 2002		Ì							1						
								-							i — — —	
												<u> </u>				
													· · - ·	<u> </u>		
lame	IBU						l									I
																L
Sum of S	Sum Total Amt															
		1403	1404	1405	1406	1407	1408	1409	1410	1411	1412	1413	1414	1416	1417	1419
DeptID	Description	Office and Wa	Postage and	Utilities	Janitorial Serv	Equipment &	Office and Eq	Security Expe	Safety and M	Printing Exce	Cash Over an	Co Dues/Fee	Co Dues/Fee	Economic De	Office Rent/Le	MEALS for
026	UPS-General									12		1	1	1		
029	Producton		36						227	23		·	1		h	6
039	Wholesale Customer SvcsA	249	58							32		2,128	<u> </u>	-		29
	Regulated Mktg&DispatchA	680	71			166				185		2,120	ł			28
	Regulated Power Group	961	18			100		ł						<u> </u>		
		901								16		<u> </u>			 	2
	Fuel and Purchased PowerA		45							138						
056	Trade AdministrationA	7														
057	Financial Mgmt-UPS		3				1			9			L	I	1	_
301	GSS Planning & Operations	7	_	<u> </u>		7	Į	Į							3	
	GSS Financial Accounting	0														
304	GSS General Allocation	231				73	19			4					2,406	1
2308	GSS Administration	27	3			7					2	1	1	1	4	
2309	GSS Cost Management	7	2			6						1	1	1	3	· · · ·
2317	GSS ANR Pipeline	1	i – – –	1	l	r	1	1	1	1	1	1	1	T	1	r
402	UED Benefits Residual		†	1	1	t	1	† ·-	1	†	t	t	1	1	1	t
4403	UPS Benefits Residual			+											<u> </u>	
420	GSS Benefits Residual							+	·	<u>+</u>	ł		 		· · · · · · · · · · · · · · · · · · · ·	
							· · · · · · · · ·					+	+	ł		
1452	GSS Accounting Accruals									<u> </u>		<u> </u>			Ļ	_
474	UED Accounting Accruals												.i		<u> </u>	
475	UPS Accounting Accruals															
5001	Elec Trans Ops-MO/SJ Gen	1,084							1	58						1
5002	Elec Trans Ops-ROW-MO/CO/KS		12							5		11				
5023	Elec Trans Business Ops-Genl	2			1,107				1	1				1		
5028	Transmission Eng MO-Gen							I							1	<u> </u>
5030	Systems Operations_MO General		160	183	2,234	2,650	1,278	1	T T	4		1	1		1	
5032	Transmission Ops MO-Gen			2					1				1		1	<u> </u>
5038	SCADA - General	1	· · · · ·		<u> </u>					3	1		+	+	· · · · · · · · · · · · · · · · · · ·	<u> </u>
5080	V P Transmission Svcs	174	35					1		176		264	1		+	<u> </u>
5083	Business Ops - Energy Delivery		3				ł			5						
5090	Energy Del Products & Services				1		-		+		{				·	<u> </u>
5100	VP of Network Management	<u> </u>						··	ł	4		144		-{	·	
			1	+								144	·			<u> </u>
5130	MO Elec Business Support		•			<u> </u>			+	93				<u> </u>	L	
5190	General KS/CO/MO Gas Assets		8						· · · · ·							
5250	MO Elec Engineering Service		0	·	i .	1				20			1			
5251	MO Electric Planning & Design	11		L				<u> </u>		25						
5252	UED Gas Planning & Design		3							1					1	1
5253	MO Electric Standards	5										<u> </u>			1	<u> </u>
5254	Network Gas Stds & Safety Trng	21	26	1		22		1	1	156	1			1	1	†
5255	Forestry MO/CO/KS		10				1	T		437	1	1	1	1	<u> </u>	<u> </u>
5257	UED Gas Technical Support		2		3	1	1	1 1	<u>†</u>	166	1	1	+	1	· · · · — — — — — — — — — — — — — — — —	┢───
5260	Safety & Tech Trng-USU	194			<u> </u>	15	1	<u>+</u>	465		1	25	+	+	+	<u> </u>
5304	VP of Network Operations	166			1 -		+	+	+	51			<u> </u>	+		1
	Net Ops Work Management	100	2		+	ł	├ ───	+				 	<u> </u>			1
5305	General MO Elec Ntwrk Ops	317			· ·			+		5						
5352								 		15	<u> </u>	+	I			
\$360	General Elec Measurement	89			Į		16									
5361	Warrensburg Meter Shop	13	109				23	L	21							
5370	General Substation Maintenance		<u> </u>				1								T	t
5379	VP - Gas Field Operations		0				1	1			T ··· ··	+	+	1	+	<u> </u>
5381	Gen Gas Ntwrk Ops MO/KS/CO	1		1	Π			1	1	2	1	1		<u> </u>	+	
5405	General MO Gas Networks				1	1	1	1	<u> </u>		<u> </u>		+		+	┢
5490	General Gas Measurement	1	1 1	122	60	43	1	2	<u> </u>	· · · · · ·	+	+		+		<u> </u>
5491	Small Volume Repair (CB)	†	0				<u>↓ </u>	<u>+</u>	+			<u> </u>			<u> </u>	
	Large Volume/Warehouse (CB)	o					┫	<u> </u>	<u> </u>	3		2	I			
5492						+ · · · · · · · · · · · · · · · · · · ·	 	Į	0		L					
493	Field Measurement	<u> </u>	1	(83)	4	4	1.		3	4						t

.

SCHEDULE BRA-4 Page 5 of 42

Į,

ţ

Tegulal(ry Business Unit L&P	1		<u> </u>	1	<u> </u>									1	1
stateme	nt of IBU Allocated Charges by De	۹.			L						[· · ·	· · ·		
2 Mont	hs Ended DECEMBER 31, 2002															
									·				-			
													·			
lame	IBU							···· ··		1						<u></u> .
_		· · ·														
um of S	Sum Total Amt		L		<u> </u>			·			1	L				
	i diai Amit															
Jan HD	Desident	1420	1499	1503	1600	1601	1602	1603	1604	1605	1606	1607	1608	1698	1699	1701
	Description	Corporate As	Other Office	Ins Workers C	Air Transporte	Rental Car Ex	Mileage Reim	Parking Fees	MEALS - 509	Lodging	Entertainmen	Entertain Cus	Transportatio	Unused Airlin	Other Travel	Uniforms
	UPS-General	<u> </u>	(108)							L					1	
	Producton	<u> </u>	880		170	152	1,386	6	638	911				1	55	
	Wholesale Customer SvcsA]	2,987		1,410	428	904	83	630	1,979	441				47	
	Regulated Mktg&DispatchA		373		702	233	359	47	274	669	25				53	
	Regulated Power Group		69		399	92	758	18	923	326			†		2	
044	Fuel and Purchased PowerA		3		335	25	146	16							7	
056	Trade AdministrationA		8	I	65		19								<u>├</u>	
057	Financial Mgmt-UPS		4		1		38		18		48					
	GSS Planning & Operations		15		32	21	0						ł			
	GSS Financial Accounting	+	1 1		3		В		19					├ ── · ─	 	
	GSS General Allocation	<u> · · ·</u>	28		109	33	50					ł			0	
	GSS Administration	+			- 103	+	 0								4	_
	GSS Cost Management	†	+ "	 	 -				4	2			+		l	L
	GSS ANR Pipeline	+	+	<u> </u>	<u> </u>	1	0	_0		L			L			L.
		+	<u> </u>	l	l	 				I	I		ļ.,			
	UED Benefits Residual			 	ļ		<u> </u>	<u> </u>	ļ	ļ						
	UPS Benefits Residual	ļ		ļ	ł											
	GSS Benefits Residual															h
	GSS Accounting Accruals		18		ļ								1			
	UED Accounting Accruais		496								1		1	· · ·	(6,790)	<u>+</u>
1475	UPS Accounting Accruals		319							· · · · ·			1			
	Elec Trans Ops-MO/SJ Gen		209		39	24	434	4	305	100					4	ł
	Elec Trans Ops-ROW-MO/CO/KS		3		14		162	2	31			1 ·····		<u>- · · ·</u>	<u>+</u> [∓]	+
	Elec Trans Business Ops-Genl		601		753	394	782						<u> </u>		4	
5028	Transmission Eng MO-Gen		31	1	1		102		111					+	i i i i i i i i i i i i i i i i i i i	
5030	Systems Operations_MO General		401	1	365	95	880							+	14	
5032	Transmission Ops MO-Gan		4				371		48		19		-		2	I
5038	SCADA - General		5		129	17	336	ė ė						·		
	V P Transmission Svcs		34		423	160	221	22					<u> </u>	L	9	
	Business Ops - Energy Delivery		91		164	34	166							(14)		
	Energy Del Products & Services		7	-											2	
	VP of Network Management		63				155		19						11	
	MO Elec Business Support		03	l	61	30	72								1	
5190	NO Elec Business Support						211		116						79	
5190	General KS/CO/MO Gas Assets	÷	20		29		111	<u> </u>	50						1 1	<u> </u>
	MO Elec Engineering Service		344			l	35		73					- ··	0	<u> </u>
	MO Electric Planning & Design	 	1			19	198		25			1		i	6	
	UED Gas Planning & Design		26	Į	15	10	96	1	38				1	<u> </u>	2	
	MO Electric Standards		1,121			60			38	49			1	<u> </u>	<u> </u>	<u>├</u>
254	Network Gas Stds & Safety Trng	1	74			3	17		25				1	<u> </u>	(0)	
	Forestry MO/CO/KS		47			5	348	8				— ——	t	+		
	UED Gas Technical Support	1	12		19	10	44						I	<u>├ </u>	(5)	
6260	Safety & Tech Trng-USU	1	1,078		296	338	2,329	14					t	 	1	<u> </u>
304	VP of Network Operations		294		807	131	373		388			<u> </u>	<u>†∙</u>	ł	11	L
305	Net Ops Work Management		18		269	410	105	22	500		9			<u> </u>	137	I
	General MO Elec Ntwrk Ops		1		1	t	443	<u> </u>	97		<u> </u>	·	÷	 	18	I
	General Elec Measurement	1	138	 	t	t·	572	<u> </u>	188		<u> </u>					
	Warrensburg Meter Shop	1		h	<u> </u>	 	80	 _					<u> </u>		4	
	General Substation Maintenance	1	16	ł	1,208	103			108		<u> </u>					
	VP - Gas Field Operations	+	4				798								8	
	Gen Gas Ntwrk Ops MO/KS/CO		4	<u> </u>	4		9		-							
		<u> </u>	·	i	7	<u> </u>	164	1	* .		L.		1		3	
	General MO Gas Networks	Į	┢				132		48	149		· · · · · · · · · · · · · · · · · · ·	<u> </u>		<u> </u>	┝
· · · · · · · · · · · · · · · · · · ·	General Gas Measurement	ļ	43		1		8	0					l — — —	ł		┢
	Small Volume Repair (CB)		t				1							<u>├</u>	<u> </u>	
	Large Volume/Warehouse (CB)						· · · · ·	<u> </u>	17				<u> </u>	<u> </u>	0	
493	Field Measurement		1		17	14	18	0			— ———————————————————————————————————				0	
		·	· · · ·	-	<u> </u>	L	L 10		86	165	1				3	· · · · ·

í

| | |

Regulat	ory Business Unit L&P			[1								·			
Stateme	int of IBU Allocated Charges by De				+							·				
12 Mont	hs Ended DECEMBER 31, 2002				<u>+</u>											
						· ·										
							<u></u>			· ·			·			
Mame	IBU									<u>-</u>						
Name	180															
C			<u> </u>	<u> </u>	<u> </u>		<u>i </u>			<u> </u>						
Sum of a	Sum Total Amt										-					
-		1702	1704	1705	1706	1707	1708	1709	1710		1712	1713	1715	1716		1718
DeptiD	Description	FICA (OASDI	FUTA	SUTA	Medicare	Other Payroll		401K Employ	Pension Emp	ESCP	Non Qualified	Employee Gif	Benefits Heal	Benefits Life I	Benefits Educ	Benefits AD8
1026	UPS-General						175						1			
1029	Producton			L			825	_								
1039	Wholesale Customer SvcsA				1		1,512				327	42				
1042	Regulated Mktg&DispatchA						1,393				45	84	1			
1043	Regulated Power Group						273					2,625				
	Fuel and Purchased PowerA)				1	424			1	432		1	<u> </u>		
1056	Trade AdministrationA				T		377						1			
1057	Financial Mgmt-UPS			1		1	133	<u> </u>		T						
2301	GSS Planning & Operations									1						
2303	GSS Financial Accounting			1	1	1	12			1			1	↓· =		
2304	GSS General Allocation	1	1	1	T	1	40			1	1		t			
2308	GSS Administration	1	1	1	1	1	1	†		·	<u> </u>		5	t		l ·
2309	GSS Cost Management	<u> </u>	1	1	1	1	1	†	t	1	1	t	<u> </u>	 		t
2317	GSS ANR Pipeline		t	<u> </u>	1	1	1		t	<u> </u>	1	<u> </u>	+	<u> </u>		
4402	UED Benefits Residual		<u>├──</u> ─	1	1	1	†	125,079	r	58,614	1	5,607	280,917	8,546	6,541	1,732
4403	UPS Benefits Residual	<u> </u>			· [····			36,948		17,315		1,798		2,208	2,998	
4420	GSS Benefits Residual	· · · · · · · · · · · · · · · · · · ·					<u> </u>	1,012	761			1,730	2,010		2,995	561
4452	GSS Accounting Accruais	1,111	21	10	290	(1,434	<u> </u>	1,01					2,010		35	
4474	UED Accounting Accruals	154,970	3,137													
4475	UPS Accounting Accruais	36,704	632			(34,241								<u> </u>		
5001	Elec Trans Ops-MO/SJ Gen	30,704		+''	10,047	(34,241								L		
5002	Elec Trans Ops-ROW-MO/CO/KS			 		<u> </u>	55 26			· · · ·	296					
5023	Elec Trans Business Ops-Geni			+			316						· · · · · · · · · · · · · · · · · · ·			
5028	Transmission Eng MO-Gen			+			310			· · · · · · · · · · · · · · · · · · ·	· · · · ·					
5020	Systems Operations_MO General				· • · · · · · · · · · · · · · · · · · ·								ļ	L		
5032		· · ·	<u> </u>				220						2	L		
	Transmission Ops MO-Gen		 			ł	<u> </u>									
5038	SCADA - General		└── ─		<u> </u>	ļ	2									
5080	V P Transmission Svcs						966			<u> </u>	538	5				_
5083	Business Ops - Energy Delivery						22	<u> </u>		I						
5090	Energy Del Products & Services		Ļ	· 		<u> -</u>	<u> </u>			<u> </u>				I		
5100	VP of Network Management			-			+			I				·		
5130	MO Elec Business Support			·												
5190	General KS/CO/MO Gas Assets		<u> </u>				31									
5250	MO Elec Engineering Service		l													
5251	MO Electric Planning & Design		<u> </u>	ļ	·		8					30				1
5252	UED Gas Planning & Design		<u> </u>	l		ļ	4						1			
5253	MO Electric Standards		L	1		L								r		–
5254	Network Gas Stds & Safety Trng												0	<u> </u>		<u> </u>
5255	Forestry MO/CO/KS			1					-	1	1	1	<u> </u>	I	i	· · · · ·
5257	UED Gas Technical Support						1			1	1	1	0	t		<u> </u>
5260	Safety & Tech Ting-USU	1					304	T		T	1	32		<u> </u>	┢━━──┥	h
5304	VP of Network Operations											<u> </u>	<u> </u>	<u>├</u> ───		·
5305	Net Ops Work Management						395				· · ·	<u> </u>	<u> </u>	t——		
5352	General MO Elec Ntwrk Ops								i	1	1	175	+	<u> </u>	· · · · · · · · · · · · · · · · · · ·	<u> </u>
5360	General Elec Measurement	1	1		T	1	14	<u> </u>	1	1	<u> </u>	+ <u>-'</u> ''		<u> </u>		
5361	Warrensburg Meter Shop		1	1	T	1	1	<u> </u>	<u> </u>	1	1	l	<u> </u>	<u>+ </u>	<u> </u>	
5370	General Substation Maintenance	1		1			2	t		1	<u>├────</u>	+		<u> </u>	— <u> </u>	
	VP - Gas Field Operations	1		1	1	<u> </u>			— —	<u> </u>	<u> </u>	ł				
5379		l ·	<u> </u>	1	1	t	37			┢───	·	<u> </u>				
5379 5381	Gen Gas Ntwrk Ops MO/KS/CO									1						
5381	Gen Gas Ntwrk Ops MO/KS/CO		ł					· · · · · · · · · · · · · · · · · · ·				<u> </u>				
5381 5405	General MO Gas Networks		<u> </u>				9					<u> </u>				
5381 5405 5490	General MO Gas Networks General Gas Measurement						9									
5381 5405 5490 5491	General MO Gas Networks General Gas Measurement Small Volume Repair (CB)						9									
5381 5405 5490	General MO Gas Networks General Gas Measurement						9									

ſ

Ļ

1

i

s i s

...

į.

;

1

i

÷

Regulato	ry Business Unit L&P									í		1				
Statemer	nt of IBU Allocated Charges by De			l								ł				
12 Month	is Ended DECEMBER 31, 2002												·			(
					<u> </u>		<u> </u>			·	· · · · · · · · · · · · · · · · · · ·					
					1	1										r
Name	IBU								· · ·	ł	· · · · · · · · · · · · · · · · · · ·		<u> </u>			i
			<u> </u>	l	· · · · · · · · · · · · · · · · · · ·		·									<u> </u>
Sum of S	um Total Amt		Į]		<u>l</u>		l			L	L	<u> </u>			í
Guin ol G		1719	4700	4 10 4	4395	4.000										
DentilD			1723	1724	1725	1726	1727	1729	1730	1731	1798	1799	1800		1802	1803
	Description	Benetits SFA	Benefits Sugg	Helocation Ex	Benetits Supp	Benefits Rest	Benefits LT &	Benefits Grea	Benefits Emp	Long Term In	BENEFITS LO	Benefits Othe		Accounting Se	Tax Services	Audit Servic
	UPS-General		<u> </u>	ļ									138			
	Producton		L	ļ	<u> </u>								17,148			L
	Wholesale Customer SvcsA						L	118				1	5,474			
	Regulated Mktg&DispatchA		33	9,772				486		L		3				
	Regulated Power Group		<u> </u>	<u> </u>				106					7,340			[
	Fuel and Purchased PowerA		14	3,943									162			
	Trade AdministrationA		L					165				3				
	Financial Mgmt-UPS	<u> </u>					{				1					
	GSS Planning & Operations	L		24				6								
	GSS Financial Accounting							15				1		124		· · · · ·
	GSS General Allocation							12		-		5	3,250	1	<u> </u>	<u> </u>
	GSS Administration						I	3			1		1	T	1	·····
2309	GSS Cost Management			1			1	3		1	- · · ·		+ · · · · · · · · · · · · · · · · · · ·			<u> </u>
2317	GSS ANR Pipeline	1	1	1	7		T		· · · · ·	1	1	t	<u> </u>	1	<u> </u>	— —
4402	UED Benefits Residual		1		16,540	1	5.336		(63,438)		(579,568)	d	914	1	· · · · ·	53
4403	UPS Benefits Residual		1	1	(8,190)	1	1,498		(17,777		(153,933)		212	i	<u>†</u>	12
	GSS Benefits Residual	96	1		1		39	· · · ·	(765		(4,222		7			· · · · · · · · · · · · · · · · · · ·
	GSS Accounting Accruals	+ <u>-</u> -	1		<u> </u>	48			<u>(100</u>)		17,222	' 	+	<u>├</u>	· · · ·	ł
	UED Accounting Accruals		†	1	+	85,402			·	0		0				<u> </u>
	UPS Accounting Accruals		1		· · · · · · · · · · · · · · · · · · ·	- 00,102				(2,672						
	Elec Trans Ops-MO/SJ Gen		+ · · · · · · · · · · · · · · · · · · ·						<u> </u>	12,072		.	157	+		<u> </u>
	Elec Trans Ops-ROW-MO/CO/KS	<u> </u>				<u> </u>				+			521	+ · · · · · · · · · · · · · · · · · · ·		÷
	Elec Trans Business Ops-Genl		5	3,077	· · · · · · · · · · · · · · · · · · ·		+			<u> </u>			4,030		·	
	Transmission Eng MO-Gen		†	1			<u>+</u> -	15		┢━───	<u> </u>	10			<u> </u>	<u> </u>
	Systems Operations_MO General		90	3.866				15	·	¦				<u> </u>		l
	Transmission Ops MO-Gen		16		÷	<u> </u>		16	ł	 	·	1				<u> </u>
	SCADA - General		·					· · · · ·	<u> </u>	<u> </u>		<u> </u>			·	
	V P Transmission Svcs	<u> </u>	· · · · · ·	·	+	ł	<u> </u>	61					· · · · · · · · · · · · · · · · · · ·			ļ
	Business Ops - Energy Delivery		· · · · · · · · · · · · · · · · · · ·					13				559	8,636	360		L
	Energy Del Products & Services		· · · · · · · · · · · · · · · · · · ·	167		+	 	5			···		<u> </u>			L
	VP of Network Management	_	i			<u> </u>										└───
	MO Elec Business Support				+	<u> </u>		18	ł			57	11,762	L		L
	General KS/CO/MO Gas Assets		h	+	·	+		18	·				<u> </u>	ļ		
	MO Elec Engineering Service		<u> </u>	<u></u>	· · · ·	·	┢───~									
								3				L				
	MO Electric Planning & Design		<u>↓</u>	↓		ł	·	<u> </u>		L	L	11			1	<u> </u>
	UED Gas Planning & Design		2				 _	4	l	I			1			<u> </u>
	MO Electric Standards	<u> </u>	+	ł	·	<u> </u>		·		Į	L					
	Network Gas Stds & Safety Trng	<u> </u>	0	+		· · · · · ·	 _	I	<u> </u>	·			21		l	
	Forestry MO/CO/KS	L	+	h	+		ļ	11						I		
	UED Gas Technical Support	└──	1		Ļ	ļ	+	. 10								
	Safety & Tech Tmg-USU	<u> </u>	3	<u> </u>		I		694						1		<u> </u>
	VP of Network Operations	<u> </u>	+	ļ				40				347	13,107	1		
	Net Ops Work Management	<u> </u>	7	+		L	L	19			1	1	1	1		<u> </u>
	General MO Elec Ntwrk Ops	L	.l	<u> </u>		ļ	L	237					8,680	<u> </u>	†	— —-
	General Elec Measurement	L	8			1		11			T		1	<u> </u>	<u> </u>	t
	Warrensburg Meter Shop	L	37					11		1		7	1	<u> </u>	·	t
	General Substation Maintenance		8	1				120		1	1	† <u>'</u>	1	†	·	<u> </u>
	VP - Gas Field Operations					1		12	1	1	<u> </u>	27	95	 		<u> </u>
	Gen Gas Ntwrk Ops MO/KS/CO				T	1	1	· · · · · · · · · · · · · · · · · · ·		<u> </u>	t	<u>├──</u>	112	+	<u>+</u>	<u> </u>
	General MO Gas Networks		1	1			<u> </u>	<u> </u>	·	I	<u> </u>	<u> </u>		┢────		<u> </u>
	General Gas Measurement	Г <u> </u>	Ö	1	1	1	<u> </u>		1	<u>├</u>	+	┨─────	 	<u> </u>		
	Small Volume Repair (CB)		3		+	<u> · </u>	<u> </u>		<u> </u>	·ł	<u> </u>	<u> </u>				
	Large Volume/Warehouse (CB)	-	2		1	<u>+</u> ··	ł	<u>├───</u> `	· · · · · · · · · · · · · · · · · · ·	┢────	·	<u> </u>	L			
	Field Measurement		6		<u> </u>		+	┝────	ļ	<u> </u>		<u> </u>				
	riona modeuroritorit		<u> </u>	(1	1	1	1	1	· -			1			·

i.

1

.

1

ry Business Unit L&P				L					-						
nt of IBU Allocated Charges by Dep							· ·			· · ·		<u> </u>			
IS Ended DECEMBER 31, 2002	-				·····						· ·				
													F		
											· · · ·				
IBU												· · · ·			
							· · · · · · · · · · · · · · · · · · ·						·	ŀ	<u> </u>
um Total Amt		L		L		<u> </u>	· · · · · · · · · · · · · · · · · · ·		! <u>.</u>		<u> </u>	i	L		
	1804	1805	1806	1807	1808	1809	1810	1811	1910	1912	1914	1015	1017	1010	14840
				Geological Fe	Engineering P	Consulting Fe	Benefit/Payrol	Directors Fee	Natagement	Collection Ac	Trop Trimmin	Canada Can/C	Tomo Employ	Telementek	1819
UPS-General	Company of				Linginooring r	Consularing 1	Donoint ayio	0110000131 86	wanagement	CONSCION AG		Consti Fee/C	Temp Employ	Telemarkeung	Un-Line Se
	_					12 536			<u> </u>	·					<u> </u>
		<u>† · · · · · · · · · · · · · · · · · · ·</u>	t						┢────						22
		t			1		t				┼	2 66 1		· · · · · · · · · · · · · · · · · · ·	8,19
		1	1			2 042						5,001			0,19
	7,792	1	t		539		1	i	 _		····-	<u> </u>	200	<u> </u>	22
			1	<u> </u>				·			<u> </u>		† ·		
		l		t	t		t		<u> </u>		t	l	t	 	{
	<u> </u>	1	1	T	i			t · · · —	1	t	<u>+</u>	<u> </u>	1		
GSS Financial Accounting			1	1	1			1	<u> </u>	l	1	<u>+</u>		1	⁶
	·····	1		i	1	1	1	1	i	I	1	t	t	<u> </u>	
		1	1		1	1	1	t	<u>† · · </u>	t	1	 	· · · · · · · · · · · · · · · · · · ·	t	
	<u> </u>	1	1	1	1	T	1	t	T	<u> </u>	<u> </u>	<u>†</u>	1 ·		+
		-	1	1	1	1	1		<u> </u>	t	<u> </u>	t	1		+
			1			29,947	907		1	1	1	<u>├</u>	A1	<u> </u>	+
UPS Benefits Residual		1	1	1	1				1	1		· · · · · · · · · · · · · · · · · · ·		· · · ·	<u>+</u>
GSS Benefits Residual		1	1	1								t			·
GSS Accounting Accruals				1	1	68					1	· · · · · · · · · · · · · · · · · · ·	<u> </u>		
UED Accounting Accruals			1		•	1,005					1	f			
LIPS Accounting Accruals	「					1				1	1	f			-
									1	1			1	-	<u>+</u> −
									1			110			
Elec Trans Business Ops-Genl					1	2,939	1						1		<u>+</u>
												1 ·····			1
						56					1	1	747		3.68
											1		· · · · · ·		1
			1											·	1
		1									1				1
		l									1				t
					ļ										·
VP of Network Management		ļ	ļ	ļ		63				1					t—
MO Elec Business Support															
						83	L					_			
									L						1
MO Electric Planning & Design		Į	{	<u> </u>				<u> </u>	<u> </u>		l		151		1
		ł	+	 -	+	49	┥───-	·	·	 			1		L
		<u> </u>	·				<u> </u>		l	ļ	<u> </u>		1		
Forestry MO/CO/KS		<u> </u>		1	15	25	ł		ł	L	 	I	63		
UED Gas Technical Support		+	 	+	+				ł	↓	2,628		1		
Safety & Tech Tmg-USU		+	ł	+				<u> </u>	+	ł	<u> </u>	<u> </u>	1		
		<u> </u>			+			h ·	<u> </u>	+		├ ────	637		
			· · · · · · · · · · · · · · · · · · ·	+	+	1			<u> </u>		+		l		
		1			1	<u> </u>	<u> </u>			┝	<u>+</u>	<u> </u>	I		
						ł	<u>+</u>		ł						
		+		1	<u>+</u>	<u> </u>		<u> </u>	╆╼┈────	<u> </u>	+	<u> </u>	L		
	<u>+</u>	1	<u> </u>	<u> </u>	1		ļ	ł	I		<u> </u>				
	<u> </u>	<u> </u>	ł	1	l	<u> </u>	<u> </u>	<u>⊢·</u>	ł		<u> </u>	I			
		1		ł	<u> </u>	ł	├ ────		<u> </u>	 	<u> </u>				T
General MO Gas Notworke	┝────	1	<u> </u>	· · · · · ·		<u> </u>	<u> </u>		L	<u> </u>			1		1
General Gas Measurement		0	<u> </u>		╄────	<u> </u>	l							T	<u>+</u>
		· · · · ·	<u>+</u>	<u> </u>	<u> </u>	L			L						t
Conall Volume Depair (CB)															
Small Volume Repair (CB) Large Volume/Warehouse (CB)		3		<u> </u>	<u> </u>	13	·					23	<u> </u>		
	IBU	has Ended DECEMBER 31, 2002 IBU	has Ended DECEMBER 31, 2002 IBU	ha Ended DECEMBER 31, 2002 IBU IBU IBU IBU IBU IBU IBU IBO Description IBO Computer Fee Environmenta Transfer Ager UPS-General Producton Wholesale Customer SvcsA Regulated Power Group Fuel and Purchased PowerA Regulated Power Group Fuel and Purchased PowerA 7,792 Trade AdministrationA Financial Mgmt-UPS S SE Financial Accounting GSS Planning & Operations GSS Financial Accounting GSS Cost Management GSS Administration GSS AMR Pipeline UED Benefits Residual UPS Benefits Residual UPS Benefits Residual UPS Accounting Accruats UED Accounting Accruats UED Accounting Accruats UED Accounting Accruats UES Acco	Pase Encided DECEMBER 31, 2002 Image: Construct of the second	na Ended DECEMBER 31, 2002	as Ended DECEMBER 31, 2002	as Ended DECEMBER 11, 2002	ab Ended DECEMBER 31, 2002	ba Endo DECEMBER 31, 2002	Benefore DECEMBER 31, 2002 Image: Control of the control	Be Ended DECKMER 31, 2002 Image: Control of the second secon	as Ended DECEMBER 17, 2002	Be finded DECSMBER 31, 2002 Image: Market Mark	as Ended DECEMBER 31, 2002 Image: Section 2000 Image: Section 2000 <thimage: 2000<="" section="" th=""> Image: Section 2000</thimage:>

.

į

L

Regulat	ory Business Unit LAP	i					r —	Γ		T		r <u>-</u>				
	int of IBU Allocated Charges by De	I	├──	<u> </u>	<u> </u>		<u>├</u> ── ·	·	·	<u> </u>	·					
12 Mont	hs Ended DECEMBER 31, 2002	ļ	<u> </u>							<u> </u>	·			<u> </u>		
12 11011	TIS CINED DECEMBER 31, 2002	<u> </u>						·		· · ·					·	_
	·		<u> </u>			····				<u> </u>						
	·		<u> </u>					· · · ·			·	···				
Name	IBU	<u> </u>)		1	<u>}</u>	1	1	1	1	1)	1
		1														
Sum of S	Sum Total Amt															
		1820	1821	1822	1824	1825	1899	1900	1903	1904	1905	1906	1907	1908	1999	2000
DeptID	Description	Agent Fees/A	Contr Payme	Contr Paymer	3rd Party Insu	Contractor Pa	Other Outside	Magaz/News	Handouts/Br	o Business Gift	Business Pro	Promotional I	Internet Adve	Trade Show/C	Other Advertis	Depreciation
1026	UPS-General		· · · ·				637	1					· · · · ·			
1029	Producton						1,245							-		
1039	Wholesale Customer SvcsA					2,049	1,299	209		229	41	(829)				
1042_	Regulated Mktg&DispatchA			1,470		8,922	13			118		114				
1043	Regulated Power Group		361			8,030	5	[307	<u> </u>			
1044	Fuel and Purchased PowerA		1	r			3					780				
1056	Trade AdministrationA		1				2			<u> </u>	1		1	· · · -		
1057	Financial Mgmt-UPS	1	1	· · ·			3	1		1		· · · ·	1			
2301	GSS Planning & Operations	Ť			1		20					5	1		· · · · · · · · · · · · · · · · · · ·	
2303	GSS Financial Accounting	1	1	[1	·	1 7				1	16		t		·
2304	GSS General Allocation	1	<u> </u>	1	(<u> </u>	1	(9)	6	<u> </u>	0	10			1 1	├─── ─	1,16
2308	GSS Administration	1		1		1	19			+	¦/°	<u> </u>	1	i'-		
2309	GSS Cost Management			1		+	18				t	· · · ·	<u>+</u>	<u> </u>		
2317	GSS ANR Pipeline	1	<u> </u>	1	1	+	1	1	<u> </u>	1	1	<u> </u>	1			├─── ─
4402	UED Benefits Residual	1	<u> </u>		<u> </u>		552	<u> </u>	<u> </u>				<u></u>		<u> </u>	<u> </u>
4403	UPS Benefits Residual		1	1	†		137		f	+		1	·			
4420	GSS Benefits Residual	<u> </u>	+	1	+	<u> </u>	4				<u> </u>	<u> </u>			 	h
4452	GSS Accounting Accruals	<u> </u>	+	<u> </u>		<u>├</u>	<u> </u>	+	<u>f…</u> —–			†	┢───		·	
4474	UED Accounting Accruals				· · ·			·	i	+		<u> </u>				L
4475	UPS Accounting Accruals	1	<u> </u>		ł	+		l				·{ ····	<u>+-</u>	<u> </u>		L
5001	Elec Trans Ops-MO/SJ Gen	-	+	1	<u> </u>	+	4,368	+				ł		<u> </u>		
5002	Elec Trans Ops-ROW-MO/CO/KS		<u> </u>		ł	<u> </u>	+,000	 	<u> </u>	+		100		<u> </u>	· · · · · · · · · · · · · · · · · · ·	L
5023	Elec Trans Business Ops-Genl	+	+			+	+'	╡╌───				188				
5028	Transmission Eng MO-Gen		<u> </u>	1	+			+	<u> </u>		<u> </u>	·	<u> </u>			L
5030	Systems Operations_MO General	<u> </u>	<u> </u>		+	┼	8,604						·			L
5032	Transmission Ops MO-Gen			<u>∤·</u>		<u> </u>	0,004	<u> </u>	├ ────		ļ		┢─────		·	L
5032	SCADA - General	1	1	}	1	<u>}</u>	1	1	}	+	╞────	<u> </u>	<u> </u>	<u> </u>	l	L
5080	V P Transmission Svcs	+				<u> </u>	1	+·			 					Ĺ
5083	Business Ops - Energy Delivery				+	+					<u> </u>	155	· · · · · · · · · · · · · · · · · · ·			L
5090	Energy Del Products & Services				ł	·	· · · · · · · · · · · · · · · · · · ·		·	+	<u> </u>		·			L
5100	VP of Network Management			 		·	·	<u> </u>	<u> </u>	<u> </u>	·			L		
5130	MO Elec Business Support					+	5	<u> </u>			······		 .	L		L
5190	General KS/CO/MO Gas Assets					÷			·	+		71		<u> </u>		L
	MO Elec Engineering Service		+				0					L		<u> </u>		
5250	MO Electric Planning & Design				+		3						<u> </u>			
5251	MO Electric Planning & Design		<u> </u>		+		2		+			<u> </u>				[
5252	UED Gas Planning & Design	+		+	1	 	2		<u> </u>				<u> </u>	1		
5253	MO Electric Standards				 		15		 	+		L	L			
5254	Network Gas Stds & Safety Trng	+		l	 		0		<u> </u>	<u> -</u>	.L					
5255	Forestry MO/CO/KS	+		<u> </u>		<u> </u>	580			l	1					
5257	UED Gas Technical Support		<u> </u>				1				·					
5260	Safety & Tech Trng-USU		<u> </u>	l	ļ	<u> </u>	36,778		L	L						
5304	VP of Network Operations	<u> </u>	ļ			<u> </u>	5									
5305	Net Ops Work Management			ļ	I	<u> </u>										<u> </u>
5352	General MO Elec Ntwrk Ops		<u></u>	. <u> </u>	<u> </u>	<u> </u>	7	2,862					1			·
5360	General Elec Measurement	<u> </u>	61									1	1	· · · · · ·	1	
5361	Warrensburg Meter Shop		4,256	82	1							T	— —	<u> </u>	— —	
5370	General Substation Maintenance	<u> </u>			L						1	1	1	F—	†·	├─ ───
5379	VP - Gas Field Operations						180			1	1	6	† 	— — -	<u> </u>	L
5381	Gen Gas Ntw/k Ops MO/KS/CO					I		1			1	†	1	┝───	<u> </u>	<u>├</u> ────
5405	General MO Gas Networks						20	1	i	<u> </u>	<u> </u>	<u>† </u>	t		ł	<u>├~──</u>
5490	General Gas Measurement						128		<u> </u>		†	1	<u>├</u> -	<u>↓</u>	<u>-</u>	
5491	Small Volume Repair (CB)	1	1	1	· · · · ·	1	10		<u> </u>		<u> </u>	+	+	<u> </u>	I	L
5492	Large Volume/Warehouse (CB)		1		1	† · · · · · · · · · · · · · · · · · · ·	0				<u>├</u> ────	<u> </u>	<u> </u>	<u> </u>	I	L
5493	Field Measurement	T	†		i — —	1	36		∤ ··─────	+	<u> </u>	ł- <u></u>	h			
		1		1	I	<u> </u>		L	L	1		1	1			

Į

ę

Regulat	ory Business Unit L&P			1			· · · ·									
Statem	ent of IBU Allocated Charges by De			┨		 	 	· · ·								
12 Mont	An OI ISU Allocated Charges By De								-		1					
12 0000	hs Ended DECEMBER 31, 2002					ļ			-	· · · · ·						
Name	IBU													<u> </u>		
			· · · · · · · · · · · · · · · · · · ·	· · · · · · · · · · · · · · · · · · ·				·			<u> </u>					L
Sum of S	Sum Total Amt		!	<u></u>				L.,					1			
		2100	2200	2203	0004	1000-	-									
DeptID	Description				2204	2205	2209	2210	2300	2400	2401	2402	2403	2499	2500	2503
1026	UPS-General	Amonization	Property Tax	State and Loc	Income Tax	Sales Tax	Business/Occ	Real & Person	Uncollectible	Charitable Co	Political Contr	Social & Com	Lobbying Cor	Other Contrib	Bank and Cre	Insurance Br
1029							L									
	Producton		L	ļ								183	1,610			
	Wholesale Customer SvcsA			L								55			1	
	Regulated Mktg&DispatchA															
	Regulated Power Group												· · · · · ·	1		
	Fuel and Purchased PowerA															
1056	Trade AdministrationA].						· · · · ·					t 		
1057	Financial Mgmt-UPS						1 -	i		<u> </u>						
2301	GSS Planning & Operations	673					1				t	l	<u> </u>		l	t
2303	GSS Financial Accounting				l	1	1		F=		1	<u> </u>	 	<u> </u>	t	<u>∤</u>
2304	GSS General Allocation	2,749	(3)		1	1	1	T	i	1	<u>+</u>		t		<u> </u>	<u> </u>
2308	GSS Administration		1	1	(209)	1	1		i	<u> </u>	t		t	<u> </u>	<u> </u>	ł
2309	GSS Cost Management	i	1	i	1	1	1		 	<u> </u>	t					t
2317	GSS ANR Pipeline		1	1		1	1			 	∲	h			l	
4402	UED Benefits Residual		1			<u>† </u>	1				l		├ ───	ł	l	<u> </u>
4403	UPS Benefits Residual		<u> </u>	<u> </u>											L	
4420	GSS Benefits Residual			·····		· · ·		<u> </u>								
4452	GSS Accounting Accruais			<u>+</u> ·· ·	<u> </u>	+										
4474		· · · ·	ļ	·			·									-
4475	UED Accounting Accruals		+			ļ	<u> </u>									
	UPS Accounting Accruals															
5001	Elec Trans Ops-MO/SJ Gen			ļ		l										
5002	Elec Trans Ops-ROW-MO/CO/KS		L	ļ												
5023	Elec Trans Business Ops-Genl					l									· · · · · · · · · · · · · · · · · · ·	·
5028	Transmission Eng MO-Gen			L												
5030	Systems Operations_MO General			1										1	· · · · ·	
5032	Transmission Ops MO-Gen			1												
5038	SCADA - General															ł—
5080	V P Transmission Svcs														<u> </u>	<u> </u>
5083	Business Ops - Energy Delivery									1			1			⊢
5090	Energy Del Products & Services						1	1			<u> </u>	<u> </u>				<u> </u>
5100	VP of Network Management					1	1			†						
5130	MO Elec Business Support		<u>r</u>												L	
5190	General KS/CO/MO Gas Assets	í	1	i		1	· · · ·	ł				· · · · ·				<u> </u>
5250	MO Elec Engineering Service				· · · · · · · · · · · · · · · · · · ·	<u> </u>	· · · ·									L
5251	MO Electric Planning & Design	-	l							- 10					<u> </u>	
5252	UED Gas Planning & Design	† ······	1	· · · · · · · · · · · · · · · · · · ·	<u> </u>	<u> </u>	t	<u>+</u>	 	13	ł		<u> </u>	L		1
5253	MO Electric Standards		1			<u> </u>	†	<u> - </u>								L
5254	Network Gas Stds & Safety Trng		<u> </u>	<u> </u>	·	 		<u> </u>	·	 -	·		L			
5255	Forestry MO/CO/KS		t	 	<u> </u>	+	ł	<u> </u>				L				
5255	UED Gas Technical Support		ł	 .	<u> </u>	<u>├</u>	┥────	<u> </u>	L	·	L				-	
5260	Safety & Tech Ting-USU		<u> </u>	<u> </u>	l	<u>+</u>	+									
5304	VP of Network Operations				ł			· · · · · · · · · · · · · · · · · · ·								
5304				· · · · · · · · · · · · · · · · · · ·		<u> </u>	l	I			1	32		·	· · · · · · · · · · · · · · · · · · ·	
5305	Net Ops Work Management General MO Elec Ntwrk Ops		<u> </u>	∤ ··−−		<u> </u>	 							1	· · · · · ·	
				l	l	<u> </u>	L							— ——	<u> </u>	
5360	General Elec Measurement		ŀ	<u> </u>								· · · ·			<u> </u>	
5361	Warrensburg Meter Shop						3						<u> </u>	· · · · ·		l
5370	General Substation Maintenance						1				· · · - · · · · · · · · · · · · · · · ·			<u> </u>		i
	VP - Gas Field Operations										<u> </u>		I	———		i
5381	Gen Gas Ntwrk Ops MO/KS/CO						<u> </u>	T	• • • • • • • • • • • • • • • • • • • •	·····			┝			
5405	General MO Gas Networks		l	1	· · · · · · · · · · · · · · · · · · ·	† •	†	<u> </u>			·	<u> </u>				
5490	General Gas Measurement		·		· · ·	<u> </u>	<u> </u>		···							
5491	Small Volume Repair (CB)		†·			<u> </u>	 		<u> </u>							(
	Large Volume/Warehouse (CB)				·	l										
	Field Measurement		t					<u> </u>	· · · · · · · · · · · · · · · · · · ·							
-+20	I NEW THOMAS CONTONNE		1				1	1							L	

į

1

ί

Regulate	ory Business Unit L&P						1		-	1			r			
Stateme	nt of IBU Allocated Charges by De				*****											<u> </u>
12 Mont	hs Ended DECEMBER 31, 2002									<u> </u>		· · ·			··· ·	h
										-			· · · ·			
													· · · · · ·			
Name	ເຣບ															
					[· · · ·					· · · -					<u> </u>
Sum of S	Sum Total Amt				·	L					1					<u> </u>
		2607	2610	2611	2700	2701	2703	2704	2706	2799	3000	3099	3200	3300	3302	3307
DeptID	Description	Auto Liability				Vehicle Maint	Vehicles Lice	Vehicles Ren	Vehicle Maint	Vehicles Othe	AFUDC		t Regulatory Co			
1026	UPS-General	1			1					1		6,320	di togalatory ot		000 1 2001101	10earch Filli
	Producton				14					†=		0,020		5		
	Wholesale Customer SvcsA				7		1				· · · · · · · · · · · · · · · · · · ·	<u> </u>				+
1042	Regulated Mktg&DispatchA				0							······		199		<u> </u>
	Regulated Power Group				9								· · · ·			<u> </u>
	Fuel and Purchased PowerA			1	4											<u> </u>
	Trade AdministrationA									1						
	Financial Mgmt-UPS			0						1			· · · · · · · · · · · · · · · · · · ·			<u> </u>
	GSS Planning & Operations				4							1	1		i	t
	GSS Financial Accounting										1	(628)			i — —	t
	GSS General Allocation				1							(566		-		t
	GSS Administration		L											- · · · ·	l	<u> </u>
2309	GSS Cost Management		ļ		Į	L	1									<u> </u>
	GSS ANR Pipeline		l	ļ	ļ											
	UED Benefits Residual		h		1		ļ									
	UPS Benefits Residual				·						ļ			_		
	GSS Benefits Residual	<u> </u>						I	Į				L		L	
	GSS Accounting Accruals						ļ				L					
	UED Accounting Accruais UPS Accounting Accruais										1		l			
5001	Elec Trans Ops-MO/SJ Gen			67		<u> </u>										
5002	Elec Trans Ops-ROW-MO/CO/KS									·	<u> </u>					
	Elec Trans Business Ops-Genl				11	l				<u> </u>	1					
5028	Transmission Eng MO-Gen		1			 		 		ł	+	<u> </u>	 			<u> </u>
	Systems Operations_MO General				2					}	+ ····	<u> </u>				<u> </u>
5032	Transmission Ops MO-Gen	[-		-	┼────			·					<u> </u>
	SCADA - General	í						}	1	+		l	 			<u> </u>
	V P Transmission Svcs				1	<u> </u>				2					<u> </u>	
5083	Business Ops - Energy Delivery					<u> </u>				⁻	<u> </u>	<u>+-</u>	<u> </u>	· · · · · ·		┢────
5090	Energy Del Products & Services	· -									1	<u></u> +· · · ·				d
5100	VP of Network Management		1		1					· · · · · · · · · · · · · · · · · · ·	<u> </u>		t · · · · · · · · · · · · · · · · · · ·		·	
5130	MO Elec Business Support				1		1					· · · · · · · · · · · · · · · · · · ·	(2,449)			╂━━━━━
	General KS/CO/MO Gas Assets									1	1	t	<u> /</u>	·	<u> </u>	┼
	MO Elec Engineering Service			_]	T		1		<u> </u>	<u>├</u>
5251	MO Electric Planning & Design	·	L			L							1	<u> </u>	<u> -</u>	
5252	UED Gas Planning & Design	8	ļ		1							[T			<u>├</u>
	MO Electric Standards		L	ļ	4									· ·		h
5254	Network Gas Stds & Safety Trng		I	<u> </u>	1	ļ	1		L						<u> </u>	<u>├</u> ───
5255	Forestry MO/CO/KS		l				ļ									t
	UED Gas Technical Support		+					L						L	I	t
	Safety & Tech Trng-USU VP of Network Operations		0.10		8						164			7		
	Net Ops Work Management		6,840	10		ł			L	L						1
5305	General MO Elec Ntwrk Ops		<u> </u>		3	 	ł		L	I						<u>├──</u> ──
5352 5360	General Elec Measurement		<u> </u>	211	÷•• ··	<u> </u>	ł	ļ	ł	Į	L					
	Warrensburg Meter Shop		ł		<u> </u>	ł	ł		L	.	ļ	ļ				r
5370	General Substation Maintenance	·	ł	<u> </u>	2	 	I		1	ł	 	I				r
5379	VP - Gas Field Operations		l		2	 		<u> </u>	<u> </u>	\vdash	<u> </u>			9	[<u> </u>
5381	Gen Gas Ntwrk Ops MO/KS/CO	<u> </u>	t	87	<u> </u>				<u> </u>	0						
5405	General MO Gas Networks	<u> </u>	f				<u>├</u>		 	I						r
5490	General Gas Measurement	<u>+</u>				·	<u> </u>			ļ	ļ					· · · · · ·
5491	Small Volume Repair (CB)		├ ────	t	<u> </u>	<u> </u>	<u> </u>		ł	<u> </u>	L					
5492	Large Volume/Warehouse (CB)					1	l			<u> </u>	_					
	Field Measurement	· · · · · ·			2	<u> </u> 1	· · · · · · · · · · · · · · · · · · ·		2		l					<u> </u>
			·		<u> </u>		I. <u>1</u>	L	1	0				(0)		t

SCHEDULE BRA-4 Page 12 of 42

legulato	ory Business Unit L&P				1				Γ				T	<u> </u>	·	
Stateme	nt of IBU Allocated Charges by De				····		· · · · · · · · · · · · · · · · · · ·	<u> </u>		·			<u> </u>			
2 Monti	hs Ended DECEMBER 31, 2002															
1			1			+										
				+												
		· · · _ •		· · · ·		·	I									
ame	IBU													i		
			1				·					·		<u> </u>		
Sum of S	Sum Total Amt				· · ·		L	<u> </u>	1						l	
		3399	3403	3405	9004	19005	9011	9012	9100	0400						
DeptID	Description			Cround Trans	Vobiale 1 certi		Denti ant El	9012	9100	9102	9103	9104	9106	9112	9113	9114
	UPS-General	Outer Person	Ancian Chait		Aeuroe Foso	A&G Loading	PgmMgmt-EA	General Alloc	Payroll Taxes	Benefits Load	COMPENSAT	COMPENSAT	P/R Tax Load	Incentive Loa	Incentive Loa	P/R Tax
					ļ		L		128	385	246	105	1	7		
	Producton				1				2,671	11,851	(3,391)	(1,449)	43	1,057	1	
	Wholesale Customer SvcsA			17					3,780	16,939	(64)	(27)			t	
	Regulated Mktg&DispatchA	ĺ					T		9,130	40.809	474	203	(262)		-	
043	Regulated Power Group			1					3,505	15,685	2,332	998	27			
	Fuel and Purchased PowerA		+ · · ·	9			 - ·	<u> </u>	3,256							
	Trade AdministrationA	i		12		· · · · · · · · · · · · · · · · · · ·	 _	·		13,964	(2,177)	(931)	0			
	Financial Mgmt-UPS	<u>.</u>	ł	1 12	1			 -	1,092	4,812	154	66				
	GSS Planning & Operations			ł	+	l	ł	<u> </u>	1,968	8,670	109	47	0	0	1	
		····	11			·		L	68	92	453	194			1	
	GSS Financial Accounting				L	1	L		205	624	(50)	(21)	0	(0)		
	GSS General Allocation	ļ	13			L	L		236	715	453	193	0			
	GSS Administration	<u> </u>	11		1				11	31	237	101		1	î	
	GSS Cost Management								8	24	229	98	t	<u> </u>	·	
317	GSS ANR Pipeline		1	r	T	1			65	197	124	53	<u> </u>		t	├ ───
402	UED Benefits Residual		1	1	1	1	1	1	1				t	† 	ł	<u> </u>
	UPS Benefits Residual		1	1	1	1	1	1	t	t					 	F
	GSS Benefits Residual		1	<u> </u>		t	<u> </u>	·							ļ	L
	GSS Accounting Accruals	<u> </u>		t			 	ł		<u> </u>					I	
			+	<u> </u>		(4)		L	120	295	49	21	(1,323)			
	UED Accounting Accruals	<u> </u>	<u> </u>	<u> </u>		(1,763)			3,443	14,300	(4,388)	(1,885)	28,929	(63,000)		
	UPS Accounting Accruals	Ļ		<u> </u>	<u> </u>	(180)			273	2,305	2,140	915	(1,755)	(1,612)		·
	Elec Trans Ops-MO/SJ Gen								1,525	4,571	247	106	(55)		i	· · ·
	Elec Trans Ops-ROW-MO/CO/KS								111	329	(151)	(65)	(2)		 	<u> </u>
	Elec Trans Business Ops-Genl		1			1			1,742	4,914	266	114	(0)			
	Transmission Eng MO-Gen		}	T		1	1	t	1,252	3,754	57	24				
	Systems Operations MO General		Ť	 . .	†	1	· · · ·		9,817	29,011			0	- · · · · · · · · · · · · · · · · · · ·		L
	Transmission Ops MO-Gen		t	1	<u>† ···</u>	+	I				1,663	715	ļ	(O)	L	
	SCADA - General	 	+	1	+	<u> </u>	<u>├</u> .	l	1,209	3,604	157	67	0			
									584	1,708	79	34	(0)	(0)		
	V P Transmission Svcs			9		1		<u> </u>	2,713	7,892	1,024	440	(0)			
	Business Ops - Energy Delivery								1,704	4,582	43	19				· · · · ·
	Energy Del Products & Services								435	1,124			(0)			
100	VP of Network Management			1					547	1,641	59	25				
130	MO Elec Business Support					1	1	1	1,017	3,043	(279)	(120)				
190	General KS/CO/MO Gas Assets	1		1		1			381	1,026			73			_
	MO Elec Engineering Service	1	1	<u> </u>	†	1	<u> </u>	<u> </u>	1.353		(0)		0			
	MO Electric Planning & Design		+	t	2	 	<u> </u>			4,056	233	100	(121)			
	UED Gas Planning & Design		+	l	<u>+</u>	ł			805	2,738	(28)				2	
	MO Electric Standards	<u> </u>	ł	+		l	ł		305	877	(0)					
			ł	·	<u> </u>	l	<u> </u>	<u> </u>	966	2,897	(298)	(128)	(167)	(2,752)		
	Network Gas Stds & Safety Tmg			Į	61	<u> </u>	1		216	634	45	19	2		<u> </u>	· · · · · · · · · · · · · · · · · · ·
	Forestry MO/CO/KS			L			1		596	1,787	30	13	(0)			
	UED Gas Technical Support			1					103	293	5	2	1			<u> </u>
	Safety & Tech Trng-USU				624	122	92		3,015	8,622	(2,726)	(1,174)	31			
304	VP of Network Operations			28		1	1	l	6,191	15,622	(818)					
305	Net Ops Work Management		T	T	1	1	t·		1,045	3,137		(351)				
	General MO Elec Ntwrk Ops	25	t	†	<u>† </u>	<u>+</u>	t				(115)	(49)	0			
	General Elec Measurement		+	 	- 010	<u> </u>	f ·	<u> </u>	1,394	4,188	(238)	(102)	0	-		
	Warrensburg Meter Shop			<u> </u>	219			L	1,184	3,544	79	34	(37)	(623)		
			ł	<u>+</u>	52	<u> </u>	<u> </u>		1,029	3,099	(1,133)	(487)	(20)		15	
	General Substation Maintenance	1	L		<u> </u>				574	1,722	(48)	(21)	0			
	VP - Gas Field Operations						-	1	53	156	0	0		· · · · · · · · · · · · · · · · · · ·		
381	Gen Gas Ntwrk Ops MO/KS/CO	5				1		<u> </u>	256	755			(0)			
	General MO Gas Networks	i	1	i	<u> </u>	<u> </u>	<u> </u>				47	21	0			
	General Gas Measurement		t		l	ł	l		132	395	(75)	(32)	0	(0)		
			·	0	F	 			85	254	20	8				_
	Small Volume Repair (CB)		ł	l					49	144	(83)	(36)	(1)		<u> </u>	
	Large Volume/Warehouse (CB)				363				74	218	(30)	(13)				
493	Field Measurement			[996	T	i	·	257	740	(30)		(0)			
									. 23/		37	16	0	50	(0)	_

1

.

Regulat	ory Business Unit L&P	<u> </u>		1	-			·		T"		·	
Stateme	int of IBU Allocated Charges by De												
i2 Moni	hs Ended DECEMBER 31, 2002									i			
												<u> </u>	
Name	18U				-			· ·					·
NALLIS	180												
0					_								i
Sum of a	Sum Total Amt												
		9115	9116	9200	9201	9202	9203	9204	9205	9210	9211	9220	Grand Total
DeptID	Description	Clearing 1840	Clearing 1840	FDC Load Co	FDC Load HF	FDC Load Te	FDC Load En	FDC Load Ne	FDC Load IT	FDC ESF AIK	FDC ESF Alk	FDC USU Allo	x
1026	UPS-General			75	12	1	54	47	17	1	182	291	10,583
1029	Producton			5	1	0		3	1			469	109,708
1039	Wholesale Customer SvcsA									· · · ·	·		130,392
1042	Regulated Mktg&DispatchA									19	1		282,441
1043	Regulated Power Group									1	107	153	126,367
1044	Fuel and Purchased PowerA	1								18	53	279	117,417
1056	Trade AdministrationA									1			29,872
1057	Financial Mgmt-UPS									1		233	54,782
2301	GSS Planning & Operations						[1	1		2,457
2303	GSS Financial Accounting								·	1	† -	11	3,381
2304	GSS General Allocation						i	1		†	1	1	15,638
2308	GSS Administration										†	3	723
2309	GSS Cost Management		1			l	1	1		t		t	519
2317	GSS ANR Pipeline		1	1				· · · · ·		t			1,386
4402	UED Benefits Residual							1		1	 		(101,158)
4403	UPS Benefits Residual	Ì					· · · · · · · · · · · · · · · · · · ·	· · ·		<u> </u>	···		(43,950)
4420	GSS Benefits Residual	· · · -						1			ł		(43,330)
4452	GSS Accounting Accruals	(7)	(1)	1			ł	+		i	(1,249	(1,741)	
4474	UED Accounting Accruals	(6.051)	(320)			· · · · · · · · · · · · · · · · · · ·		<u> </u>		l	(1,2+3)	(52,797)	54,383
4475	UPS Accounting Accruals	(249)	(33)								(2,379		
5001	Elec Trans Ops-MO/SJ Gen	1							· · · · · · · · · · · · · · · · · · ·		(2,319	(3,337)	(44)
5002	Elec Trans Ops-ROW-MO/CO/KS	· · · · · · · · · · · · · · · · · · ·								+			35,314
5023	Elec Trans Business Ops-Genl					}	·	<u>}</u>					
5028	Transmission Eng MO-Gen	i	1				<u> </u>						47,406
5030	Systems Operations_MO General	í	+ · · · · · · · · · · · · · · · · · · ·				· · ·	<u> </u>			883		23,772
5032	Transmission Ops MO-Gen	<u> </u>			-						683	1,257	210,120
5038	SCADA - General					l		ł			<u> </u>		23,107
5080	V P Transmission Svcs					<u> </u>		ł			100	143	11,939
5083	Business Ops - Energy Delivery			2	0	0	- 4	2		<u>+</u>	 		48,002
5090	Energy Det Products & Services					<u> </u>		<u> </u>		<u> </u>			32,103
5100	VP of Network Management			·		· · · · · · · · · · · · · · · · · · ·		}		I			8,711
5130	MO Elec Business Support							<u>├──</u>			71	102	23,001
5190	General KS/CO/MO Gas Assets						ł	<u> </u>		· · · · · · · · · · · · · · · · · · ·		·	17,816
5250	MO Elec Engineering Service	<u>+</u>		+			<u> </u>	├ ──·	 	 		ļ	7,319
5250	MO Electric Planning & Design	 -	ł							I	ļ		23,577
5257	UED Gas Planning & Design		ŧ · · · · · · · · · · · · · · · · · · ·	<u> </u>				ł	·		I	L	20,571
5253	MO Electric Standards		 -	l			l	╉╼─────	_		3	4	6,225
5253 5254	Network Gas Stds & Safety Trng	+	ł ·	 		· · · · ·	<u> </u>				I		15,748
5254 5255	Forestry MO/CO/KS		ŧ			<u> </u>	 	ł ———			<u> </u>	ļ	4,371
5255	UED Gas Technical Support	+		l			 	┢────		<u> </u>		1	15,418
5260	Safety & Tech Tmg-USU	+		246			l	<u> </u>		┣───	1		2,309
5304	VP of Network Operations			240	38	2	┢──────	147	54	Į	63		101,205
5305	Net Ops Work Management		ŀ				l		ļ	<u> </u>	158	224	135,408
5352	General MO Elec Ntwrk Ops	<u> </u>	<u>├</u>				 	I		l	ļ		20,682
	General Elec Measurement			ł	<u> </u>		l	l	ļ	.L			40,452
5360			l				L	ļ					23,172
5361	Warrensburg Meter Shop		ł	_			l	l			3	5	27,272
5370	General Substation Maintenance										1	1	14,296
5379	VP - Gas Field Operations							1			1	1	1,330
5381	Gen Gas Ntwrk Ops MO/KS/CO								· · · · · · · · ·	r	61	84	5,484
5405	General MO Gas Networks											+ <u> </u>	2,725
5490	General Gas Measurement								<u> </u>	1			2,725
5491	Small Volume Repair (CB)						<u> </u>	1	t ——	†	<u> </u>	<u> · − </u>	
5492	Large Volume/Warehouse (CB)						1	<u> </u>	t	t	<u> </u>	<u> </u>	1,013
5493	Field Measurement						f	<u> </u>		<u>├──</u> -──		<u> </u>	2,029
_						•	•	ł		L.,	18	26	7,804

÷

SCHEDULE BRA-4 Page 14 of 42

ć

ļ

i

ł.

		1000	1001	1002	1003	1006	1090	1091	1092	1093	1094	1095	1096	1097	1098	1099
DeptID	Description	Labor Overtin		Lbr Straight T									Labor Callout			
	Measurement Information		475							- <u> </u>						
	Gen MM-Combo Gas & Electric		6,929		78		(0)	3,127						-		
5559	Manager of Mtis-MD		21,942		20	2										<u>├</u> ──
5566	Network Fleet Management		520	1.073		51		4,001					<u> </u>			<u> </u>
5567	Procurement		37,594		130	178		8,129				í	<u> · - · · </u>			<u>├</u>
5699	Centralized Services VP	{	20,205	174		122	118			273			·			296
5700	Business Solutions		15,837	· · · ·		(10)		11,630	· · _ ·					· · · ·		
5701	Cust Service Center-Lincoln	5.941	15,390	77,765	33	496		1,000			102	65	18	98		681
5702	Customer Srv Ctr-Raytown	389	93,042	1,664	245	6,817					102	3		267		813
5703	Customer Service Center-Monroe		(81)		240		I	(16,421)		\	h	<u> </u>	<u> </u>	- 201	ì	
5704	Revenue Management Dir		5,271			47	+	2,849				∔	<u> </u>	<u>+</u>	┟╾┄───	├─── `
5706	Billing-Omaha		46,099	381		1.746		7,861			<u> </u>	<u> </u>			┟╌╌╌╼┈	
5708		50	5,760			257		1,611		┨──────────				<u> </u>	<u> </u>	↓
5709	Accounts Receivable Mgmt	104	14,156	438	· · ·	1,562		1,011	· · · · ·	l		ļ		<u> </u>	!	<u> </u>
5710	Remittance Processing							04.044			<u> </u>			l	<u> </u>	1
	Credit and Collections	97	33,049	772	49	4,743		24,841		<u> </u>		<u>∤</u>		ł	<u> </u>	395
5711	Cust Communic Svcs-Director	├	6,751	1		14		<u>+</u>	· · · · · · · · · · · · · · · · · · ·	<u>}</u>	\	·	ł	┣	}	<u> </u>
5712	Bill Processing	L	(1,401)			570				—————			┢────		Į	↓
5713	Market/Sales Communications						 	2.854		-		╉╼────	<u> </u>		ł	┫━━━━━━━
5714	Cust Operations UED-Vice Pres		(0)		<u>↓</u>	3,537	+			 	·	17			I	
5716	Field Resources Center-Raytown	367	125,983			3,537		2,605	├	+	<u> </u>		23	379	 	3,614
5722	Field Resource Center Director	╂_────	3,703			··· ·	+		├	ł	+	╋			↓	<u> </u>
5723	Utility Operations Dir	I	642 6,021		<u>↓ · · · · · · · · · · · · · · · · · · ·</u>	2	·	(724)	<u>├──</u> ──-		1	+	<u> </u>	·	 	{
5725	Customer Serv Centers-Director	+				1,109				÷	\	1	·} ···	┠┈┉───	↓	+
5726	Revenue Mgmt Back Office Supt	41			· · · · · · · · · · · · · · · · · · ·			237	<u> </u>	 _	ł	<u> </u>	┢		<u> </u>	158
5763	Billing-Raytown	7				1,767	+	<u> </u>		<u> </u>	7	∔		<u> </u>	<u> </u>	6
5913	MO SJD Customer Service		(15,367				+		<u> </u>	Ļ					ļ	<u> </u>
6000	Retail Energy Markets	L	4,012				<u> </u>	1,089	<u> </u>	<u> </u>						<u> </u>
6001	UED Pricing & Econ Analysis	L	2,736					6,107				ļ	<u> </u>	L		
6002	Marketing Solutions Leadership		5,183					4,712	- · · · · · · · · · · · · · · · · · · ·	.ł	<u> </u>	L		L	L	
6003	Energy Forecasting & Research	1	3,813		<u> </u>	22		4,985	L				<u> </u>	1		
6004	Consumer Energy Program		404			I			1		<u> </u>					
6006	Customer Choice Programs		3,710					3,187		<u> </u>	ļ					
6007	Retail Operations		2,249				ļ	5,577		·						
6016	Training Director		15,468					2,777								459
6017	Business Analysis Director		3,299													
6020	UED Principal Markets		74												[<u> </u>	
6021	Market Research	1	2,547		1	<u> </u>		1,666								
6023	Retail Svcs Gas Alloc - Reg		3,441			6		<u> </u>	L							
6024	Aetait Svcs Elec Alloc	93				90										
6027	Community Communications Dir		3,372						L							
602B	Quality Assurance	5				43		3,676								
6031	Retail Services Leadership		2,792				0			296						
6033	SE Region Sales Leadership	L	8,045		2,331	L		12,788	L	<u> </u>	L					
6100	Community Relations - General	1	9,264		1	l	<u> </u>	6,037								
6101	Community Relations - Central	<u> </u>	3,269			L	<u> </u>	3,713				1				
6111	Economic Development-General	<u> </u>	6,786		<u></u>		<u> </u>	3,789	<u> </u>							
6120	Econ Development - Marketing		4,980		<u> </u>	L		2,893	L							T
6124	Community Relations MO		29,261								1		1	1	1	1
6130	UED Headquarters-President		89,752			165							1		1	<u> </u>
6131	President-Global Networks Grp	86				1,187	399			595			1	1	(<u> </u>	1
6132	Business Services Team	1	25,133										T		· · · · · · · · · · · · · · · · · · ·	+
6160	MO Electric SR VP	1	18,530										T	1	1	<u>† </u>
6161	PS Procurement		1,792			20					T	1	1	<u>+</u>	<u> </u>	+
6162	PS Engr/Generations Svcs	65	10,607	770			1	1	1	T	1	1	t	+	+	·+
6163	North MO Elect Dist Mgt		9,340			1				1		1	†	+	+	+
6165	IA/MO Gas VPHQ	1	1,167	· [55	1	<u> </u>	1	+	<u> </u>	<u> </u>	<u>├──</u> ──	+
6166	IA/MO Gas Business Ops Mgr	1	1,715		T	1	1	1	<u> </u>	1	1	t	+	<u>↓</u>	ł	
6167	WestlA/NrthMO Ops Mgr	1	4,370		1	1	· • ·	+	1	<u> </u>		+	+	+	+	+
6311	Financial Mgmt-AQN State Supp	1	68,839		1	<u> </u>	+	5,863	<u> </u>	+	<u> </u>	+	+	·	<u> </u>	+
6312	Financial Mgmt-AQN Central Sup	+	76,399			17	, 	3,741	<u> </u> -	∤ ───- ─ ─	<u>+</u>	+	+	-		
6327	HR & Central Safety	+	86,163		89					499	<u> </u>	┥-───		<u> </u>	<u> </u>	
6332	Safety & Tech Ting-Elect Ting	<u>+</u>	10,275				÷	1 0,847		499	<u>+</u>	<u> </u>	+	·		
6332	Safety & Tech Timg-Gas Ting	+	28,116		t	<u> </u>	+	+	 	+	<u> </u>	∔	<u> </u>	 		
10333	Loaion or cont ting-ords ting	L		1	I	1		L .	I	1	1	1	1	1	1	1

r L

ept(D	Description	1100	1101	1104	1106	1109	1199	1200	1201	1202	1203	1204	1205	1206	1207	1208
94	Description	Materials Stor	Materials Pure	Materials Smi	Purchase Lar	Purchase Oth	Other Materia	Local Phone 5	Long Distanc	Cellular Phon	Pagers	Phone Syster	Data Commu	Commun Equ	Badio Fouinm	Voice Tech
_	Measurement Information		0							0					- addio Equipit	10100 10011
50	Gen MM-Combo Gas & Electric					T	0			19	30					
5 9	Manager of Mtls-MO	14								40	40					
66	Network Fleet Management	1			·		·			+0						
67	Procurement	+	3		l	· · · ·	<u> </u>				4					
99	Centralized Services VP		3				l		29	(7)						1
		11							65	66	50					
700	Business Solutions				I.	i	1		0	3	97					<u> </u>
701	Cust Service Center-Lincoln								63	236	165	2,326				
702	Customer Srv Ctr-Raytown	1				1	2	142	8.741	40	124	6,065				
703	Customer Service Center-Monroe			t	<u> </u>	l	<u> </u>			++-	124	0,005		20		1,344
	Revenue Management Dir		 	ŧ		ł	<u> </u>	·	·							
			l				<u> </u>		12							
	Billing-Omana								1	4	5					
708	Accounts Receivable Mgmt									9			· · · · · · · · · · · · · · · · · · ·			<u> </u>
'09	Remittance Processing							· · · · · · · · · · · · · · · · · · ·	1		13				· · ·	<u> </u>
10	Credit and Collections					1	1	46	6		13	2,535	t			
711	Cust Communic Svcs-Director						toa	7	22			2,535				
	Bill Processing		5	t						25	0					
713	Market/Cales Commission						40	1	0							
	Market/Sales Communications							L.								
714	Cust Operations UED-Vice Pres			1	L	I	1									
716	Field Resources Center-Raytown		46		1	1	1	<u> </u>	54	143	202		<u>+</u>		<u> </u>	ł
722	Field Resource Center Director		1	r	1	1	i	<u> </u>	<u> </u>		13		 			<u> </u>
	Utility Operations Dir	1		t	 	1	1	 - ·	l		13		I			<u> </u>
725	Customer Serv Centers-Director	1	ł	ł	+		l	<u> </u>								
			<u>+</u>	ł	l			<u> </u>	0		L					
	Revenue Mgmt Back Office Supt								<u>.</u>							
763	Billing-Raytown								1	2						l
13	MO SJD Customer Service									1	†·					l
100	Retail Energy Markets			1	1	1	- ·	·		l						
	UED Pricing & Econ Analysis	<u>†</u>		<u> </u>					<u> </u>							
02	Marketing Solutions Leadership		• · · · · · · · · · · · · · · · · · · ·	i			l	<u> </u>		64	3					
	Energy Forecasting & Research		··					ļ	- ·							
						ļ	Į	148	6	55						
	Consumer Energy Program															
206	Customer Choice Programs				1								<u> </u>			<u> </u>
307	Retail Operations					1				3	1					
)16	Training Director		1					· · · ·		2	24		·			[
017	Business Analysis Director				1	· · ·	1	<u> </u>	ł		<u> </u>					
120	UED Principal Markets		<u> </u>	ŧ				<u> </u>								
021	Market Research		<u> </u>	<u> </u>	1		L			L						
				1	<u> </u>		<u> </u>	0			14					
	Retail Svcs Gas Alloc - Reg				1	5		1	8	24			0			
	Retail Svcs Elec Alloc							2	82	677	f=		2			
027	Community Communications Dir				[1	0			0			<u> </u>			
	Quality Assurance						·		·	<u> </u>						
	Retail Services Leadership	1		·	 		}	I 		 			<u> </u>			
)33	SE Region Sales Leadership	· · · · · · · · · · · · · · · · · · ·					I	44		32	20					1
				·	 -	ł	L									
100	Community Relations - General			L						6	1					
101	Community Relations - Central									32	<u> </u>		t			
11	Economic Development-General					1 ··· ·	· · · ·	·	0	5	·		- · ·	·		
20	Econ Development - Marketing	· · · - ·	i ———	t	 · · · · ·	t	t		7							
	Community Relations MO					t	t			4						
	UED Headquarters-President			t		<u> </u>	I		295	10	· · · · ·					
		 		l	<u> </u>	·			89	25	21					
	President-Global Networks Grp							1	141	143	1					
	Business Services Team		L	4				22	48							
60	MO Electric SR VP					1	4		26	7						
	PS Procurement	i		1	1	1	<u> </u>			<u>+</u>		······	·			
	PS Engr/Generations Svcs		· · ·	1	94	<u>+</u> ····	<u> </u>	<u> </u>		<u> </u>			1			
	North MO Elect Dist Mgt	<u> </u>			94	h	ŀ		45							
		·				<u> </u>	<u> </u>		47	98						·
65	IA/MO Gas VPHQ		L	L					2	· · ·	·					
	IA/MO Gas Business Ops Mgr								32	4	2	·	<u> </u>			
67	West/A/NrthMO Ops Mgr				h	t	1			+ *						
	Financial Mgmt-AQN State Supp	<u> </u>	5	·		+	·				4					
	Financial Mgmt-AQN Central Sup	·			·	<u> </u>	<u> </u>	33	7	4	24					
				1				L	30	8						— —.
27	HR & Central Safety						0	<u> </u>	60	541	- 24					
32	Safety & Tech Trng-Elect Trng					1	<u> </u>	<u> </u>	52				L			
	Safety & Tech Trng-Gas Trng	412		r	·	251	481			24						
					1	1 291	461		25	112	3					

i

÷

	_	1209	1212	1213	1214	1215	1216	1217	1218	1219	1221	1222	1223	1225	1226	1228
DeptiD	Description	Voice Tech Se	Toll Free, Dec	Toli Free, Swi	Calling Card	Directory Listi	Directory Ass	Long Distance	Long Distance	Premium Call	SCADA Com	Badio Commu	Voice Networf	TeleConferen	Local Evchen	Badio Tow
494	Measurement Information							Long Chould	Long Diotano			Hadio Contain	10001100		LOCAL EXUSAN	rtadio row
	Gen MM-Combo Gas & Electric	8				·			· · · · · · · · · · · · · · · · · · ·					0		┢────
	Manager of Mtls-MO													12		∔
															L	<u> </u>
	Network Fleet Management]					4		
	Procurement													45		
	Centralized Services VP				-									141		
	Business Solutions)											1	301		
	Cust Service Center-Lincoln		2,531					644						1	1,466	
5702	Customer Srv Ctr-Raytown		48,706					3,738	4,720				3,090	229	5,346	t
5703	Customer Service Center-Monroe															<u> </u>
	Revenue Management Dir					1			1					100	· ····	
	Billing-Omaha							-	1	 		<u> </u>		197		<u> </u>
	Accounts Receivable Mgmt							<u> </u>	6			}		197		4
	Remittance Draceables								•						· · · · · · · · · · · · · · · · · · ·	<u> </u>
	Remittance Processing								· · · · · · ·	<u> </u>	<u> </u>	ļ				
	Credit and Collections		606	211				3,461	24	L		Ł.		5	648	
	Cust Communic Svcs-Director		1			26,543								56		
	Bill Processing	1							1 -							
	Market/Sales Communications		1	1									r		· · ·	T
	Cust Operations UED-Vice Pres	1	I	1			ľ	· · · · ·	1	1	r		<u> </u>	1	f	t
	Field Resources Center-Raytown	1	t · · · · -	t - · · ·	1	1	i	t	t	1	<u> </u>	l · · · · · · · · · · · · · · · · · · ·		18	· ·	t
	Field Resource Center Director		t	<u> </u>	t		l		+	1		1	<u>├</u>	3	 	+
	Utility Operations Dir	+	 	t	<u>+</u>	<u>+</u>			+	+			· · ·			├ ──
		+ · · ·				1						ł		2		<u> </u>
	Customer Serv Centers-Director	+		 		+			<u> </u>			<u> </u>	· · · ·	4		+
	Revenue Mgmt Back Office Supt								-l			I				
5763	Billing-Raytown		1	•			1		<u> </u>							
5913	MO SJD Customer Service							1								
6000	Retail Energy Markets													22		
6001	UED Pricing & Econ Analysis			1					1					128		1
6002	Marketing Solutions Leadership					1			1					58	<u> </u>	<u>+</u>
6003	Energy Forecasting & Research		1	1	1				66	· · · · · · · · · · · · · · · · · · ·				15		+
6004	Consumer Energy Program				· ·	1		··· ··· ·· · · · · · · · · · · · · · ·	+	<u>+</u>	· · · · · · · · · · · · · · · · · · ·		<u> </u>	<u>}</u>		
6006	Customer Choice Programs				<u>†</u>	1		<u></u>	<u>+</u>				<u> </u>	40	<u> </u>	+
6007	Retail Operations					t			ł		l			49		
6016	Training Director		ł			· · · · · · · · · · · · · · · · · · ·		·			 	+		17		
				ł								ļ				
6017	Business Analysis Director					· ·	L						L	6		
6020	UED Principal Markets				L						L					1
6021	Market Research		1											1		
6023	Retail Svcs Gas Alloc - Reg															<u>+</u>
6024	Retail Svcs Elec Alloc				1						1	1			<u> </u>	
6027	Community Communications Dir							1					1	3		
6028	Quality Assurance					1			1			1	· · · · · · · · · · · · · · · · · · ·			+
6031	Retail Services Leadership	1	h			1			<u> </u>	+		<u> </u>	t			<u> </u>
6033	SE Region Sales Leadership	1	1	1		1			+	<u> </u>			<u> </u>	18		+
6100	Community Relations - General	+	í	1	t				+	+	<u> </u>	ł	·	20		-
6100	Community Relations - Central	+	t		 	l			+			- 	ļ	12		
		1	<u> </u>	l			I	<u> </u>		<u> </u>	I	<u> </u>	<u> </u>			
6111	Economic Development-General		L	 			I	L	 	ł						T
6120	Econ Development - Marketing	· · · · ·	ł		· · · · · ·			ļ			L					1
6124	Community Relations MO				ļ									17	I —	T
6130	UED Headquarters-President	1					1					1		30	1	+
6131	President-Global Networks Grp								1	1		T · ·	·	165	<u> </u>	+
6132	Business Services Team									1	i ———	1			·····	+
6160	MO Electric SR VP	1	l i i i i i i i i i i i i i i i i i i i	T	1	1	· · · · · ·	i		· · · ·		1	<u>+</u>	<u> </u>	+	┥───
5161	PS Procurement	T	1	1	<u> </u>	1		ŀ	<u>+</u>	+		<u>├──</u>	<u>+</u>		l	
6162	PS Engr/Generations Svcs	1		· · · ·	i	+	<u> </u>		+		ł		<u> </u>			
	North MO Elect Dist Mgt					+	<u> </u>	ł	d	<u> </u>	L	<u> </u>	<u> </u>			1
6163		+	 		÷	· · · · ·			┝───	L			1		<u> </u>	T
6165	IA/MO Gas VPHQ			L	l					1	1			15	<u> </u>	+
6166	IA/MO Gas Business Ops Mgr		L									1	t	14	<u> </u>	+
6167	WestIA/NrthMO Ops Mgr		L									†	<u> </u>			
6311	Financial Mgmt-AQN State Supp	1	T	1		1	t ·	<u> </u>	<u> </u>	<u> </u>		<u>+</u>	<u> </u>	4		L
6312	Financial Mgmt-AQN Central Sup	1	1	1		t	t	t	+	1	 	· · · · · · · · · · · · · · · · · · ·	ł	55		
6327	HR & Central Safety	+	<u> - · · · · · · · · · · · · · · · · · · </u>	t	<u> </u>	1		<u>+</u>	<u> </u>	ł	ł	<u> </u>		11		
6332	Safety & Tech Ting-Elect Ting	+		t	<u>+</u>		·	ł	ł	<u> </u>	<u> </u>	L		199		
	Safety & Tech Ting-Gas Ting	· · · · · · · · · · · · · · · · · · ·	· · ·			+			l	L		I		· · · · · ·		·
333																

:

i

Dentity -		1229	1230	1299	1300	1301	1302	1303	1304	1309	1310	1311	1399	1400	1401	1402
	Description	Mobile Radio	Cellular Data	Other Commu	Mainframe Ha	Software Cost	PC Supplies a	Computer Equ	Comp Wrkstn	Printer Hrdwr	WINTEL Serv	MidrangeServ	Other IT Cost	Ind Dues/Fee	Ind Dues/Fee	Maps Charts
5494	Measurement Information		2	0												- · · -
	Gen MM-Combo Gas & Electric					600			46					1		
	Manager of Mts-MO		[5		176					-		<u> </u>
5566	Network Fleet Management	<u> </u>										·	<u> </u>			
	Procurement	ř				107	17		9					32		ł
	Centralized Services VP					7								217	7	
	Business Solutions		ŀ	<u> </u>		32			2				·····		<u> </u>	↓
		<u> </u>				24			<u> </u>			l				
	Cust Service Center-Lincoln	↓_		17		ļ				L				18		L
	Customer Srv Ctr-Raytown		<u> </u>	41			6		52							
	Customer Service Center-Monroe	L	L													
	Revenue Management Dir				I											
	Billing-Omaha											ſ				
5708	Accounts Receivable Mgmt						6				1		·····	· · ·	· · · · · · · · · · · · · · · · · · ·	<u> </u>
	Remittance Processing		f			3	· · · · · · · · · · · · · · · · · · ·		26		-	t	<u> </u>			├ ──
	Credit and Collections		1	206		(614)	······································			· · · · · · · · · · · · · · · · · · ·	· · ·	· · · · ·	- 25	3	2	·
	Cust Communic Svcs-Director	+ _	1	(1,359)					· · · · · · · · · · · · · · · · · · ·			 		<u> </u>	<u> </u>	
	Bill Processing			<u> </u>	<u>}</u>	\		<u> </u>	i — —	}	 	ł	+	·	}	┼───
	Market/Sales Communications	<u>↓</u>	+	l	<u> </u>	·	<u> </u>		· · · · · · · · · · · · · · · · · · ·		- 		<u> </u>		ļ	
		┼_───		ł		<u> </u>	 	·	ł		ł	ļ	I		l	<u> </u>
	Cust Operations UED-Vice Pres	<u> </u>		+		ļ	ļ	1	ļ	<u> </u>					L	<u> </u>
	Field Resources Center-Raytown		<u> </u>	L	ļ	ļ	31	1	1	I	<u> </u>		193	<u> </u>		
	Field Resource Center Director	<u> </u>	L				<u> </u>	L	I						L	
	Utility Operations Dir	1		L		44										
	Customer Serv Centers-Director			1				1				T ·				t
	Revenue Mgmt Back Office Supt	1.		ſ	1	1 7	<u> </u>	î — —	12	<u> </u>				- · · · ·	1	<u> </u>
	Billing-Raytown		1				36		<u> </u>	[t	1	+	<u> </u>		
	MO SJD Customer Service	+		+	<u> </u>	 	├── ─	f	<u> </u>	 	1			<u> </u>	<u> </u>	
	Retall Energy Markets					<u></u>	ł	 	 							+ ···
6001	UED Pricing & Econ Analysis		1,100						<u> </u>	<u> </u>				6		ļ
			+ <u>''''</u>	<u> </u>	<u> </u>	ł	ļ	l · · · · · · · · · · · · · · · · · · ·		Ļ						
	Marketing Solutions Leadership	<u> </u>	<u> </u>		ł	·	Į	ļ	<u> </u>	<u> </u>	Į	Į	L	0		
	Energy Forecasting & Research	<u> </u>	9	<u> </u>	<u> </u>	ļ	<u> </u>		L	<u> </u>					460	
6004	Consumer Energy Program	<u> </u>			<u> </u>	1,218	<u> </u>		<u> </u>	<u>L</u>						r <u>— </u>
6006	Customer Choice Programs	•				33										
6007	Retail Operations	Τ	4	1	1	22										
6016	Training Director					93			8		1		l	15		+
6017	Business Analysis Director	1	1				1	1					<u> </u>	······		
6020	UED Principal Markets	1					†			t	<u>+</u>	· · · · · · · · · · · · · · · · · · ·	<u>+ -</u>	f		
6021	Market Research	+	1	†		t		i	l ·	<u>+</u>						
6023	Retail Svcs Gas Alloc - Reg						ł	1	ł					90		<u> </u>
6023	Retail Svcs Elec Alloc	+	6,367	+ · · · · · · · · · · · · · · · · · · ·		388	<u> </u>	<u> </u>		<u> </u>	╉─────			1		
			0,307	·		300		 	149		+		<u> </u>	33	42	L
6027	Community Communications Dir		· · · · · · · · · · · · · · · · · · ·			L	ļ	ļ								
6028	Quality Assurance		+			7	L	ļ	I							
6031	Retail Services Leadership								27				1	3,289	1	<u> </u>
6033	SE Region Sales Leadership									· · · · · · · · · · · · · · · · · · ·			1		1	1
8100	Community Relations - General			1	1	1	1	1	1	1		1 <u> </u>	1	5	<u>+</u>	+
6101	Community Relations - Central	1		1				1		T	+	<u> </u>	┿───━─	t		+
6111	Economic Development-General	T	1	r	1	1	T	1	1	<u> </u>	<u> </u>	+	<u>+</u>		· · · · · · · · · · · · · · · · · · ·	+
	Econ Development - Marketing	+	1	t · · · · · · · · · · · · · · · · · · ·		43	1	+ · · · · · · · · · · · · · · · · · · ·	19	<u>├────</u> ─	+	<u> </u>	+	82		
	Community Relations MO		<u> </u>	<u> </u>		+	+	t	19	<u> </u> -	<u>+</u>	+	·	<u> </u>	25	L
	UED Headquarters-President		+	1	<u> </u>		<u> </u>	<u> </u>	+	<u> </u>	+	<u> </u>		18		
		+	+		+	6,863	<u> </u>	┿╌╌╌ー			<u></u>	<u> </u>			14	
	President-Global Networks Grp	+	44			40		·	290	L	L		2	22		
	Business Services Team			<u> </u>	<u> </u>	<u> </u>	I							46		<u> </u>
	MO Electric SR VP	<u> </u>	<u> </u>	4	<u> </u>		I	L						5		<u> </u>
	PS Procurement	<u> </u>			L			1			1	1	1	†	+	<u> </u>
6162	PS Engr/Generations Svcs				1		1	1	1	1	1	·	+	<u> </u>		ł
	North MO Elect Dist Mgt					1	1		<u> </u>	† – – – – – –	<u> </u>	<u> </u>	+	 	18	L
	IA/MO Gas VPHQ	+	T	1	1	1			<u> </u>	<u>├────</u> ─	1	· · · · · -	+	<u> </u>	<u> </u>	
	IA/MO Gas Business Ops Mgr	+	- <u>†</u>	+		<u>├──</u> ──	<u> </u>		+	ł	├ ──	<u> </u>	 _	<u> </u>		1
6167	WestlA/NrthMO Ops Mgr	- <u>+</u>	+	+			<u> </u>	╄╼───	·	<u> </u>	<u> </u>			1		1
		+		f	+		<u> </u>	l	<u> </u>	L						<u> </u>
			1	1	1	17	1 3	1	35		1	T		1	<u> </u>	t
6311	Financial Mgmt-AQN State Supp	+		+		+				1		1				
6311 6312	Financial Mgmt-AQN Central Sup					<u> </u>	14			1		<u> </u>	┼────			
6311 6312 6327	Financial Mgmt-AQN Central Sup HR & Central Safety		39	<u> </u>		51					<u> </u>	<u> </u>		94	1	
6311 6312 6327	Financial Mgmt-AQN Central Sup		39				14		- 49				2	94	1	

-

·

Т

ŀ.

	Office and Wa														
	onito onta tra	Fostage and t	Uanaes	Janitorial Sen	Equipment &	Office and Eq	Security Expe	Safety and M	Printing Expe	Cash Over an	Co Dues/Fee	Co Dues/Fee:	Economic De	Office Rent/L	MEALS for
ement Information		2	11												
M-Combo Gas & Electric	2	12		1]								1	1
er of Mtts-MO	515	8							57	<u> </u>		-			1
k Fleet Management		51		1	· · · ·			19	(240)	· · · · · · · · · · · · · · · · · · ·	<u> </u>			1	+
ement	412	221				· · · ·			162	-	†	·		+	
Ized Services VP	298	30							261	<u> </u>	7		<u> -</u>		1,0
ss Solutions	13	10				· · ·			8		· · ·	ł	<u> </u>		1
ervice Center-Lincoln	116				<u> </u>							·		<u> </u>	
		7							7		<u> </u>	+ · · · · · · · · · · · · · · · · · · ·	L	<u>↓</u>	2
ner Srv Ctr-Raytown	647				<u> </u>				267			· · · · ·			4
ner Service Center-Monroe					I					L			L	<u> </u>	
e Management Dir		0				1			33						
Omaha		65							6			1		1	
ts Receivable Mgmt	21	2							2		34				T
ance Processing	20	38		Ţ			1	r	210	34	25	1	1	1	1
and Collections	4	113		Ì	1			1	9		(4		1		
ommunic Svcs-Director		8	1				14		609		19		+	<u> </u>	+
cessing	(1.333)	250,113	1		487	3,690			49,569		6		+		+
/Sales Communications	(,,,,,,,,,,,,,,,,,,,,,,,,,,,,,,,,,,,,,,			h									<u>+</u>		+
perations UED-Vice Pres		0								<u> </u> −−−			╆		+
	1.647	2				ł							+		-
lesources Center-Raytown	1,64/	2	 		<u> </u>	ł	 	<u>⊦ </u>	71		·	·	+		
esource Center Director													ļ	<u> </u>	<u> </u>
Operations Dir	1							ļ	ļ	<u> </u>		l	L	<u> </u>	
ner Serv Centers-Director			1					L	13				L		
ue Mgmt Back Office Supt	24											1	Γ		
Raytown	26	2	ł						69	1			Т		1
D Customer Service	1	(23,787)						1				1			
Energy Markets	Ì	8		1		T	1		3	1	1	146	1	1	
ricing & Econ Analysis	1	2	1				1				1		h	· · ·	+
ting Solutions Leadership	51	26				·			88	<u> </u>	1	24	╉━───		+
/ Forecasting & Research		,				· · · · · · · · · · · · · · · · · · ·	+	1	0		1				+
mer Energy Program		4	<u> </u>	+	1	 -		<u>+</u>	40		+		╉────		+
ner Choice Programs		· · · · ·	1	1			+	· · · · · ·	161			4	╂─────	<u> </u>	+
Operations	4	6		1		<u> </u>	┫╼╍╴──────		27			- 4			<u> </u>
	2	32				· · ·									
ig Director	<u> </u>								242				L		<u> </u>
ess Analysis Director						l		ļ	1		<u> </u>			<u> </u>	
rincipal Markets	! <u></u>	<u> </u>							20		<u> </u>		Γ		
Research		<u> </u>	<u> </u>										T	1	T
Svcs Gas Alloc - Reg	13								13		100	0	1		†
Svcs Elec Alloc	16	13	1	1					10	· [10,727	325	1		
unity Communications Dir	9	10	1						7						+
Assurance		0	1			31			38				+	+	
Services Leadership		12		1		T		1	2		- <u> </u>	· · · ·	+	- <u>†-</u>	+
gion Sales Leadership		10			· · · · · · · · · · · · · · · · · · ·		+		<u>+</u> =	· · · · · · · · · · · · · · · · · · ·			+	+	
unity Relations - General		4				<u> </u>							┼───		
unity Relations - Central	+	1 1				1	- <u> </u>		[•]	1	· · · · · · · · · · · · · · · · · · ·	324		+	-
mic Development-General	1	0				·†		+	15	+					
	50						+	+	15	+	61	32			
Development - Marketing	50						+	+	+	+		<u> </u>	243		
unity Relations MO	23							┥───	244		1,514				
leadquarters-President	56					l		3	131			124			1
ent-Global Networks Grp	158								337		36,275				1
ess Services Team	<u> </u>	356			1				2,214		23	-	τ	1	1
ectric SR VP	472				1		1		2			21	· · · ·	·	
ocurement		0					1			1		<u> </u>	+	+	+
gr/Generations Svcs		5	1	T	1		T	41	T	1	T	+	+	+	+
MO Elect Dist Mgt	4		1			1	1	†	<u> </u>	+	+	+	+	+	+
Gas VPHQ	18		2	5	26	+	+	+	+		+			- <u> </u>	
	+ ¹⁰	1					+	<u>├</u>	5		817	·		164	1
Gas Business Ops Mgr	+	<u> </u>	+	·+		+	+	_	3						
VNnhMO Ops Mgr	<u> </u>	I	+	<u> </u>	<u> </u>	l		l						1	+
cial Mgmt-AQN State Supp	32		I						20	1			t	1	+
al Mgmt-AQN Central Sup	11		1		6			1	28		· · · · ·	<u> </u>	<u> </u>	+	+
Central Safety	177	357		1		T**	1	1	342		1	+	┼╼───	+	
& Tech Trng-Elect Trng	1			1	1	1	1			<u> </u>	·	- ````````````````````````````````	╬━━━━━━	<u> </u>	
a rear mig-clear min						L.									
	0				g 3	g 3	g 3		g 3 56	g 3 56 57	g 3 56 56	g 3 56 56 56 56 56 56 56 56 56 56 56 56 56		g 3 56 57 5 5 5 5 5 5 5 5 5 5 5 5 5 5 5 5 5	g 3 56 56 5 5 5 5 5 5 5 5 5 5 5 5 5 5 5 5

Т

ļ

!

·

۶

DeatlO		1420	1499	1503	1600	1601	1602	1603	1604	1605	1606	1607	1608	1698	1699	1701
	Description	Corporate As	Other Office E	Ins Workers C	Air Transporte	Rental Car Ex	Mileage Relm	Parking Fees	MEALS - 50%	Lodging	Entertainmen	Entertain Cus	Transportatio	Unused Airlin	Other Travel	Uniforms
5494	Measurement Information		2						0				<u>_ + </u>		1	
5550	Gen MM-Combo Gas & Electric		116		99	9	61	6	168	45				h	<u> </u>	
5559	Manager of Mt/s-MO		22		62	31	338	8	334	112			<u> </u>	+	5	<u> </u>
5566	Network Fleet Management		3						14				t	<u> </u>		
5567	Procurement		309	2	96	61	72	7	271	311				<u>+</u>	L	
5699	Centralized Services VP		36		366	97	108	12	575	145			<u> </u>		19	
5700	Business Solutions		468		168	77	69	5	121			+	<u> </u>	ļ	9	
5701	Cust Service Center-Lincoln		1,387							243		· · · · · ·			2	
5702	Customer Srv Ctr-Raytown	ł			29	78	616	0		761	1	+		1	2	
5703			1,199		21	285	330	2	522	961	ļ	0			10	
	Customer Service Center-Monroe															
5704	Revenue Management Dir	1	41		467	209	279	27	184	1,302					10	
5706	Billing-Omaha		357		105	32	396	2	331	366		0			11	
5708	Accounts Receivable Mgmt	3	73		42	27	2	0	38	21						1
5709	Remittance Processing		407		140	14	9	1	26	40			1	1	·	
5710	Credit and Collections		322		101	77	98	1	289	220	1			· · · ·	1 .	
5711	Cust Communic Svcs-Director	1	15		7	2	36	3	123			1		<u> </u>	1 1	
5712	Bill Processing		325				1		4			1		· · · · ·		
5713	Market/Sales Communications	1					<u> </u>	1	t	t	1	1	··· ····	1		+
5714	Cust Operations UED-Vice Pres	1					t	1		f		ł	<u> </u>	l		<u> </u>
5716	Field Resources Center-Raytown	1	890		60	328	697	9	1,229	1,456	4		+	1	+ ·	+
5722	Field Resource Center Director		330		~~~~~~~~~~~~~~~~~~~~~~~~~~~~~~~~~~~~~~~	328			1,229		4	+	ł	<u> </u>	46	Į
5723	Utility Operations Dir	+			9			+			+		<u> </u>	<u> </u>	I	<u> </u>
5725			12			5	21		5					L	L	_
	Customer Serv Centers-Director	+			59	⁵	,	· · · ·	79				L	I	4	
5726	Revenue Mgmt Back Office Supt		291				85		34						3	
5763	Billing-Raytown		27				206	2	70	344						
5913	MO SJD Customer Service															1
6000	Retail Energy Markets		11		14		2		72			T		1	· · · · · · · · · · · · · · · · · · ·	
6001	UED Pricing & Econ Analysis		243										h		<u> </u>	
6002	Marketing Solutions Leadership		7		40		8	1	14	5			· · · · · · · · · · · · · · · · · · ·	í		
6003	Energy Forecasting & Research		14		4		32		· · ·	1	1	f				
6004	Consumer Energy Program						1		25	1		<u> </u>		<u> </u>	+· ·	
6006	Customer Choice Programs						t	· · · · · · · · · · · · · · · · · · ·	1			<u> </u>				
6007	Retail Operations		97		8				5			ł	<u> </u>	·	· ·	
6016	Training Director		59		, , , , , , , , , , , , , , , , , , ,	11	132	0	105			<u> </u>	·	<u> </u>		
6017	Business Analysis Director		79			11		ő						L	$\frac{1}{1}$	
6020	UED Principal Markets	+		· · · · · · · · · · · · · · · · · · ·			i	0	5	5					1	
6021	Market Research															
6023	Retail Svcs Gas Alloc - Reg		0		15	3		6	33	69					1	
6023	Retail Svcs Elec Alloc		21		25	19		1	98						1	
			165		387	137	1,577	35		1,210					36	
6027	Community Communications Dir		55		114		21	3	8				1		0	
6028	Quality Assurance		44		87	4	21	2	20			1		1	0	
6031	Retail Services Leadership	1	8,053		74				5		1	1	T	1	1	+
6033	SE Region Sales Leadership									1	1		<u> </u>	†		<u> </u>
6100	Community Relations - General		336		62		227	0	117	42	1	1	t		<u> </u>	+
6101	Community Relations - Central	1	27		153	75	43	10	273	220		1	<u> </u>	t	+	-
6111	Economic Development-General		35		194	63	79	4	30			1	 		2	
6120	Econ Development - Marketing	1	54		22	28		1	51			╋┈───	 -	ł	0	
6124	Community Relations MO	1	386		98	34		7	890				├	<u> </u>	<u> </u>	
6130	UED Headquarters-President	+	1,585		133.875	110	124			419			 .		19	
6131	President-Global Networks Grp	+ • • • • • • • • • • • • • • • • • • •	94		2,012			10	184			<u> </u>		L	8	
	Business Services Team		3,384	h		26	22	5	438	115		·			7	1
6132		+	3,384	· · · · · · · · · · · · · · · · · · ·	447	97		<u> </u>	99						6	
6160	MO Electric SA VP	1	.		L		37		35		143				<u>┌──</u> `	
6161	PS Procurement		1				10		6			1	1	1	·	t
6162	PS Engr/Generations Svcs		539			5	48		37	75	T	<u> </u>	<u> </u>	t	44	ł
6163	North MO Elect Dist Mgt						188		77			1	t	<u>+</u>	<u>├───</u>	
6165	AVMO Gas VPHQ		108				47		101	36		t	<u> </u>	<u>├</u> ·	+	I
6166	A/MO Gas Business Ops Mgr	1	31			53	187		68				+	<u> </u>	3	
6167	WestlA/NrthMO Ops Mgr		12			26	196	├───				.	ł	L	L	1
6311	Financial Mgmt-AQN State Supp		44		384	151			39				L			
6312	Financial Mgmt-AQN Central Sup		418		251		536	20	203	416		L	L		20	I
	HR & Central Safety	<u> </u>				49	114	2		107					1 0	
6327			795		1,412	401	1,646	49	1,228	1,621	29			I	65	
6332	Safety & Tech Ting-Elect Ting	1	89				61		151	209	I		l	i	9	
6333	Salety & Tech Trng-Gas Trng	<u> </u>	338		689	249	771	9	1,034	1,436			1	t		

r, X

	·	1702	1704	1705	1706	1707	1708	1709	1710	1711	1712	1713	1715	1716	1717	1718
DeptID	Description	FICA (OASDI		ISUTA	Medicare			401K Employe							Benelits Educ	
5494	Measurement Information								<u></u>		diameter diameter	Lanpie yee on	0	Contento Ene i	Denoite Equa	Densika Aba
5550	Gen MM-Combo Gas & Electric						37					3			<u> </u>	
	Manager of Mtls-MO						122					<u>`</u>				
5566	Network Fleet Management					1									{	
	Procurement	[183				<u> </u>	——————————————————————————————————————				
5699	Centralized Services VP						1,216					124			f	
	Business Solutions				<u> </u>	1	84		· · · · ·							
	Cust Service Center-Lincoln	1					51					222	14			
5702	Customer Srv Ctr-Raytown			1			183					709				┢━━┅──┛
	Customer Service Center-Monroe				1									· · · ·		└─── ─
	Revenue Management Dir		t	· · ·	t	•{	22		· ·	 		11	<u> </u>	├ ─ ───	<u> </u>	┟╾┈───┘
	Billing-Omaha						90					<u> </u>	8			
5708	Accounts Receivable Mgmt	1		1			2					7		······		┝───·
5709	Remittance Processing		<u> </u>			1	98			┣━──		12				<u>├──</u> ──
5710	Credit and Collections		<u> </u>		· · · · · · · · · · · · · · · · · · ·		127	(94)				552	· · ·			<u>├</u> /
5711	Cust Communic Svcs-Director				· · - · · - · · - · · · · · · · · · · ·		41	t- <u>···</u>								<u>├──</u>
5712	Bill Processing	· · · · · ·					11			<u>+</u>		<u> </u>	1	—		[
5713	Market/Sales Communications	1	1	1		· [· · · · · ·	i <u>`</u> -				†	· · · · · · · · · · · · · · · · · · ·	<u>├</u> ─────	<u> </u>		<u>├</u> ─────┘
5714	Cust Operations UED-Vice Pres	1		T			1	1		1	1		t	<u> </u>	t	├
5716	Fleid Resources Center-Raytown	1	1	T	1	1	108		· · · · · ·	<u> </u>	<u> </u>	135	1	<u> </u>	1	<u> </u>
5722	Field Resource Center Director	1	1	1	1	1 -	1	1		t	<u>†</u>		1	<u> </u>	<u> </u>	
5723	Utility Operations Dir	1	T	1	1	1	28	1		<u>+</u> −·····	1	1	t —		1	t
5725	Customer Serv Centers-Director	1	, <u> </u>				94			<u> </u>		1	· · · ·	<u></u>		
5726	Revenue Mgmt Back Office Supt	1		1		1	34			·	†	2				<u> </u>
5763	Billing-Raytown		1				12					13		<u> </u>		
	MO SJD Customer Service		<u> </u>	1		· · ·		· · · · · · · · · · · · · · · · · · ·		<u> </u>	<u> </u>	+	· · · · · · · · · · · · · · · · · · ·			
	Retail Energy Markets				1	· · · ·				<u> </u>		8	· · · · · · · · · · · · · · · · · · ·	·		├ ────
6001	UED Pricing & Econ Analysis			1			· · · · · ·				 	<u>+</u>	h			├── ──
6002	Marketing Solutions Leadership	1		1			·						i			<u> </u>
6003	Energy Forecasting & Research						14				1			<u> </u>		
	Consumer Energy Program											1		<u> </u>	· · · · ·	<u> </u>
6006	Customer Choice Programs		1				38	· · · ·	·	I		1	·	· · · · · · · · · · · · · · · · · · ·		·
6007	Retail Operations		1				54	t			t		<u>↓</u>	<u> </u>		
6016	Training Director						568	1							·	<u> </u>
6017	Business Analysis Director	1					21	1	1		· · · · ·	·	+	<u> </u>	· · · · · ·	<u> </u>
6020	UED Principal Markets							1				····-		<u> </u>	· · · · · ·	<u> </u>
6021	Market Research		1				61	1				· · · · · · · · · · · · · · · · · · ·				├── ──
	Retail Svcs Gas Alloc - Reg	1	1	T			6				1	3		<u> </u>		
6024	Retail Svcs Elec Alloc		1				(84					71				├── ─
6027	Community Communications Dir				1		11				· · ·	238		<u>+ · — — · · · · · · · · · · · · · · · · </u>		├ ─────
6028	Quality Assurance						46									<u>├───</u>
	Retail Services Leadership						137					1	T			├── ·──
	SE Region Sales Leadership									· · · · · · · · · · · · · · · · · · ·		1	<u> </u>	1	†	<u> </u>
6100	Community Relations - General						11			1	<u> </u>	1	<u> </u>	<u>†</u>	t	├ ────
6101	Community Relations - Central							1			1	†	<u> </u>	<u>† ·</u>		<u>+</u>
6111	Economic Development-General						30			1	1	T	†	f	<u> </u>	t
6120	Econ Development - Marketing						88					t	<u> </u>	<u> </u>	<u> </u>	ł
6124	Community Relations MO						81	<u> </u>	1		1	<u>† </u>	1	I	+	┢────
6130	UED Headquarters-President						822		• — · — ·		678	<u> </u>	<u> </u>	t — —	+	<u> </u>
6131	President-Global Networks Grp						17,302		·	i	657		<u> </u>	t	+	<u> </u>
	Business Services Team	1					1		T	1	137			<u> </u>		
	MO Electric SR VP						1		<u> </u>	1	1	<u> </u>	 	<u>+ </u>	+	<u>+</u>
6161	PS Procurement				1		1			1	<u> </u>	<u> </u>	<u> </u>	<u> </u>		<u> </u>
6162	PS Engr/Generations Svcs				T	1		1		<u> -</u>	f		<u> </u>	<u> </u>		
6163	North MO Elect Dist Mgt	1	1	1	1	1	1	1	i	t	<u> </u>	1	5	<u>}</u>	╆─────	├ ────
6165	IA/MO Gas VPHQ				1				1	+	† ·	├ ───-	5	<u> </u>	+	
6166	IA/MO Gas Business Ops Mgr	1	T				<u>† </u>	1		· · · · · · · · · · · · · · · · · · ·	<u> </u>	+	·{	ł	I	<u> </u>
6167	WestlA/NrthMO Ops Mgr		1	1	<u> </u>	1	1	·	<u> </u>	L	<u> </u>	<u> </u>	╆━━━━	<u> </u>	L	
	Financial Mgmt-AQN State Supp	1	1		1		658	† · ·	<u> </u>	+		+	<u> </u>	└── ──	ļ	
6312	Financial Mgmt-AQN Central Sup	1	1		+	1	278	h	<u> </u>	├ ───────		14		_		
6327	HR & Central Safety	1	<u> </u>	1	1	+	836	<u> </u>	t	╆╼┈╍╍	69					
6332	Safety & Tech Ting-Elect Ting		1	1	1		2,424	 		<u> </u>	117	3	6	L		
6333	Safety & Tech Tmg-Gas Trng	1	1	1	1		399	<u> </u>		<u> </u>	<u> </u>	· · · · · · · · · · · · · · · · · · ·				
		· · · · · · · · · · · · · · · · · · ·	<u> </u>						L	L	L	L	1	I		

Т

		1719	1723	1724	1725	1726	1727	1729	1730	1731	1798	1799	1800	1801	1802	1803
DeptID			Benefits Sugg													
5494		Denenius or Ac		Nelocation EX	Denents Supp	Denents Aest	Delleins Li a	Denenits Grea	Delients Flub	Long reminin	DENEPTISLO	Benents Othe	Legal Fees	Accounting St	Tax Services	AUGIL SERVICES
	Measurement Information		0													
5550	Gen MM-Combo Gas & Electric							90					1,666			
5559	Manager of Mtls-MO		3													
5566	Network Fleet Management		13					(27)								
5567	Procurement		1 1					195			·		5,635			
5699			<u>├</u>	B25				241		·						
	Centralized Services VP												4,774			
5700	Business Solutions			831				199								
5701	Cust Service Center-Lincoln							612								
5702	Customer Srv Ctr-Raytown			164				187				139				
5703	Customer Service Center-Monroe															
5704	Revenue Management Dir							26			ł ·		409			
							<u> </u>					l	409			
5706	Billing-Omaha	<u> </u>	· · · · · · · · · · · · · · · · · · ·			1	<u> </u>	224]	1	L				
5708	Accounts Receivable Mgmt		1					21		i i			<u> </u>			
5709	Remittance Processing							146				10				
5710	Credit and Collections			1,825				274		· · · · ·		5	39			
5711	Cust Communic Svcs-Director	<u> </u>		.,				329		1						······
		<u> </u>	+			ŀ		020								
5712	Bill Processing	<u> </u>	 		l	ł	<u>+</u>	t		ł	ł	 _	4	L		ļ <u></u>
5713	Market/Sales Communications	<u> </u>	ļ			 	i			l	<u> </u>	L	L		<u> </u>	
5714	Cust Operations UED-Vice Pres					L						L	1	L		
5718	Field Resources Center-Raytown		12	5,161				307								
5722	Field Resource Center Director				1	1	1	139		1	t	 	1	<u> </u>	i —	i
5723	Utility Operations Dir	<u> </u>	+		1	1	1		t	1		 -	1	<u> </u>	t	 -
				·	h		+		· · ·			 				
5725	Customer Serv Centers-Director	<u> </u>			<u> </u>		4	13	_	ļ	<u>ــــــــــــــــــــــــــــــــــــ</u>		\		1	
5726	Revenue Mgmt Back Office Supt	I	1	1,885				14	L	1		0	<u> </u>		<u> </u>	
5763	Billing-Raytown	1						1		1					1	
5913	MO SJD Customer Service					1	1	1 · · ·				1		· ····		
6000	Aetail Energy Markets		-		t			261		<u>+</u>					t	
		<u> </u>				· · · · ·				1					<u> </u>	
6001	UED Pricing & Econ Analysis							72	<u> </u>		l	<u> </u>	ļ		L	
6002	Marketing Solutions Leadership							87	<u>i</u>				62			
6003	Energy Forecasting & Research											T	r			
6004	Consumer Energy Program														<u> </u>	
6006	Customer Choice Programs			(395				158	· · · · · · · · · · · · · · · · · · ·		·	+	+		1	
6007	Retail Operations		1 · · ·	1000				75			l	+	450			
								/3	 _			<u> </u>	450			
6016	Training Director			3,320								<u> </u>	· · · · · · · · · · · · · · · · · · ·			
6017	Business Analysis Director							14	<u> </u>							1
6020	UED Principal Markets								· · · · · · · · · · · · · · · · · · ·						1	1
6021	Market Research							163	1							
6023	Retail Svcs Gas Alloc - Reg		1		1			94	<u> </u>		1	1 1	+	<u> </u>	<u>+</u>	
6024	Retail Svcs Elec Alloc		+				+			+	+					·
												╆╾────└	<u> </u>			
6027	Community Communications Dir							672				L				
6028	Quality Assurance				<u> </u>			17				I				1
6031	Retail Services Leadership							80			1		10,086	<u> </u>		
6033	SE Region Sales Leadership							134				1	28	t	1	t
6100	Community Relations - General	<u> </u>	1	i	1	1	<u> </u>	172	<u> </u>	1	1	1	4,077	 	<u> </u>	·
	Community Relations - Central	+	+		1		+	300		+		+	+ 4,077	∤	<u> </u>	
6101		<u> </u>	1	· ···	4	+				+		_	<u> </u>	<u> </u>	L	1
6111	Economic Development-General	<u> </u>	<u> </u>		 		1	17		1	1	1	30	1	1	1
6120	Econ Development - Marketing		1					21				1			1	·
6124	Community Relations MO							62	[†	 	<u> </u> -
6130	UED Headquarters-President				1			24			t		17.046	t	<u>+-</u>	
	President-Global Networks Grp	+			·	+	+			+	+	+		+	<u> </u>	<u> </u>
6131			+	l		+	-l	7			L	<u> </u>	1,745			
6132	Business Services Team		+	I					L				15,736	1	216	
6160	MO Electric SR VP												416		1	T
6161	PS Procurement		8	· · · · ·				73	1		· · · · ·	+		├─ ──	<u> </u>	
6162	PS Engr/Generations Svcs	1	16		1	1	1	· · · · · ·	+	 	+	+	+	<u> </u>	<u> </u>	ł
			4		- 	+	+	+	+	+	4	ļ	<u> </u>	<u> </u>		1
6163	North MO Elect Dist Mgt		4 4	<u> </u>		L	<u> </u>	ļ					40			
6165	AVMO Gas VPHQ			286					1				204		T	<u> </u>
6166	A/MO Gas Business Ops Mgr		1	220					T	1	1	1	<u> </u>	<u>├──</u> ──	 	
6167	WestlA/NrthMO Ops Mgr	<u> </u>	1	1	1	1	1	1	1	1	1	+	+	ł	+	
	Financial Mgmt-AQN State Supp	+	· · · · · · · · · · · · · · · · · · ·	297			+		 			+				
6311		4		297	+		·	171	<u> </u>	<u>+</u>	1	4				
6312	Financial Mgmt-AQN Central Sup		1	L	<u> </u>		<u> </u>	183	1		1			1	1	1
6327	HR & Central Safety		2		3			138		<u> </u>	T	2	807	+	<u> </u>	<u> </u>
6332	Salety & Tech Trng-Elect Trng			-	1	1	1	1	<u> </u>	1	+	+	+	ł	 	<u> </u>
6333	Safety & Tech Tmg-Gas Trng		1	t	+		1	ł"	+	+	+	+	+	L		
0000	Torrity at least thing date thing		. i		J	<u> </u>		<u> </u>	<u> </u>	L				1		

ł

5494 5550 5559 5566 5567	Description Measurement Information	Computer Fee	Environmenta	Transfer Ager	Caslesiant Ca	1808	1809	1810	1811	1812	1813	1814	1815	1817	1818	
5550 5559 5566 5567				THAT IS IS I FUNDED	Geological Fe	Engineering R	Consulting Fe	Benefit/Pavrol	Directors Fee	Management	Collection Ac	Tree Trimmin			Telemarketing	1819 Op-Line Son
5559 5566 5567	A			×.	······					ind agoindrift	o on o di di di di Ag	1100 110101		1 Burb Calibio	Telemarkeus	UII-LINe Ser
5566 5567	Gen MM-Combo Gas & Electric						351									
5567	Manager of Mtls-MO										·····			407		— ——
	Network Fleet Management						116						t	2		<u> </u>
5699 Te	Procurement						2,783			· · · · · · · · · · · · · · · · · · ·		····		898		<u> </u>
	Centralized Services VP						577							137		<u> </u>
5700	Business Solutions						12,684							13/		
5701	Cust Service Center-Lincoln					· · · · · · · · · · · · · · · · · · ·		l	-					516		
5702	Customer Srv Ctr-Raytown				-	30										<u> </u>
	Customer Service Center-Monroe						(2,210)	·						3,528	· · · · · · · · · · · · · · · · · · ·	<u> </u>
	Revenue Management Dir				· · · ·		74									┢━━━━
	Billing-Omaha						1,253							613		<u> </u>
	Accounts Receivable Mgmt					F	74						-	613		<u> </u>
	Remittance Processing	1						14	58							L
	Credit and Collections						3,168	266		738	68,933	— ·		5,055		<u> </u>
	Cust Communic Svcs-Director					t · · ·	0,100	200		/38	00,933	<u> </u>	133	15,706		
	Bill Processing													13		<u> </u>
	Market/Sales Communications				· · · · · · · · · · · · · · · · · · ·								4			L
	Cust Operations UED-Vice Pres						<u> </u>		<u> </u>		(2)					L
	Field Resources Center-Raytown	í – – –				l	<u> </u>	 	<u> </u>		<u> </u>	<u> </u>	+		·	<u> </u>
	Field Resource Center Director					l		1				·	├ ────	 		L
	Utility Operations Dir					 - ····-		·		·					ļ	L
	Customer Serv Centers-Director					 		<u> </u>				ł				┝───
	Revenue Mgmt Back Office Supt	i				<u>†</u>			·	 		 	÷	-		
	Billing-Raytown	<u> </u>			 	<u> </u>		84	<u> </u>	 				4,051		Į
	MO SJD Customer Service	<u> </u>		··· ·				<u> </u>		l				160		
	Retail Energy Markets							l		l						1
	UED Pricing & Econ Analysis			<u>-</u>			233									57
	Marketing Solutions Leadership					<u> </u>	233	· · · · · · · · · · · · · · · · · · ·								
	Energy Forecasting & Research						919									i .
	Consumer Energy Program						175	l							_	18
	Customer Choice Programs	r						<u> </u>				 				
	Retail Operations	· · · · -			ļ	·	313	i		·						
	Training Director						226									
	Business Analysis Director				<u></u>		548		<u> </u>					1		
	UED Principal Markets					- <u> </u>		<u> </u>								
	Market Research															
	Retail Svcs Gas Alloc - Reg				[<u></u>	146					L				
	Retail Svos Elec Alloc						10,481						· · · · · · · · · · · · · · · · · · ·			
	Community Communications Dir	f					10,481									
	Quality Assurance	· · · -						<u> </u>						25		
	Retail Services Leadership						73	<u> </u>					1	15		
	SE Region Sales Leadership				·	ł	251					ļ				2
	Community Relations - General		·			<u> </u>	329		·			ļ				
	Community Relations - Central	·			<u> - · · · · · · · · · · · · · · · · · · ·</u>	<u> </u>	194	ŀ	l	F						
	Economic Development-General					l	97		Ļ	L	L	<u> </u>				
	Econ Development - Marketing				·	ł	484	 				<u> </u>		1,630		
	Community Relations MO					F	362	<u> </u>		L					1	18
	UED Headquarters-President	{			ł <u></u>		1,723			L						<u>~</u>
	President-Global Networks Grp					↓	33,968							54		
	Business Services Team	ł				<u> </u>	2,354							278		3
	MO Electric SR VP				·	<u> </u>	26,187									
	PS Procurament					<u> </u>								[
		<u> </u>			· · · ·									·	· · · · · · · · · · · · · · · · · · ·	
	PS Engr/Generations Svcs					<u> </u>								· · · · · ·		·
	North MO Elect Dist Mgt										<u></u>					<u> </u>
	IA/MO Gas VPHQ				ļ.,		66	1					1	150		<u> </u>
	IA/MO Gas Business Ops Mgr											_·	1		— — —	<u> </u>
	WestiA/NrthMO Ops Mgr											1				
	Financial Mgmt-AQN State Supp						410						<u>+ </u>			
	Financial Mgmt-AQN Central Sup						3,649		· · · · ·			l	t	<u> </u>		<u> </u>
	HR & Central Safety			4			478		· · · · · · · · · · · · · · · · · · ·	<u> </u>	·····		<u> </u>			
	Safety & Tech Ting-Elect Ting							r — –					<u>+</u>	168		
6333	Safety & Tech Trng-Gas Trng							· · · · ·					1	713		

i

!

.

		1820	1821	1822	1824	1825	1899	1900	1903	1004						
DeptID	Description		Contr Paymer	Contr Paymer	3rd Party Insu	Contractor Pa	Other Outeide	Magazillower	1903 Mandauto/Bro	1904 Rugingan Diff	1905	1906	1907	1908 Trade Show/C	1999	2000
5494	Measurement Information		e entre agrice.	ount rujno	ord r arty mod	CONTRACTOR	90	wayaz/newsp	nandouts/Bro	Business Gifts	Business Pro	Promotional I	Internet Adve	Trade Show/C	Other Advertis	Depreciation/
5550	Gen MM-Combo Gas & Electric	<u> </u>					<u></u> 1									
5559	Manager of Mils-MO	 								<u> </u>		<u> </u>				
5566	Network Fleet Management	⊢ −−−−					د				_					
5567	Procurement	1					1.000									
5699	Centralized Services VP	<u>+</u>			·		1,006							4		
5700	Business Solutions						1,940					534				
5701	Cust Service Center-Lincoln						28									
5702	Customer Srv Ctr-Raytown		29,157		-		30									
5703	Customer Service Center-Monroe		20,107				1,528					5				
5704	Revenue Management Dir	<u> </u>														
5706	Billing-Omaha	(13,801)			~		0									
5708	Accounts Receivable Mgmt	(13,001)					(1,324)							1		
5709	Remittance Processing	2,381				· · · ·						28				
5710	Credit and Collections	2,331			2		8,170									
5711	Cust Communic Svcs-Director	<u>_</u>			`		992									
5712	Bill Processing	<u>+</u>					6,303		16,643		651	96	<u> </u>		9	
5713	Market/Sales Communications						3,873						<u> </u>			
5714	Cust Operations UED-Vice Pres	<u>+</u>	h				<u> </u> −−−−−			 		 				
5716	Field Resources Center-Raytown	<u>†~</u>			3		21			<u> </u>		ļ	<u> </u>	L		
5722	Field Resource Center Director	·					21	·		4		1	<u> </u>	94		
5723	Utility Operations Dir	<u> </u>									l		ļ	I		1
5725	Customer Serv Centers-Director	†	·							<u> </u>						
5726	Revenue Mgmt Back Office Supt	†	t				303		· · · · ·	<u>├────</u>		11		ļ		
5763	Billing-Raytown	╞────								<u> </u>		<u> </u>	<u> </u>			
5913	MO SJD Customer Service	† •	-				ł						<u> </u>			
6000	Retail Energy Markets															
6001	UED Pricing & Econ Analysis	<u> </u>					(41)		87	<u> </u>						[
6002	Marketing Solutions Leadership	-					21									
6003	Energy Forecasting & Research	<u>+</u>	1,254				1,467	74	53			2				
6004	Consumer Energy Program	İ	1,201				1,407			{		[[(
6006	Customer Choice Programs	<u> </u>			· · · · -		┟╍─────└		336		16	9			19	
6007	Retail Operations	— ————							6		653					
6016	Training Director	<u> </u>										192	<u> </u>			
6017	Business Analysis Director						11,823			<u> </u>		2				
6020	UED Principal Markets						11,020						<u> </u>			
6021	Market Research						1,282				147		<u> </u>			
6023	Retail Svcs Gas Alloc - Reg						168		130	47		<u> </u>	l			
6024	Retail Svcs Elec Alloc						22,134		2,763	513	87	3			13	
6027	Community Communications Dir								2,703		1,187		<u> </u>			
6028	Quality Assurance						28						<u> </u>		828	
	Retail Services Leadership						59					9	<u> </u>			
6033	SE Region Sales Leadership						· · · · · · · · · · · · · · · · · · ·				256	296	<u> </u>	<u> </u>		L
	Community Relations - General						150				256	296	<u> </u>	·		
	Community Relations - Central						17		·	<u></u>	<u> </u>	· · ·		·		
	Economic Development-General						2			i						
	Econ Development - Marketing						2			<u>├</u>		10				
	Community Relations MO						77	197	159		170	499	37			
	UED Headquarters-President						6,007			17		499		1	34	
	President-Global Networks Grp							12,024		<u> </u>				L		
	Business Services Team						166				24	279				
	MO Electric SR VP					-				<u>├</u>						
6161	PS Procurement															
	PS Engr/Generations Svcs							<u> </u>					····			
6163	North MO Elect Dist Mgt						8						<u> </u>			
	IA/MO Gas VPHQ					·										
	IA/MO Gas Business Ops Mgr						45			<u> </u>						
	WestlA/NrthMO Ops Mgr	[]								<u> </u>						
6311	Financial Mgmt-AQN State Supp						28									
	Financial Mgmt-AQN Central Sup	<u>┌─── </u>		·			20									
	HR & Central Safety						2.080									
	Safety & Tech Trng-Elect Trng					—	2,080			7	_	41				
6333	Safety & Tech Tmg-Gas Trng	<u> </u>					2,107									
					I	ł	2 ,107									

. !

τ.

<u>-</u> -		2100	2200	2203	2204	2205	2209	2210	2300	2400	2401	2402	0400	2400	0500	0500
DeptID	Description	Amortization		State and Loc		Sales Tax				Charitable Co	2401 Rolitioni Contr	2402 Social & Comi	2403	2499 Other Cosht	2500	2503
5494	Measurement Information	renoralation		Glate and Loc		Calos Tax	003110332000	TEAL DI TEISO	Unconsciole I	Chanadie CO	Folitical Cont	Social & Com	Loopying Con	Other Colland	Dank and Cre	insurance Boi
	Gen MM-Combo Gas & Electric	· · · · · · · · · · · · · · · · · · ·							· · ·							
5559	Manager of Mtls-MO		┣────		<u> </u>	}				<u>-</u>						
5566	Network Fleet Management		+					·								
5567	Procurement													·		
5699			∲							10						L
	Centralized Services VP					<u></u>										<u> </u>
5701	Business Solutions		 						· · · · · · · · · · · · · · · · · · ·						(71)	
5702	Cust Service Center-Lincoln		ļ													
5702	Customer Srv Ctr-Raytown		I													
	Customer Service Center-Monroe		ļ													
5704	Revenue Management Dir	<u> -</u>	<u> </u>													
5706	Billing-Omaha															l
5708	Accounts Receivable Mgmt		<u> </u>						(100)					(106)		
5709	Remittance Processing					L									53,205	L
5710	Credit and Collections	ļ	<u> </u>	<u></u>		<u> </u>					L					
5711	Cust Communic Svcs-Director			<u> </u>			2									
5712	Bill Processing	<u> </u>														
5713	Market/Sales Communications				1		1	1								
5714	Cust Operations UED-Vice Pres															
5716	Field Resources Center-Raytown									1						["
5722	Field Resource Center Director		Τ													
5723	Utility Operations Dir		1		<u> </u>			···			[1		
5725	Customer Serv Centers-Director	1	1							· · · · ·		1	I		t	i
5726	Revenue Mgmt Back Office Supt	1	1									<u> </u>		<u> </u>		·
5763	Billing-Raytown	1	1	1 ·	[• • • • • • • • • • • • • • • • • • •			<u> </u>				t				
5913	MO SJD Customer Service			1			t			· · · · · · · · · · · · · · · · · · ·					i	
6000	Retail Energy Markets		1				+							<u> </u>		<u> </u>
6001	UED Pricing & Econ Analysis	+ .			÷	t		<u> </u>	l		┣━━	t —	{	{	 	<u> </u>
6002	Marketing Solutions Leadership	1	1	1	<u> </u>	1		}		+	┣━──			<u> </u>		l
6003	Energy Forecasting & Research		••••• •••••••••••••••••••••••••••••••					ł		+	╊━━━━	<u> </u>		<u> </u>	·	
6004	Consumer Energy Program		1		· ·					┨─────	┠────	i	<u> </u>	<u> </u>		<u> </u>
6006	Customer Choice Programs		+	· · ·					l	+			·	<u> </u>		l
6007	Retail Operations		+		ł							<u> </u>				,
6016	Training Director		t							·				<u> </u>	· · · · · · · · · · · · · · · · · · ·	<u> </u>
6017	Business Analysis Director	+	1		· · · ·		+					· · · · · · · · · · · · · · · · · · ·		ł		L
6020	UED Principal Markets											<u> </u>				L
	Market Research	-	+				+		[· ·······		┢────				
6021 6023					<u> </u>		 							1	l	L
	Retail Svcs Gas Alloc - Reg			+	<u> </u>	+		I		<u> </u>	L	ļ		0		L
6024	Retail Svcs Elec Alloc											L		1		L
6027	Community Communications Dir		· · · · ·			· · · ·				491						
6028	Quality Assurance			<u> </u>	↓			<u> </u>	ļ		L	<u> </u>				
6031	Retail Services Leadership								L				L			
6033	SE Region Sales Leadership	-							ļ	L						
6100	Community Relations - General	-	<u> </u>				·	L	<u></u>		L	8	L			
6101	Community Relations - Central	+	L		Ļ	<u> </u>		L			L					
6111	Economic Development-General		<u> </u>		<u> </u>										-	
6120	Econ Development - Marketing				L	-								[<u> </u>
6124	Community Relations MO				l					9,520		3,524			·	
6130	UED Headquarters-President				1						1			l	†	<u> </u>
6131	President-Global Networks Gro										·		· · · · · · · · · · · · · · · · · · ·	t		
6132	Business Services Team									· · · · · · · · · · · · · · · · · · ·		· · · · ·		t	<u></u>	┢──────
6160	MO Electric SR VP				1	1	T		l	1	1	· · · · · ·		† · · · · · · · · ·	<u>+-</u>	┢─────
6161	PS Procurement				1	1		r	· · · · · · · · · · · · · · · · · · ·	<u> </u>	<u>⊢</u>	t — —	<u> </u>	<u> </u>	<u> </u>	├ ──
6162	PS Engr/Generations Svcs	1	T	İ.	1	1			<u> </u>	<u> </u>	<u> </u>	† •	<u> </u>	<u> </u>	ł	<u> </u>
6163	North MO Elect Dist Mgt	1	1	1	1	1	<u> </u>	<u> </u>	1	┨	<u>-</u> −−	<u> </u>	<u>}</u>	<u> </u>	<u> </u>	<u> </u>
6165	IA/MO Gas VPHQ		1	+	1	+	1	1	t		<u> </u>	+	 	·		
6166	IA/MO Gas Business Ops Mgr		1	+	+	t	3	<u> </u>	<u> </u>	+		—	ł	<u> </u>		
6167	WestlA/NrthMO Ops Mgr	+	+		 	+		·	ł	 	<u> </u>	<u> </u>	L			l
		+	<u>+</u>	+	} ~~	 	ł		L	<u> </u>	<u> </u>					r
6311	Financial Mgmt-AQN State Supp		+	 			<u> </u>	L		<u> </u>						<u> </u>
6312	Financial Mgmt-AQN Central Sup		<u> </u>	1	<u> </u>		L			1						
6327	HR & Central Safety		<u> </u>		l	1								730		
6332	Safety & Tech Trng-Elect Trng									1			t	<u> </u>	<u>+</u> .	
6333	Safety & Tech Trng-Gas Trng		<u>ــــــــــــــــــــــــــــــــــــ</u>	L		L			-			<u> </u>		†	┝────	
	· · · ·															

ļ

ŝ

1

Dontil D	Barrie and a second second second second second second second second second second second second second second	2607	2610	2611	2700	2701	2703	2704	2706	2799	3000	3099	3200	3300	3302	3307
Deptio	Description	Auto Liability	Workers Com	Workers Com	Vehicles Fuel	Vehicle Maint	Vehicles Lice	Venicles Ren	Vehicle Maini	Vehicles Othe	AFUDÇ	Other Interest	Regulatory Co	Interview Exp	Job Placemer	Search Firm
	Measurement Information														h	
	Gen MM-Combo Gas & Electric						1		1							
	Manager of Mtls-MO					· · · · ·								51		
566	Network Fieet Management			(56)			·	48							}	L
5567	Procurement				3		i							4		<u> </u>
	Centralized Services VP		-	9,334	2					· · · · ·				4		
	Business Solutions			(0)						· · · · · · · · · · · · · · · · · · ·	(70)				 	32
5701	Cust Service Center-Lincoln		·	237	10						(76)	•			<u> </u>	
5702	Customer Srv Ctr-Raytown			237											 	
5703				241	40									0	23	
	Customer Service Center-Monroe						L]		
5704	Revenue Management Dir				2											
5706	Billing-Omaha				4		1							<u> </u>	<u>+</u>	
5708	Accounts Receivable Mgmt				2	1							1			
5709	Remittance Processing			53	1							· · · · · · · · · · · · · · · · · · ·	t			<u> </u>
5710	Credit and Collections			(25)	1	1				1			<u>-</u>	203		130
5711	Cust Communic Svcs-Director				0			· · ·	·					203		1.00
5712	Bill Processing				†	1							<u> </u>	<u> </u>		
5713	Market/Sales Communications	-			<u>+</u>					<u> </u>		·	<u> </u>			I
5714	Cust Operations UED-Vice Pres	+	├ ── · · · · · · · · · · · · · · · · · ·	<u>├</u> ~~~~~~	<u> </u>	·····	<u> </u>	<u> </u>	ł	· · · · · · · · · · · · · · · · · · ·			<u> </u>	<u> </u>	ļ	L
5716					<u> </u>	+	<u>├</u>	ł	<u> </u>	ļ		ļ	ļ	L	L	L
5722	Field Resources Center-Raytown			(0)	14	<u> </u>		<u> </u>	I	1						
	Field Resource Center Director				L											
5723	Utility Operations Dir				L										1	
5725	Customer Serv Centers-Director	<u> </u>			_			1					[·	·	
5726	Revenue Mgmt Back Office Supt													2		
5763	Billing-Raytown				6	2								2		t
5913	MO SJD Customer Service						<u> </u>						<u> </u>		├ ───·	} _
	Retail Energy Markets		· · · ·						· · · · · · · · · · · · · · · · · · ·	+		ł	<u> </u>		<u> </u>	<u> </u>
	UED Pricing & Econ Analysis			·			+					<u> </u>	<u> </u>		<u> </u>	<u> </u>
	Marketing Solutions Leadership		<u> </u>				· · · · · ·				·	 		<u> </u>		
6003	Energy Forecasting & Research		· · · · · ·					· · · ·			<u> </u>	<u> </u>	I			
	Consumer Energy Program		├ ───							· · · · · · · ·	<u> </u>				10	
6006	Customer Choice Programs		+ · · · · · · · · · · · · · · · · · · ·	·					1			L				
					1											
6007	Retail Operations															
6016	Training Director				1											
6017	Business Analysis Director														<u> </u>	h
	UED Principal Markets										 			t	<u> </u>	<u> </u>
6021	Market Research										·			 	<u> </u>	<u> </u>
6023	Retail Svcs Gas Alloc - Reg				1	1				1			+ <u> </u>	<u> </u>	 	I
6024	Retail Svcs Elec Alloc	1		· · · · · · · · · · · · · · · · · · ·	4	1		1			<u> </u>	<u> </u>	ł	├ ·	┽╴	I
6027	Community Communications Dir						· · · · · · · · · · · · · · · · · · ·	·					<u> </u>	<u> </u>	<u> </u>	L
6028	Quality Assurance		<u> </u>		i				· · · · · · · · · · · · · · · · · · ·	 			<u> </u>		<u> </u>	
6031	Retail Services Leadership				<u>+·· -</u>		<u>+</u> -	 	 	1	ł		<u> </u>		<u> </u>	
6033	SE Region Sales Leadership	+			<u> </u>			·	<u> </u>		·		<u> </u>			
6100	Community Relations - General	+	t		 	{ ·	ŧ	t	└── ──	<u> </u>	Į	L				
	Community Relations - Central			ł	 .	+		+	l	 	<u> </u>	L				
		+	<u> </u>	ł			<u> </u>	<u> </u>	l	<u> </u>						
6111	Economic Development-General				· · · · · · · · · · · · · · · · · · ·	<u> </u>	<u> </u>								T	<u> </u>
	Econ Development - Marketing				3									· · · · ·	<u> </u>	
6124	Community Relations MO	<u></u>			4								1	1	1	
	UED Headquarters-President		7,997		6						<u> </u>		<u> </u>	<u> </u>	├ ───	├ ────
6131	President-Global Networks Grp			(408)						1	† -	3,423	<u> </u>	+	·	<u> </u>
6132	Business Services Team				l	1	1	1	·	<u> </u>		0,+20	<u> </u>	1,575		<u> </u>
	MO Electric SR VP			· · · · · · · · · · · · · · · · · · ·	·	1	†° ····································	<u> </u>	t	t	<u> </u>		┝────	<u> </u>	<u> </u>	L
	PS Procurement		1		·	†	<u> </u>	<u>∤</u>	 	+	ł	<u> </u>	├	L		
	PS Engl/Generations Svcs				30					<u> </u>						
	North MO Elect Dist Mgt		∲				+	+	2	_	ļ				1	
					l											·
6165	IA/MO Gas VPHQ			ļ	1								I	t	<u> </u>	<u> </u>
6166	IA/MO Gas Business Ops Mgr			ļ	10						·		I ─`───	<u> </u>	<u>↓</u> .	<u> </u>
6167	WestlA/NrthMO Ops Mgr	<u> </u>			8					T			I		+	t
6311	Financial Mgmt-AQN State Supp							T	<u> </u>	t			<u>├──</u>		+····	L
6312	Financial Mgmt-AQN Central Sup				3			T	<u> </u>	+	103	<u> </u>				L
6327	HR & Central Safety				43		<u> </u>	1	<u> </u>	 ~	(3)		<u> </u>	L		
	Safety & Tech Ting-Elect Ting	1	t				t	<u> </u>	ł	<u> </u>	<u> </u>	L		2,321	1	(
6333	Safety & Tech Trng-Gas Trng	<u>† </u>	·		71	<u> </u>	t	ł				L				
				L	·(5	31	L	L	1					h	·

i.

7

		3399	3403	3405	9004	9005	9011	9012	9100	9102	9103			9112	9113	9114
	Description	Other Person	Aircraft Charte	Ground Trans	Vehicle Loadi	A&G Loading	PgmMgmt-EA	General Alloc	Payroll Taxes	Benefits Load	COMPENSAT	COMPENSAT	P/R Tax Load	Incentive Load	Incentive Loa	P/A Tax L
	Measurement Information								36	109	(50)	(22)	0			<u> </u>
	Gen MM-Combo Gas & Electric							_	836	2,339	(295)	(127)		(0)		
	Manager of Mtls-MO								1,502	4,525	341	147	29	328		
	Network Fleet Management	<u>г </u>			292				389	988	(1,565)	(672)	0		2	<u> </u>
67	Procurement	F							3,276	9,385		172	0		┝────	<u> </u>
99	Centralized Services VP								1,870				7			<u> </u>
00	Business Solutions								2,088	5,234			4	66		<u> </u>
01	Cust Service Center-Lincoln								7,809			1,438	(20)	(357)	90	<u> </u>
02	Customer Srv Ctr-Raytown	<u> </u>							8,160				(127)		0	
03	Customer Service Center-Monroe								(1,155)			<u> </u>		<u>,_,_,_,</u>	<u>`</u>	(
04	Revenue Management Dir						i		617					19	┣────	
06	Billing-Omaha					<u>├</u> ────			4,197				14		0	
	Accounts Receivable Momt	<u>-</u>	1				┥────		572			116				┼──
	Remittance Processing	<u> </u>		14		<u> </u>			1,314				5			+
	Credit and Collections	1		9		<u> </u>			5,577			458	- 66	1,102		
_	Cust Communic Svcs-Director	+	· · · ·		<u> </u>	<u> </u>			611			74	2		<u> </u>	<u> </u>
	Bill Processing	┼────	<u> </u>	┟────	└───	├───	{		519			16	2		<u> </u>	{
	Market/Sales Communications	┼────		<u> </u>	<u> </u>					1,000		<u>↓</u> !≌	·	<u>~</u>	<u> </u>	
14	Cust Operations UED-Vice Pres	┼────	<u> </u>	<u>+</u> -	⊢──	├───			200		+	╂─────		<u> </u>	<u> </u>	
· · · · · · · · · · · · · · · · · · ·	Field Resources Center-Raytown	+	<u> </u>	t	<u>+</u>	┢─────		 	9,614		947		<u>}</u>		<u> </u>	┥╸──
	Field Resource Center Director	+	<u> </u>	<u></u>	<u>├</u> ────	┢────	├ ────						0		2	
		┝────		<u> </u>		┣────	├ ────		288			29				J
	Utility Operations Dir		┼───	+	⊢——	┝────	└─── ─	 	41			 	0		↓	<u> </u>
	Customer Serv Centers-Director	<u> </u>		<u> </u>	<u> </u>		L		464							<u> </u>
	Revenue Mgmt Back Office Supt	<u> </u>		<u> </u>	<u> </u>	Ļ			1,140			24	3		0	
	Billing-Raytown			0	·		ļ	<u> </u>	1,137	3,402	551	237	(4)	(73)	0	
	MO SID Customer Service			<u> </u>	<u> </u>	L			<u> </u>	1	1	1	L	<u> </u>	I	
	Retail Energy Markets	10				<u> </u>	L		347				(0)			
	UED Pricing & Econ Analysis]	616	1,546	(789)	(339)		(0)		
02	Marketing Solutions Leadership	<u> </u>				L	1		680		(433) (186)	(0)	0		
03	Energy Forecasting & Research	<u> </u>	L	L	L			[606	1,591	(824)) (354)	(4)	(55)	/	
<u>04</u>	Consumer Energy Program				I			_	26	82	16	7	(1)	(10)		
	Customer Choice Programs								479	1,273	(528	(227)	(1)	(61)		
	Retail Operations	<u> </u>]	1)	541	1,338	(470) (202)	0		·	<u>↓</u>
16	Training Director								1,474	4,177	414	178	4		0	
17	Business Analysis Director					1			271	810	51	22	1			
20	UED Principal Markets								4	15	9				<u> </u>	
21	Market Research	1		1			[294	791	(102			(0)		<u> </u>
23	Retail Svcs Gas Alloc - Reg			Q			T		247				(0)			
24	Retail Svcs Elec Alloc			9	<u> </u>		1	f	4 155							
27	Community Communications Dir	1				1	1	<u> </u>	274					17	<u>├────</u>	
28	Quality Assurance	1	1	<u> </u>	<u> </u>	1	t		856				<u> </u>	26	├-	┢───
	Retail Services Leadership	†	15	<u> </u>	<u> </u>	1	1	 	593					20	+	ł
	SE Region Sales Leadership	†	<u> </u>	<u> </u>	<u> </u>	+	t 	i	1,606						┼────	
	Community Relations - General	1	1	1	<u> </u>	1	t	<u> </u>	1,000							ł
01	Community Relations - Central	<u> </u>	1	t	t	╂────	t	└── ──	484			┿╼┉┈╴╸╸	<u>↓ · · · · · · · · · · · · · · · · · · ·</u>			
11	Economic Development-General	<u> </u>	<u> · </u>	<u> </u>	<u> </u>	<u> </u>	†	<u> </u>	775					(0)		
20	Econ Development - Marketing	+	j	<u> </u>	<u> </u>	<u> </u>	; -	<u> </u>	552							
24	Community Relations MO	+	t	<u> </u>	<u> </u>	╆━━━━━	t	 	2.048				(0)	(0)		Į
30	UED Headquarters-President	<u>+</u>	90	t	┝───	<u> </u>	t	<u> </u>					<u> </u>	<u> </u>	<u></u>	<u></u>
31	President-Global Networks Grp	+	1,325	20	<u> </u>	+	<u>+</u>	 	5,463				(0)			
	Business Services Team	<u>+</u> _	1,325	<u> </u>	32	ł	+	<u> </u>	2,156				(30)			1
	MO Electric SR VP	+	<u> </u>		 	ł	 		1,665				(1)	(9)		
		+	<u> </u>	<u>├</u> ───	├───	ł	┼────	┝→	1,283		(252		L			1
	PS Procurement	+		l	└───	╂━━━━	+	<u> </u>	85							
	PS Engr/Generations Svcs	f	f	┢───		ł	f	<u> </u>	579				1	1		1
	North MO Elect Dist Mgt	<u> </u>	 		I				654					——	<u> </u>	·
	IA/MO Gas VPHQ		Ļ	Į	L	L	L		86				[t	t
	IAMO Gas Business Ops Mgr	<u> </u>	L	1					120				·	1	 	<u> </u>
	WestlA/N/thMO Ops Mgr								306					t	<u>↓</u>	+
11	Financial Mgmt-AQN State Supp		21		1	T			5,162					10.000		+
	Financial Mgmt-AQN Central Sup	T		·		1	F		5,608	16,627			(139)		<u> </u>	
12			<u> </u>	· · · · · · · · · · · · · · · · · · ·	A		<u> </u>	L		1 10,02/	ı (327	(140)	(0)	. 0	} 1	· · · ·
_	HR & Central Safety	10	71	8		· · ·	(–	40	0 170	10.001					<u> </u>	
27	HR & Central Safety Safety & Tech Ting-Elect Ting	19	71	8	363	{	<u> </u>	15	6,476 716		(499)	(215)	0		<u>_</u>	f

i I

J

DeptiD	Description	9115	9116	9200	9201	9202	9203	9204	9205	9210	9211	9220	Grand To
	Description	Clearing 1840	Clearing 1840	FDC Load Co	FDC Load HF	FDC Load Te	FDC Load En	FDC Load N	FDC Load IT	FDC ESF Allo	FDC ESF Allo	FDC USU AI	x
5494	Internation									l	4	6	
5550	Gen MM-Combo Gas & Electric												18,
5559	Manager of Mils-MO								1	· · ·	13	19	31,
5566	Network Fleet Management	ļ]	j			<u> </u>	<u>+</u> -				
5567	Procurement			23	3	0	18	14	5			·	5,
5699	Centralized Services VP			130	20		35	79	29		36		72,
5700	Business Solutions					<u> </u>			29	· · · · · ·	36	51	52,
5701	Cust Service Center-Lincoln		···-			<u> </u>			├ ────				48,
5702	Customer Srv Ctr-Raytown				ł	├ ──	<u> </u>		+		3	4	148
5703	Customer Service Center-Monroe	<u> </u>		·	1	<u> </u>	l	·			l		260
	Revenue Management Dir			ŀ	ļ	<u> </u>	·		· · · · · · · · · · · · · · · · · · ·				(22,
5706				l			ļ				7	10	13,
5708	Billing-Omaha			l	I		<u> </u>				4	5	62,
	Accounts Receivable Mgmt				I		_						10,
5709	Remittance Processing			l.									92
57 <u>10</u>	Credit and Collections			7	1	0	4	5	2		148	203	188
5711	Cust Communic Svcs-Director							1		i			59
5712	Bill Processing			T ·····		T		-		1			308
5713	Market/Sales Communications					· · · · · · · · · · · · · · · · · · ·	t	1	1			t~	- 308,
5714	Cust Operations UED-Vice Pres	i	·	†	1	<u> </u>		<u> · · · · · · · · · · · · · · · · · · ·</u>	1	t	· · · · · · · · · · · · · · · · · · ·	<u> </u>	
	Field Resources Center-Raytown	1	i	1	t –	<u> </u>	i	1	+	ł	f	ł	3
5722	Field Resource Center Director	1		<u> </u>	ł	<u> </u>	 			<u> </u>	1	+	190,
5723	Utility Operations Dir			 	ł	<u>+</u>		<u> </u>	·	+			5
5725	Customer Serv Centers-Director			h		<u> </u>		+	+		L	<u> </u>	
5726	Devenue Marrie Basis Office Such												7
5763	Revenue Mgmt Back Office Supt					<u> </u>	L		L				26,
	Billing-Raytown			ļ	ļ						14	20	20,
6913	MO SJD Customer Service							1					(39
6000	Retail Energy Markets												5
6001	UED Pricing & Econ Analysis						[11
6002	Marketing Solutions Leadership							1	t				13
6003	Energy Forecasting & Research							· · · ·			46	66	13
6004	Consumer Energy Program					T——	-	1		1			2
6006	Customer Choice Programs							t= ·	<u> </u>		i		8
6007	Retail Operations	1		1	1	†·	1	┨╴╴╴╴╴╴╴				i	
6016	Training Director				1	·		1					10,
6017	Business Analysis Director			ł	1	1	l	l		ł	<u> </u>	<u> </u>	30,
6020	UED Principal Markets					<u>+</u>			·				16,
	Market Research						— —						
6023		 · · · ·		<u> </u>	<u> </u>	l			<u> </u>				7,
6023	Retail Svcs Gas Altoc - Reg			<u>0</u>	0			0	<u> </u>		57	79	6,
	Retail Svcs Elec Alloc			4	1	0		2	1		71	101	149
6027	Community Communications Dir				<u> </u>								7
6028	Quality Assurance												15
	Retail Services Leadership			141	22	1	21	85	31			†	32
6033	SE Region Sales Leadership			L			[÷	l	t	<u> </u>	26
6100	Community Relations - General					I			1		15	20	
6101	Community Relations - Central			[1	†	i	·	<u>+</u>	24
6111	Economic Development-General			1	r	<u> </u>	1	<u> </u>	†	1	<u>+</u> ·		10,
6120	Econ Development - Marketing		-	1	1	<u>├</u>	 		<u>├</u> ────	<u> </u>			17
6124	Community Relations MO			1	1	t	†	<u> </u>	<u> </u>		142	195	12,
6130	UED Headquarters-President			1,095	168	<u> </u>		<u> </u>	 	l		 	63,
	President-Global Networks Grp	 				8		735		8			331,
	Business Services Team		ŀ	207	32	2	108	129	44	1	168	238	119,
				713	109	5	807	469	149	12			85,
	MO Electric SR VP		<u> </u>			ł					121	172	24,
	PS Procurement	ļ							1				
	PS Engr/Generations Svcs								1	r:	203	426	12,
	North MO Elect Dist Mgt]			<u> </u>		200	720	
5165	IA/MO Gas VPHQ			1	1			t	†	h			12,
6166	IA/MO Gas Business Ops Mgr	1			1	i	····	<u> </u>	·	<u> </u>			3,
	WestlA/NrthMO Ops Mgr			<u> </u>		<u>├</u>					L	L	3,
	Financial Mgmt-AQN State Supp					l		l	l				5,
	Financial Mgmt-AQN Central Sup				<u> </u>	<u> </u>		L					90,
					<u> </u>	<u> </u>		<u> </u>					107,
	HR & Central Safety	·			<u> </u>								136,
	Safety & Tech Trng-Elect Trng										<u> </u>	·	16,
3333 🗌	Salety & Tech Trng-Gas Trng	ł								<u> </u>		·	16,

t t

		1000	1001	1002	1003	1006	1090	1091	1092	1093	1094	1095	1096	[incom	1000	
DeptID	Description		Labor Straight									Labor Standb		1097	1098	1099
	USU Risk Solutions & Credit	10	15.032	135				00101000		TAX FINIGO DE	Labor Stariub	Labor Stariob		Labor Callout	Payron Other	Labor Other
	GNG IT Business Office	t	34,566			28	(169)	11,171		319			·		130	
6349	GNG IT GSS Applications		24,613				(100)	3,538		515			· · ·		130	
	GNG IT Enroy Deliv Application	t	23.577	17				5,120					·····		8	
	GNG IT Energy Res Applications		53,686		183		· · · · ·	2,850							0	ł
6356	GNG IT Webb Applications	T	15.304	166				2,722								
6357	GNG IT Field Support	1	20,085			_		2,353	-	<u> </u>						
6358	GNG IT Support Center	1	8,940			24		636		<u>F</u>						
6359	GNG IT Support Center - Tier 2	1	9,298					789								
6360	GNG IT Cust Serv Applications	1	51,847					15.442		· ·						
6361	GNG IT Telecom Services	1	2,498					10,44				· · · · · ·				
6362	GNG IT Client/Server Svcs	t	10,689			· · · ·		1,006						<u> </u>		
6363	GNG IT InfoCenter-Open Sys Syc	1	5,244					339								
	GNG IT DataCenter-Ops Svcs	9	12,292			692		766						<u>+</u>		529
6365	GNG IT Data Base Support	1	18,099					6.825						F		529
	GNG IT DataCntr-Tech Svcs	ţ	11,363		62	6		6,548	<u> </u>							2
6367	GNG IT InfoCntr-Prod Ctrl Svcs	t	6,319			99			<u> </u>	f			<u> </u>	{	[13
6368	GNG IT Infrastructure Mgmt	i	10,902								· · · · · · · · · -			ł	···-	
6369	GNG IT Communication Services	1 1	9,712	562	21	3		1,914	••••••••••••••••••••••••••••••••••••••	1					-	
6370	Regulatory Administration	9	24,285	165		210	(7)			937		· · · · ·				
6371	Regulatory Services Electric		28,398			29	0									
6372	Regulatory Services-Gas	1	2,566	· · ·		9	(0)	1	1	66		h		<u> </u>		
	Regulatory PGA		654		15	0		107	· · · · · · · · · · · · · · · · · · ·	1		1				
	Regulatory Analytical Support		43,535		93			1,379								
6376	Reg Legislative Svcs-MO		10,770							1		1		***		t1
6381	E-Business		12,059							1			<u> </u>			
6382	Regulatory Acctg Svcs-Electric		89,363					645		1		1	1			· · · ·
	Regulatory Acctg Svcs-Gas		6,502			1									l	• •••• •
6386	USU Risk Assessment & Audit		13,782	63				1						1		
6388	Property		4,255					349								t
6390	Environmental		35,078			22			1		1.				1	982
6392	Tax- Property Team		23,354						· · · ·							
6393	Tax- Sales Team		16,008	1		46			1			1		· · · · · · · · · · · · · · · · · · ·	t	1
6394	Tax-Income Team		16,581					(2,153)							<u>†</u>	<u>+−−</u> −
	GNG IT Call Center Engineering		9,288	0		35							1	1	<u> </u>	<u> </u>
7037	General Gas Tech Svcs		321								l	1	1		t	t
Grand T	otal	7,692	2,845,895	106,622	5,878	26,881	1,462	326,520	(2,002)	4,457	110	85	61	745	3,031	11,270

i

SCHEDULE BRA-4 Page 29 of 42

Í

		1100	1101	1104	1106	1109	1199	1200	1201	1202	1203	1204	1205	1206	1207	1208
DeptID	Description	Materials Stor	Materials Pure	Materials Sma	Purchase Lan	Purchase Oth	Other Materia	Local Phone S	Long Distance					Commun Equ		
6340	USU Risk Solutions & Credit	(·	0	y	13						
	GNG IT Business Office								102	6,883	71					22
6349	GNG IT GSS Applications							62	10	18	6					<u> </u>
	GNG IT Enrgy Deliv Application						14			24	(860)		(20)			
	GNG IT Energy Res Applications									20	11		<u> </u>			<u> </u>
6356	GNG IT Webb Applications								9	4	62		· · ·			
	GNG IT Field Support	9					17		62	126	53					
6358	GNG IT Support Center							0	2	6	27					
6359	GNG IT Support Center - Tier 2								7	14	5	1				
6360	GNG IT Cust Serv Applications						1	0	5	114	229					
6361	GNG IT Telecom Services							(9,877)	1,490	8	49	6,450	685	1.005		
	GNG IT Client/Server Svcs							[14	2	24	1				<u> </u>
6363	GNG IT InfoCenter-Open Sys Svc	1	Ĩ		1]		9	1	27		l			
6364	GNG IT DataCenter-Ops Svcs										24		· · · · · · · · · · · · · · · · · · ·			
	GNG IT Data Base Support	1							38	17	42		T			
6366	GNG IT DataCntr-Tech Svcs						1		4		70		F · · · · · · · · · · · · · · · · · · ·		1	
6367	GNG IT InfoCntr-Prod Ctrl Svcs							Γ		T	5					1
6368	GNG IT Infrastructure Mgmt		1						99	34	15					
6369	GNG IT Communication Services	6			1		3	4	14	657	24	150	37		46	<u> </u>
6370	Regulatory Administration								110	40						
6371	Regulatory Services Electric								3	117		1				<u> </u>
6372	Regulatory Services-Gas		0					1	2	11		1				
6373	Regulatory PGA										1	1				
6374	Regulatory Analytical Support											1	Γ	[1	
6376	Reg Legislative Svcs-MO		1				1	113		233	17	1				
6381	E-Business	2							43	123	1		i	<u> </u>		
6382	Regulatory Acctg Svcs-Electric										_					
6384	Regulatory Acctg Svcs-Gas										_			_		
6386	USU Risk Assessment & Audit						[Ö							1
6388	Property			i												1
6390	Environmental		1		25				49	107	273					
6392	Tax- Property Team								1							
6393	Tax- Sales Team															
6394	Tax- Income Team															
6397	GNG IT Call Center Engineering						1	3,577	4,101	104	44	1,027	739			
7037	General Gas Tech Svcs		1		1	1			2							<u>† </u>
Grand T	otal	464	4,337	546	684	2,381	1,863	(5,213)	17,072	14,305	2,072	18,606	1,707	1,025	84	1,494

|

SCHEDULE BRA-4 Page 30 of 42