P.S.C MO NO. 9

Original Appendix Sheet No. 1

Missouri-American Water Company

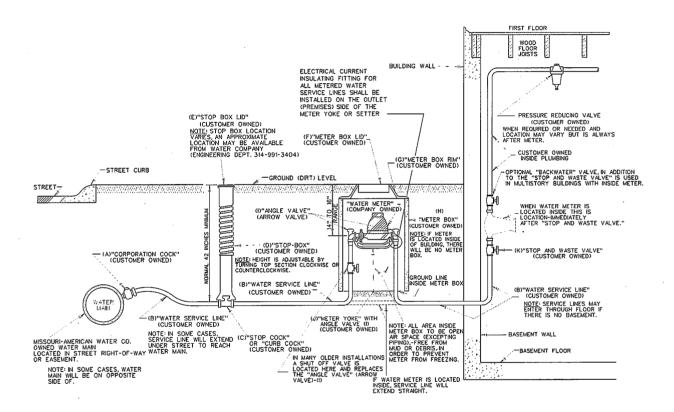
Name of Issuing Corporation

For

Missouri Service Area (St. Louis Operations

Community, Town or City

TYPICAL CROSS-SECTION - DOMESTIC WATER SERVICE LINE (RESIDENTIAL OR COMMERCIAL PREMISES)



* Indicates new rate or text

+ Indicates change

DATE OF ISSUE: October 30, 2009

DATE OF EFFECTIVE: November 29, 2009

ISSUED BY:

P.S.C MO NO. 9

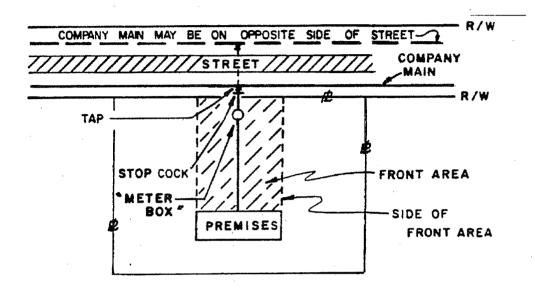
Original Appendix Sheet No. 2

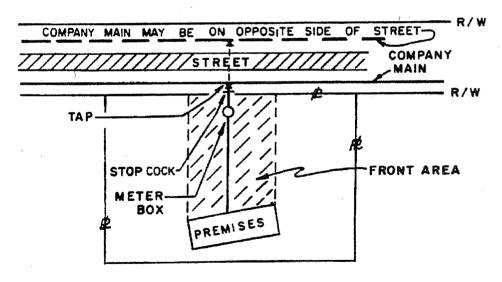
Missouri-American Water Company
Name of Issuing Corporation

For

Missouri Service Area
Community, Town or City

INSTALLATION REQUIREMENT FOR WATER SERVICE LINE – COMPANY MAIN PARALLEL TO STREET – PARALLEL TO FACE OF PREMISES





* Indicates new rate or text

+ Indicates change

DATE OF ISSUE: October 30, 2009

DATE OF EFFECTIVE: November 29, 2009

ISSUED BY:

Frank Kartmann, President

P.S.C MO NO. 9

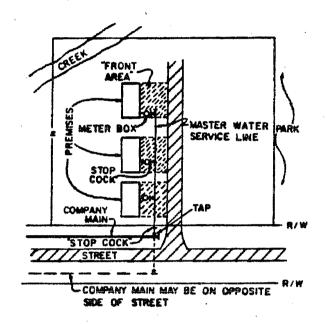
Original Appendix Sheet No. 3

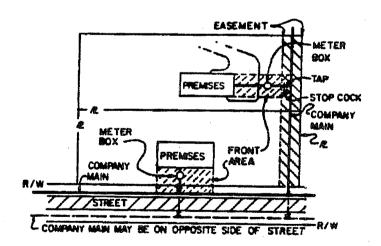
Missouri-American Water Company Name of Issuing Corporation

For

Missouri Service Area Community, Town or City

INSTALLATION REQUIREMENT FOR WATER SERVICE LINE - COMPANY MAIN PARALLEL TO STREET - PARALLEL TO FACE OF PREMISES





* Indicates new rate or text

+ Indicates change

DATE OF ISSUE: October 30, 2009

DATE OF EFFECTIVE: November 29, 2009

ISSUED BY:

P.S.C MO NO. 9

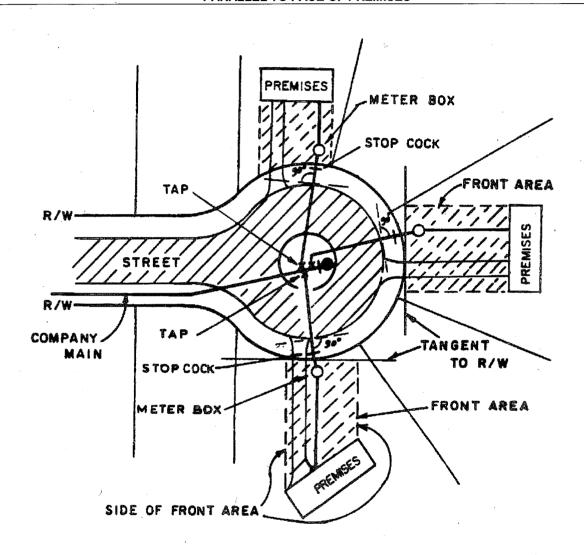
Original Appendix Sheet No. 4

Missouri-American Water Company Name of Issuing Corporation

For ·

Missouri Service Area Community, Town or City

INSTALLATION REQUIREMENTS FOR WATER SERVICE LINE - COMPANY MAIN NOT PARALLEL TO FACE OF PREMISES



* Indicates new rate or text

+ Indicates change

DATE OF ISSUE: October 30, 2009

DATE OF EFFECTIVE: November 29, 2009

ISSUED BY:

Frank Kartmann, President

P.S.C MO NO. 9

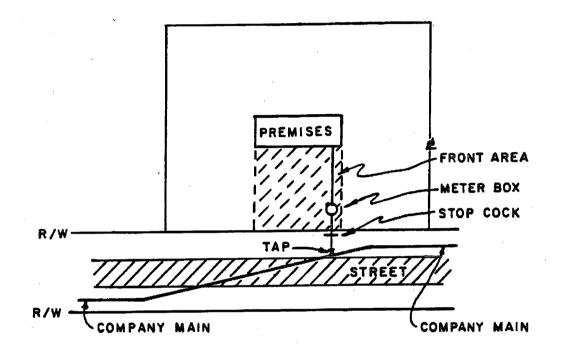
Original Appendix Sheet No. 5

Missouri-American Water Company Name of Issuing Corporation

For

Missouri Service Area Community, Town or City

INSTALLATION REQUIREMENTS FOR WATER SERVICE LINE - COMPANY MAIN NOT PARALLEL TO STREET - NOT PARALLEL TO FACE OF PREMISES



* Indicates new rate or text

+ Indicates change

DATE OF ISSUE: October 30, 2009

DATE OF EFFECTIVE: November 29, 2009

ISSUED BY:

P.S.C MO NO. 9

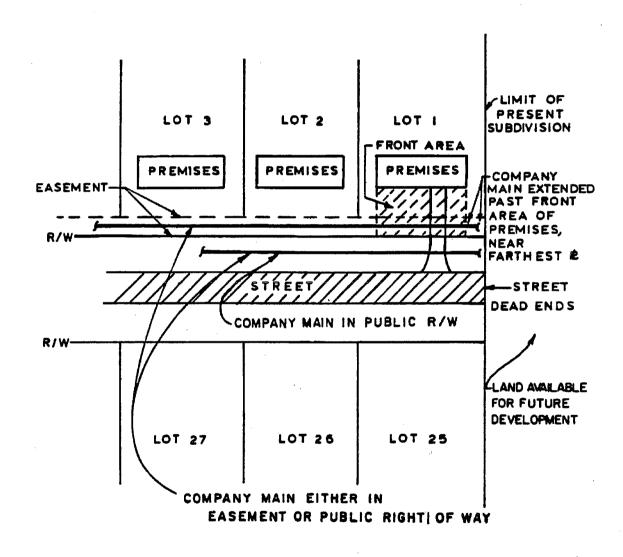
Original Appendix Sheet No. 6

Missouri-American Water Company Name of Issuing Corporation

For

Missouri Service Area Community, Town or City

MAIN EXTENSION TERMINATION NEW STREETS (EASEMENTS) - MULTI-LOT RESIDENTIAL SUBDIVISION - LAST LOT



* Indicates new rate or text

+ Indicates change

DATE OF ISSUE: October 30, 2009

DATE OF EFFECTIVE: November 29, 2009

ISSUED BY:

Frank Kartmann, President

P.S.C MO NO. 9

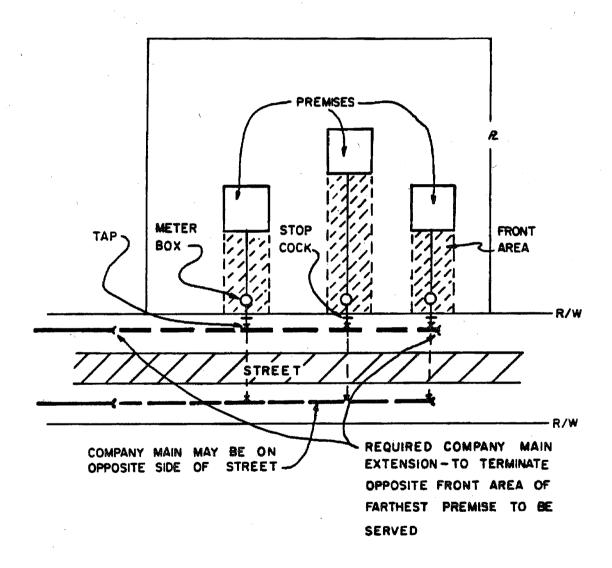
Original Appendix Sheet No. 7

Missouri-American Water Company Name of Issuing Corporation

For

Missouri Service Area Community, Town or City

MAIN EXTENSION TERMINATION EXISTING STREET (EASEMENT) - WATER SERVICE LINE TO INDIVIDUAL PREMISES



* Indicates new rate or text

+ Indicates change

DATE OF ISSUE: October 30, 2009

DATE OF EFFECTIVE: November 29, 2009

ISSUED BY:

Frank Kartmann, President

P.S.C MO NO. 9

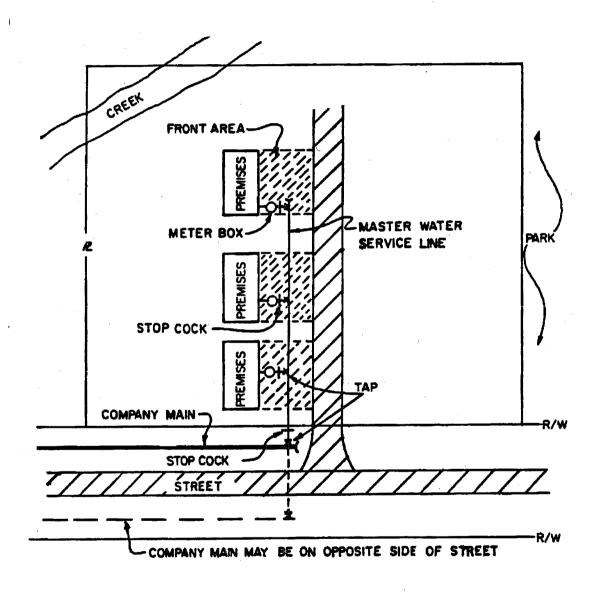
Original Appendix Sheet No. 8

Missouri-American Water Company Name of Issuing Corporation

For

Missouri Service Area Community, Town or City

INSTALLATION REQUIREMENT - MASTER WATER SERVICE LINE



* Indicates new rate or text

+ Indicates change

DATE OF ISSUE: October 30, 2009

DATE OF EFFECTIVE: November 29, 2009

ISSUED BY:

P.S.C MO NO. 9

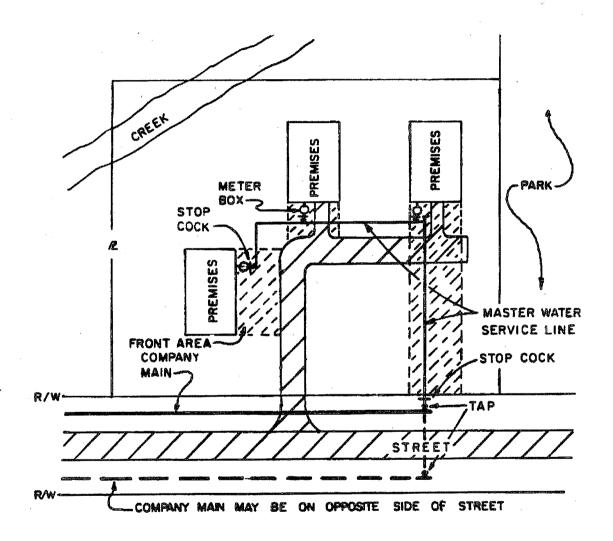
Original Appendix Sheet No. 9

Missouri-American Water Company Name of Issuing Corporation

For

Missouri Service Area Community, Town or City

INSTALLATION REQUIREMENT - MASTER WATER SERVICE LINE



* Indicates new rate or text

+ Indicates change

DATE OF ISSUE: October 30, 2009

DATE OF EFFECTIVE: November 29, 2009

ISSUED BY:

P.S.C MO NO. 9

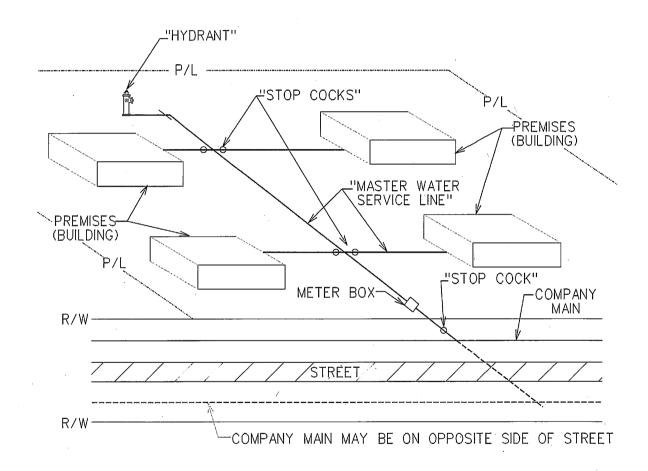
Original Appendix Sheet No. 10

Missouri-American Water Company Name of Issuing Corporation

For

Missouri Service Area Community, Town or City

INSTALLATION REQUIREMENTS - MASTER WATER SERVICE LINE COMMERCIAL OR MUTLI-FAMILY RESIDENTIAL - SINGLE OR MUTLI-STORY BUILDINGS **SERVED BY A METER(S)**



* Indicates new rate or text

+ Indicates change

DATE OF ISSUE: October 30, 2009

DATE OF EFFECTIVE: November 29, 2009

ISSUED BY:

Frank Kartmann, President

P.S.C MO NO. 9

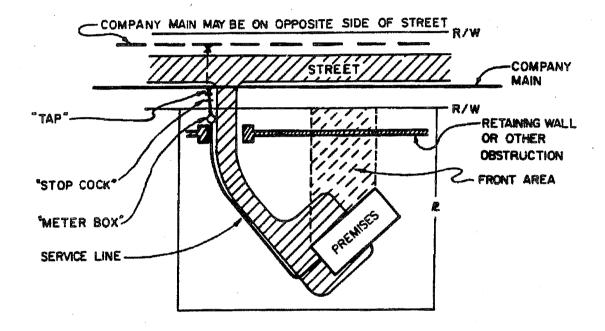
Original Appendix Sheet No. 11

Missouri-American Water Company Name of Issuing Corporation

For

Missouri Service Area Community, Town or City

ALTERNATE INSTALLATION REQUIREMENTS - DOMESTIC WATER SERVICE LINE -RESIDENTIAL SINGLE-FAMILY DWELLING



* Indicates new rate or text

+ Indicates change

DATE OF ISSUE: October 30, 2009

DATE OF EFFECTIVE: November 29, 2009

ISSUED BY:

Frank Kartmann, President

P.S.C MO NO. 9

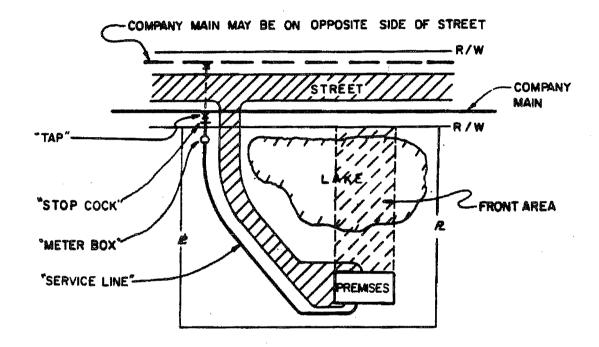
Original Appendix Sheet No. 12

Missouri-American Water Company Name of Issuing Corporation

For

Missouri Service Area Community, Town or City

ALTERNATE INSTALLATION REQUIREMENTS - DOMESTIC WATER SERVICE LINE -RESIDENTIAL SINGLE-FAMILY DWELLING



* Indicates new rate or text

+ Indicates change

DATE OF ISSUE: October 30, 2009

DATE OF EFFECTIVE: November 29, 2009

ISSUED BY:

P.S.C MO NO. 9

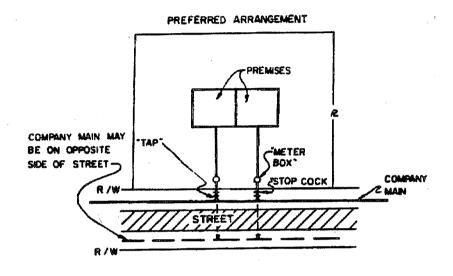
Original Appendix Sheet No. 13

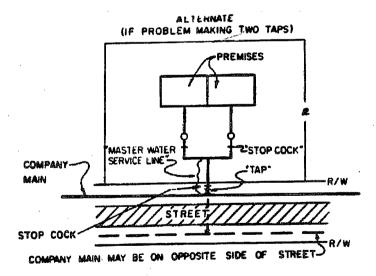
Missouri-American Water Company Name of Issuing Corporation

For

Missouri Service Area Community, Town or City

INSTALLATION REQUIREMENTS - DOMESTIC WATER SERVICE LINE **RESIDENTIAL - DUPLEX - HALVES OWNED OR RENTED**





* Indicates new rate or text

+ Indicates change

DATE OF ISSUE: October 30, 2009

DATE OF EFFECTIVE: November 29, 2009

ISSUED BY:

P.S.C MO NO. 9

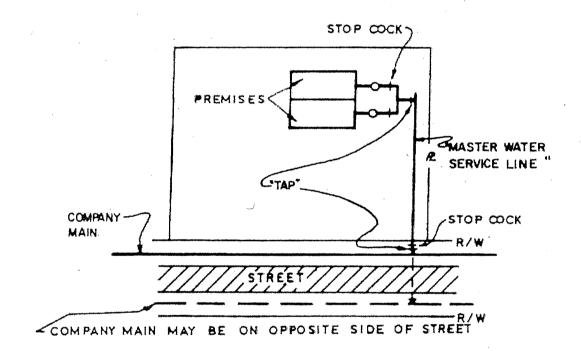
Original Appendix Sheet No. 14

Missouri-American Water Company Name of Issuing Corporation

For

Missouri Service Area Community, Town or City

INSTALLATION REQUIREMENTS - DOMESTIC WATER SERVICE LINE **RESIDENTIAL DUPLEX – HALVES OWNED OR RENTED**



* Indicates new rate or text

+ Indicates change

DATE OF ISSUE: October 30, 2009

DATE OF EFFECTIVE: November 29, 2009

ISSUED BY:

P.S.C MO NO. 9

Original Appendix Sheet No. 15

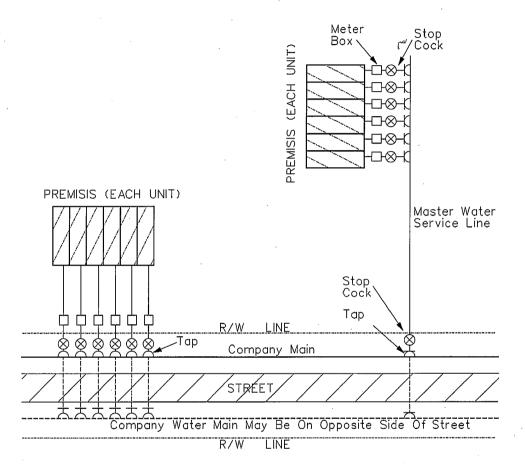
Missouri-American Water Company

Name of Issuing Corporation

For

Missouri Service Area
Community, Town or City

INSTALLATION REQUIREMENTS – DOMESTIC WATER SERVICE LINE – RESIDÉNTIAL MULTI-FAMILY; MULTI-LEVEL BUILDINGS; LIVING QUARTER SEPARATELY OWNED



NOTE: If responsibility for payment of water service rests with a single entity, such as a condominium association, then water service to each building could be through one meter.

* Indicates new rate or text

+ Indicates change

DATE OF ISSUE: October 30, 2009

DATE OF EFFECTIVE: November 29, 2009

ISSUED BY:

Frank Kartmann, President

P.S.C MO NO. 9

Original Appendix Sheet No. 16

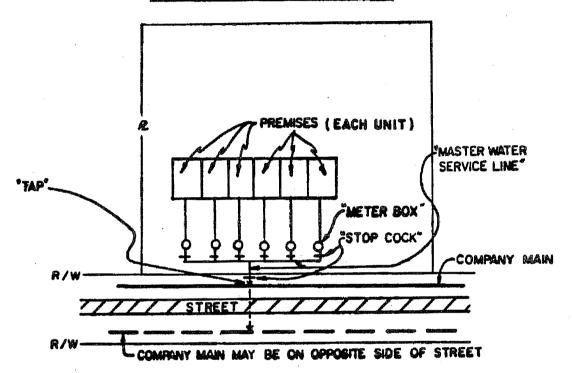
Missouri-American Water Company
Name of Issuing Corporation

For

Missouri Service Area
Community, Town or City

INSTALLATION REQUIREMENTS – DOMESTIC WATER SERVICE LINE – RESIDENTIAL MULTI-FAMILY; MULTI-LEVEL BUILDINGS – LIVING QUARTERS SEPARATELY OWNED

ALTERNATE ARRANGEMENT (IF PROBLEM MAKING MULTIPLE TAPS)



Note: If responsibility for payment of water service rests with a single entity, such as a condominium association, then water service to each building could be through one meter.

* Indicates new rate or text

+ Indicates change

DATE OF ISSUE: October 30, 2009

DATE OF EFFECTIVE: November 29, 2009

ISSUED BY:

Frank Kartmann, President

P.S.C MO NO. 9

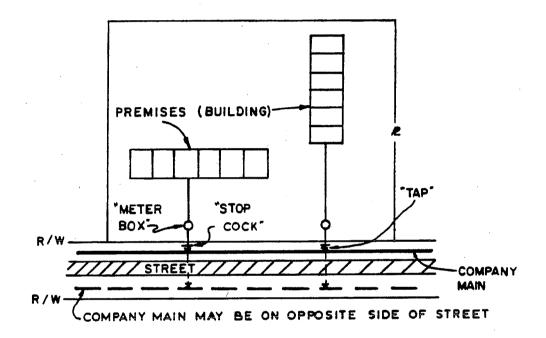
Original Appendix Sheet No. 17

Missouri-American Water Company Name of Issuing Corporation

For /

Missouri Service Area Community, Town or City

INSTALLATION REQUIREMENTS - DOMESTIC WATER SERVICE LINE - RESIDENTIAL MULTI-FAMILY; MULTI-LEVEL BUILDINGS - LIVING QUARTERS RENTED



* Indicates new rate or text

+ Indicates change

DATE OF ISSUE: October 30, 2009

DATE OF EFFECTIVE: November 29, 2009

ISSUED BY:

Frank Kartmann, President

P.S.C MO NO. 9

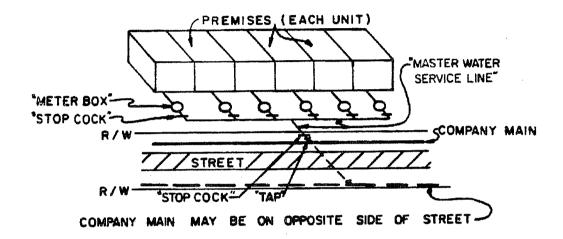
Original Appendix Sheet No. 18

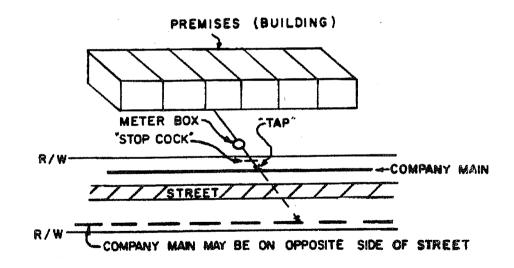
Missouri-American Water Company Name of Issuing Corporation

For

Missouri Service Area Community, Town or City

INSTALLATION REQUIREMENTS - DOMESTIC WATER SERVICE LINE COMMERCIAL - SINGLE STORY





* Indicates new rate or text

+ Indicates change

DATE OF ISSUE: October 30, 2009

DATE OF EFFECTIVE: November 29, 2009

ISSUED BY:

Frank Kartmann, President

P.S.C MO NO. 9

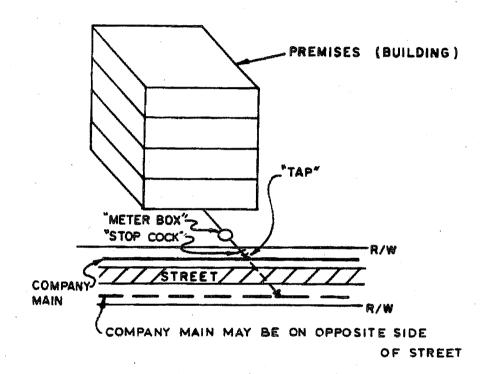
Original Appendix Sheet No. 19

Missouri-American Water Company Name of Issuing Corporation

For

Missouri Service Area Community, Town or City

INSTALLATION REQUIREMENTS - DOMESTIC WATER SERVICE COMMERCIAL - MULTI-STORY BUILDING



* Indicates new rate or text

+ Indicates change

DATE OF ISSUE: October 30, 2009

DATE OF EFFECTIVE: November 29, 2009

ISSUED BY:

P.S.C MO NO. 9

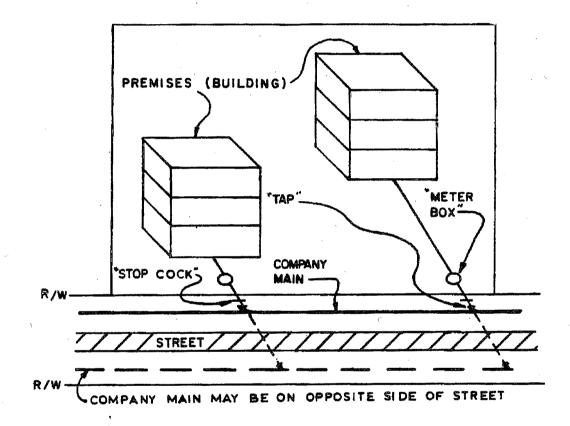
Original Appendix Sheet No. 20

Missouri-American Water Company Name of Issuing Corporation

For

Missouri Service Area Community, Town or City

INSTALLATION REQUIREMENTS - DOMESTIC WATER SERVICE COMMERCIAL - MULTI-STORY BUILDING



* Indicates new rate or text

+ Indicates change

DATE OF ISSUE: October 30, 2009

DATE OF EFFECTIVE: November 29, 2009

ISSUED BY:

P.S.C MO NO. 9

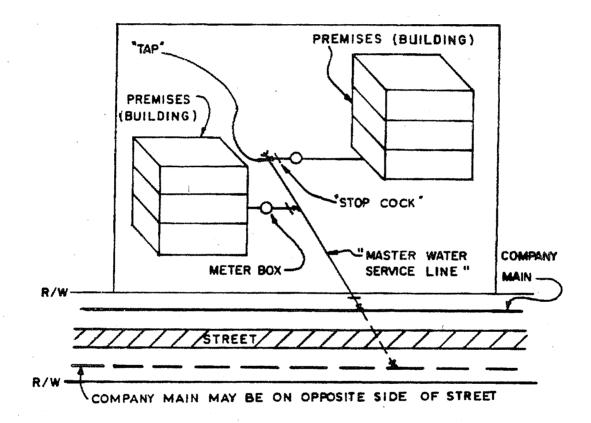
Original Appendix Sheet No. 21

Missouri-American Water Company Name of Issuing Corporation

For

Missouri Service Area Community, Town or City

INSTALLATION REQUIREMENTS - DOMESTIC WATER SERVICE LINE **COMMERCIAL - MULTI-STORY BUILDING**



* Indicates new rate or text

+ Indicates change

DATE OF ISSUE: October 30, 2009

DATE OF EFFECTIVE: November 29, 2009

ISSUED BY:

P.S.C MO NO. 9

Original Appendix Sheet No. 22

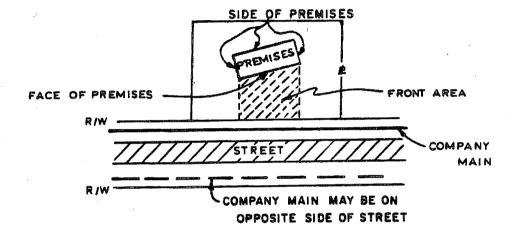
Missouri-American Water Company Name of Issuing Corporation

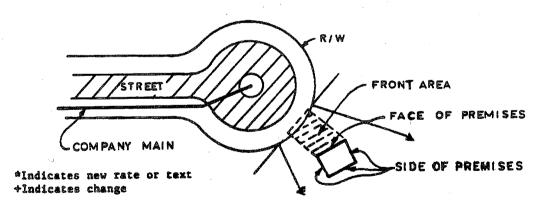
For

Missouri Service Area Community, Town or City

FACE OF A PREMISES

The "Face of a Premises" is the side of the premises nearest parallel to an existing Company main, or an extension thereof. In the case of a cul-de-sac (except as shown on Sheet 23), the "Face of a Premises" is the side of the premises nearest parallel to the straight line connecting the two front property corners of the property (nearest the street) upon which the premises is located.





* Indicates new rate or text

+ Indicates change

DATE OF ISSUE: October 30, 2009

DATE OF EFFECTIVE: November 29, 2009

ISSUED BY:

Frank Kartmann, President

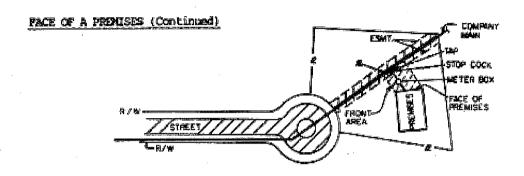
P.S.C MO NO. 9

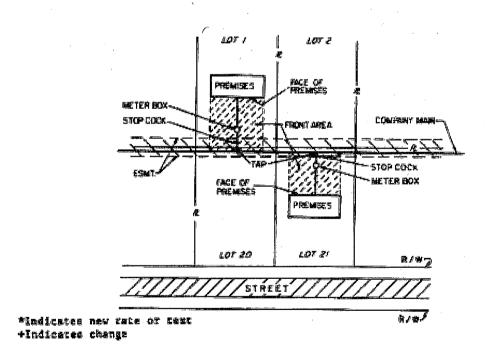
Original Appendix Sheet No. 23

Missouri-American Water Company Name of Issuing Corporation

For

Missouri Service Area Community, Town or City





* Indicates new rate or text

+ Indicates change

DATE OF ISSUE: October 30, 2009

DATE OF EFFECTIVE: November 29, 2009

ISSUED BY:

Frank Kartmann, President

P.S.C MO NO. 9

Original Appendix Sheet No. 24

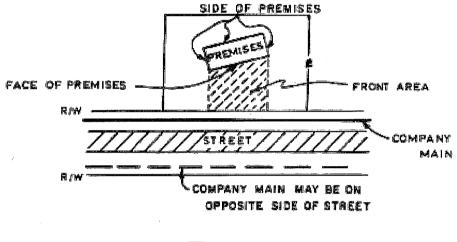
Missouri-American Water Company
Name of Issuing Corporation

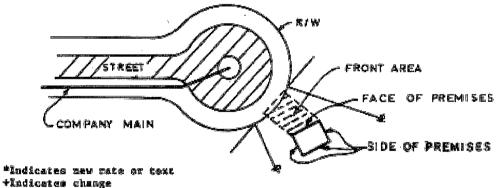
For

Missouri Service Area
Community, Town or City

SIDE OF A PROMISES

The "Side of a Premises" is any side of a premises other than the "Face" of the same premises. (See sketch below.)





* Indicates new rate or text

+ Indicates change

DATE OF ISSUE: October 30, 2009

DATE OF EFFECTIVE: November 29, 2009

ISSUED BY:

Frank Kartmann, President