# BEFORE THE PUBLIC SERVICE COMMISSION OF THE STATE OF MISSOURI

In the Matter of the Application of Evergy	)	
Metro, Inc. d/b/a Evergy Missouri Metro	)	File No. ET-2021-0151
for Approval of a Transportation	)	
Electrification Portfolio.	)	
In the Matter of the Application of Evergy	)	
Missouri West, Inc. d/b/a Evergy Missouri	)	File No. ET-2021
West for Approval of a Transportation	)	
Electrification Portfolio.	)	

## APPLICATION OF EVERGY MISSOURI METRO AND EVERGY MISSOURI WEST FOR AN ORDER RELATED TO THE APPROVAL OF A TRANSPORTATION ELECTRIFICATION PORTFOLIO

COMES NOW, Evergy Metro, Inc. d/b/a Evergy Missouri Metro ("Evergy Missouri Metro" or "EMM") and Evergy Missouri West, Inc. d/b/a Evergy Missouri West ("Evergy Missouri West" or "EMW") (collectively, "Evergy" or "Company"), pursuant to Section 393.1610 RSMo. 1, 20 CSR 4240-2.060, and 20 CSR 4240-14.010(2), submits this *Application, Request for Variances, and Request for Accounting Authority* ("*Application*") which would allow the Company to implement tariffs that enable a transportation electrification pilot program and the installation of additional electric vehicle charging stations, and the deferral of costs associated with the program.

In support of the Application, Evergy states as follows:

#### I. General Information

1. Evergy Missouri Metro is a Missouri corporation with its principal office and place of business at 1200 Main Street, Kansas City, Missouri 64105. It is engaged in the generation, transmission, distribution and sale of electricity in western Missouri and eastern Kansas, operating primarily in the Kansas City metropolitan area. Evergy Missouri Metro is an "electrical corporation"

1

<sup>&</sup>lt;sup>1</sup> All citations are to the Revised Statutes of Missouri (2016), as amended.

and a "public utility" subject to the jurisdiction, supervision, and control of the Commission under Chapters 386 and 393.

- 2. Evergy Missouri Metro's certificate of good standing was filed in Case No. EN-2020-0063 and is incorporated by reference pursuant to 20 CSR 4240-2.060(1)(G).
- 3. Evergy Missouri West is a Delaware corporation with its principal office and place of business at 1200 Main Street, Kansas City, Missouri 64105. It is engaged in the generation, transmission, distribution and sale of electricity in western Missouri, including the suburban Kansas City metropolitan area, St. Joseph, and surrounding counties. Evergy Missouri West is an "electrical corporation" and a "public utility" subject to the jurisdiction, supervision and control of the Commission under Chapters 386 and 393.
- 4. A certificate of authority for a foreign corporation to do business Missouri was filed with the Commission in Case No. EN-2020-0064 and is incorporated by reference pursuant to 20 CSR 4240-2.060(1)(G).
- 5. Evergy Missouri Metro and Evergy Missouri West are wholly-owned subsidiaries of Evergy, Inc. They have no annual reports or regulatory assessment fees that are overdue.
- 6. Evergy Missouri Metro has no pending actions or final unsatisfied judgments or decisions against it from any state or federal agency or court which involved customer services or rates, which action, judgment or decision has occurred within three years of the date of this Application, except for: *Grand Property Management KC and Rachel Staude v. Evergy Missouri Metro*, No. EC-2021-0084.
- 7. Evergy Missouri West has no pending actions or final unsatisfied judgments or decisions against it from any state or federal agency or court which involved customer services or rates, which action, judgment or decision has occurred within three years of the date of this

Application, except for: *Patricia Sue Stinnett v. Kansas City Power & Light Co.*, No. EC-2020-0088; and *Barbara Edwards v. Evergy Missouri West*, No. EC-2020-0252.

8. In addition to serving counsel named below, all correspondence, pleadings, notices, orders and other communications regarding this proceeding should also be sent to:

Darrin R. Ives
Vice President, Regulatory Affairs
Evergy, Inc.
1200 Main Street
Kansas City MO 64105
(tel.) (816) 556-2522
Darrin.Ives@evergy.com

Anthony R. Westenkirchner
Senior Paralegal, Legal Department
Evergy, Inc.
1200 Main Street
Kansas City, MO 64105
(tel.) (816) 556-2668
Anthony.Westenkirchner@evergy.com

9. By this Application, Evergy Missouri Metro and Evergy Missouri West seek an order from the Commission allowing the Company to implement tariffs that authorize and enable an Transportation Electrification ("TE") pilot program, as described in Paragraph 12 below and the Evergy Transportation Electrification Filing ("Report")(Schedule 1), the deferral of costs associated with the pilot program, related variances from the Commission's promotional practices rules, and request that the Commission finds that the limited and targeted Clean Charge Network ("CCN") expansion plans in this filing are prudent from a decisional perspective. By this Application, Evergy Missouri Metro and Evergy Missouri West seek an order from the Commission allowing the Company to implement tariffs that authorize and enable an Transportation Electrification ("TE") pilot program, as described in Paragraph 12 below and the Evergy Transportation Electrification Filing ("Report")(Schedule 1), the deferral of costs associated with the pilot program, related variances from the Commission's promotional practices rules, and request that the Commission

increase the current caps on the number of Clean Charge Network ("CCN") EV charging stations that are authorized in the service territories of EMM and EMW as described in Section 4.8 of the Report, and find that the limited and targeted CCN expansion plans in this filing are prudent from a decisional perspective.

#### II. Request For Approval of Evergy's Transportation Electrification Portfolio

- 10. Concurrently with the filing of this Application, Evergy Missouri Metro and Evergy Missouri West, respectively, are filing tariff sheets reflecting the terms of Evergy's TE pilot programs. Evergy is also filing Direct Testimony of Charles Caisley which provides an overview of the filing and introduces the Evergy Transportation Electrification Filing ("Report") which supports the Application and explains the project in detail. Appendix G includes the witness details and the areas addressed by them in the Report.
- 11. The TE portfolio presents a wide range of benefits, including lower costs, greater grid flexibility, reduced emissions, and a variety of local economic benefits. Evergy believes that its proposed TE portfolio is aligned with the Missouri Public Service Commission's perspective on TE in that it directly addresses several of the key benefits cited by the Commission in the Report and Order related to Ameren Missouri's Charge Ahead filing in October 2019, noting that:
  - 26. Financial benefits from an EV charging network accrue to both the utility and the ratepayers. Utilities and ratepayers benefit economically from the improved utilization of fixed assets when charging is done in off-peak times. EVs are considered to be a flexible load that can charge during periods when demand is low.
  - 27. The financial benefits to the utility and to the ratepayer from an EV charging network are not merely from the additional electricity sales at the charging stations, but are also obtained through additional electric sales from charging at home and creating more efficient utilization of the electric grid. All ratepayers ultimately will receive those benefits from the spreading of fixed costs over a greater amount of usage creating rates that are lower than if there was less usage.<sup>2</sup>

4

<sup>&</sup>lt;sup>2</sup> Report And Order, pp. 16-17, Re Application of Union Electric Company d/b/a Ameren Missouri For Approval of

- 12. The Transportation Electrification Portfolio—TE Pilot Program will provide incentives to a broad range of market segments. This portfolio will include a pilot program of rebates for homeowners, renters, developers and builders to promote electrification of vehicles by upgrading and installing 240-volt service in residences. It will also include a pilot program of rebates for the development of third-party commercial charging infrastructure. The portfolio will also include new off-peak rates for time-of-use electric vehicle transit service rates and business electric vehicle charging service rates. As part of this filing Evergy requests approval of budgets for the rebate programs and associated administrative and customer education budgets to implement this pilot program. The Company also seeks to increase the maximum number of CCN EV charging stations authorized in the respective service territories of EMM and EMW. See Section 1.3 of the Report for a more complete description of the TE programs.
- 13. Section 393.1610 RSMo. authorizes the Commission to approve pilot programs "... to advance the electrical corporation's operational knowledge of deploying such technologies, including to gain operating efficiencies that result in customer savings and benefits as the technology is scaled across the grid or network."
- 14. The approval of the TE pilot program will allow the Company to obtain data to develop rates for these services on a more permanent basis. Without approval and implementation of the pilot program, the Company will not be in a position to develop permanent rates in a future rate case. Approval of the TE pilot program will also help the Company respond to existing customer requests.

Efficient Electrification Program, File No. ET-2018-0132, Report and Order," (Issue Date: February 6, 2019).

#### III. Requested Waivers

- 15. Evergy specifically requests waivers of 20 CSR 4240-14.020(1)(B)(D), and (E) which provide:
  - No public utility shall offer or grant any of the following promotional practices for the purposes of inducing any person to select and use the service or use additional service of the utility:
  - (B) The furnishing of consideration to any architect, builder, engineer, subdivider, developer or other person for work done or to be done on property not owned or otherwise possessed by the utility or its affiliate, except for studies to determine comparative capital costs and expenses to show the desirability or feasibility of selecting one (1) form of energy over anther...
  - (D) The furnishing of consideration to any dealer, architect, building, engineer, subdivider, developer or other person for the sale, installation or use of appliances or equipment...
  - (E) The provision of free, or less than cost value, wiring, piping, appliances or equipment to any other person...
- 16. 20 CSR 4240-14.010(2) allows for variance from the promotional practices rules for good cause shown. Good cause exists to grant Evergy these variance requests because the above-referenced Report demonstrates that the TE program will (a) provide benefits to both Evergy and its customers, both from the standpoint of lower overall rates, more efficient utilization of the electric grid, and reduced emissions in the areas where those customers work and live; and (b) not negatively affecting either the Company's customers who are not participants in the program or regulated alternative fuel suppliers competing in the Company's service territory.
- 17. There are no public utilities providing the same or competing electric utility service in any portion of the service area of Evergy, and therefore it is unnecessary to serve a copy of this application upon any similar or competing utility under 20 CSR 4240-14.010(2).

#### IV. Request for Authority to Defer Costs

18. Riders that adjust rates between rate cases are not available in Missouri absent statutory authority. As an alternative, the Company requests authority to defer the costs associated with the Transportation Electrification pilot programs. Consequently, the Company requests the Commission authorize it to use a deferral accounting mechanism to track pilot program costs (incentive rebates and other program costs such as customer education and program administration) to a regulatory asset for recovery of prudently incurred costs for inclusion in rates in future rate cases through expense amortization over a period of 5 years. More information regarding this proposal can be found in the Section 4.7.2 of the Report.

#### V. Request for Decisional Prudence Determination for Planned CCN Expansion

19. Evergy requests that the Commission find that the limited and targeted CCN expansion plans Evergy has announced in this filing are prudent from a decisional perspective although the Company is not seeking any regulatory asset tracking mechanism treatment for the expansion of additional CCN deployments as part of this filing. Evergy will request recovery of prudently incurred O&M expenses as well as rate base treatment of prudently incurred capital spend associated with the CCN deployments as part of a future general rate case consistent with other capital investments made by the Company. The Company acknowledges that its execution of the CCN expansion plans will be subject to prudence review.

WHEREFORE, Evergy respectfully requests that the Commission approve its proposed tariffs related to the Transportation Electrification pilot program, modify the cap on the number of EV charging stations that are authorized in the service territories of EMM and EMW as described in Section 4.8 of the Report and make a determination that the Commission finds that the limited and targeted CCN expansion plans in this filing are prudent from a decisional perspective, grant the requested variances of the relevant portions of the Promotional Practices Rules cited above so that

the tariffs implementing its Transportation Electrification Pilot Program can be approved, and grant it accounting authority to defer the program costs associated with the program to a regulatory asset for recovery of prudently incurred costs and inclusion in rates in future electric general rate proceedings through expense amortization over a period of 5 years.

## Respectfully submitted,

# [s] Robert J. Hack

Robert J. Hack, MBN 36496 Roger W. Steiner, MBN 39586 Evergy, Inc. 1200 Main Street Kansas City, MO 64105 Phone: (816) 556-2791 rob.hack@evergy.com roger.steiner@energy.com

James M. Fischer, MBN 27543 Fischer & Dority, P.C. 101 Madison Street, Suite 400 Jefferson City, MO 65101 Phone: (573) 636-6758 ext. 1

Fax: (573) 636-0383 jfischerpc@aol.com

Attorneys for Evergy Missouri Metro and Evergy Missouri West

#### **CERTIFICATE OF SERVICE**

I do hereby certify that a true and correct copy of the foregoing document has been hand-delivered, emailed or mailed, postage prepaid, to the Staff of the Commission and to the Office of the Public Counsel this 24<sup>th</sup> day of February 2020.

|s| Robert J. Hack

Attorney for Evergy Missouri Metro and Evergy Missouri West

#### **VERIFICATION**

COUNTY OF JACKSON	)		
	)	SS	
STATE OF MISSOURI	)		

I, Darrin R. Ives, state that I am Vice President of Regulatory Affairs for Evergy, Inc., that I have reviewed the foregoing pleading, that I am familiar with its contents, that the statements contained therein are true and correct to the best of my knowledge and belief.

Under penalty of perjury, I declare that the foregoing is true and correct to the best of my knowledge and belief.<sup>3</sup>

Evergy, Inc.

Darrin R. Ives, Declarant

<sup>&</sup>lt;sup>3</sup> See <u>Letter from the Commission</u>, dated March 24, 2020: "[A]ny person may file an affidavit in any matter before the Commission without being notarized so long as the affidavit contains the following declaration: [']Under penalty of perjury, I declare that the foregoing is true and correct to the best of my knowledge and belief.[']

Signature of Declarant[.] This guidance applies both to pleadings filed in cases before the Commission and to required annual reports and statements of income."

Exhibit: Transportation Electrification

Issues: Portfolio

Witness: Charles A. Caisley
Type of Exhibit: Direct Testimony

Sponsoring Party: Evergy Missouri Metro and

Evergy Missouri West

Case No. ET-2021-0151 / ET-2021-

Date Testimony Prepared: February 24, 2021

#### MISSOURI PUBLIC SERVICE COMMISSION

CASE NOS.: ET-2021-0151 / ET-2021-\_\_\_\_

## **DIRECT TESTIMONY**

**OF** 

## **CHARLES A. CAISLEY**

#### ON BEHALF OF

EVERGY METRO, INC. D/B/A EVERGY MISSOURI METRO AND EVERGY MISSOURI WEST, INC. D/B/A EVERGY MISSOURI WEST

Kansas City, Missouri February 2021

# DIRECT TESTIMONY

## **OF**

# **CHARLES A. CAISLEY**

## Case No. ET-2021-0151

1	Q:	Please state your name and business address.
2	A:	My name is Charles A. Caisley. My business address is 1200 Main, Kansas City, Missouri
3		64105.
4	Q:	By whom and in what capacity are you employed?
5	A:	I am employed by Evergy Metro, Inc. I serve as Senior Vice President Marketing and
6		Public Affairs, as well as Chief Customer Officer for Evergy, Inc., Evergy Metro, Inc. d/b/a
7		Evergy Missouri Metro ("Evergy Missouri Metro") and Evergy Kansas Metro ("Evergy
8		Kansas Metro"); Evergy Missouri West, Inc. d/b/a Evergy Missouri West ("Evergy
9		Missouri West"); and Evergy Kansas Central, Inc. d/b/a/ Evergy Kansas Central ("Evergy
10		Kansas Central").
11	Q:	On whose behalf are you testifying?
12	A <b>:</b>	I am testifying on behalf of Evergy Missouri Metro and Evergy Missouri West
13		(collectively, "Evergy" or "Company").
14	Q:	What are your responsibilities?
15		I am the executive responsible for leading the Customer and Community Solutions
16		Division at Evergy. That division is focused on everything that directly interacts with and
17		serves customers and communities within Evergy's service territories. Within that
18		division, I am responsible for small-scale distributed and renewable generation projects,
19		energy products and services platforms, energy efficiency and demand response portfolio,

community and customer strategy and communications, marketing, economic development, governmental affairs and public relations functions. Many of these areas are responsible for direct interaction with Evergy customers and stakeholders. These areas of direct customer interaction include: online/electronic transactions and portals, social media, community affairs, business customers, customer complaints, city franchises and regulated and non-regulated products and services. In addition, the Company's customer service operations, including our call centers as well as our billing and metering operations are also part of the Customer and Community Solutions Division. I am also responsible for leading a cross-functional team of individuals with responsibility for our overall customer experience and strategy. This includes customer research and segmentation as well as customer data analytics.

## 12 Q: Please describe your education, experience and employment history.

A:

I graduated from the University of Illinois in Urbana-Champaign with a bachelor's degree in political science. I earned a Juris Doctorate degree from St. Louis University School of Law and a Master of Business Administration from Washington University in St. Louis. I joined KCP&L (now Evergy Metro) in 2007 as Director of Government Affairs. Prior to joining Evergy, I was employed by the Missouri Energy Development Association ("MEDA"), the Missouri Industry Association for Missouri investor-owned utilities, as President. Prior to that I was employed as the Chief of Staff to the Speaker of the Missouri House. In both positions, I dealt extensively with Missouri utility law and energy policy.

- 1 Q: Have you previously testified in a proceeding at the Missouri Public Service
- 2 Commission ("Commission" or "PSC") or before any other utility regulatory agency?
- 3 A: Yes, I have testified before both the PSC and State Corporation Commission for the State
- 4 of Kansas ("KCC").

16

17

18

19

20

21

22

23

- 5 Q: What is the purpose of your testimony?
- 6 A: The purpose of my testimony is to sponsor the Evergy Transportation Electrification
- Portfolio Filing Report ("Report") that is being filed concurrently with this testimony and
- 8 application and introduce Company Witnesses.

through electrification transportation.

- 9 Q: Why is the Company proposing these programs now?
- 10 A: Consistent with our Sustainability Transformation Plan, Evergy wants to grow our business
  11 but do so in a beneficial way with our communities and customers. The last non-electrified
  12 segment of the world economy is transportation. We should be encouraging customers to
  13 utilize enabling technology to charge electric vehicles ("EVs") overnight or in off peak
  14 hours when the grid has plenty of generation and there are no transmission or distribution
  15 capacity constraints. It makes sense to lean in and grow our business in a beneficial way

It is an important time for utilities to be proactively and strategically planning for this impact given the avalanche of preemptive carbon announcements by auto manufacturers. Ford recently announced that it will invest \$29 billion in autonomous vehicles and EVs through 2025, a dramatic ramp-up of its spending in those areas. In addition, the Alliance for Automotive Innovation, a group representing auto makers producing 99% of the cars and trucks sold in the United States, announced in February 2021 that its members will invest \$250 billion in vehicle electrification by 2023. These

announcements will have an enormous impact on the electric industry. Utilities cannot take a wait and see approach. We need to be planning for this change and working with our customers now.

Q: How does your portfolio support future needs of customers that choose electric vehicles?

1

2

3

4

5

6

7

8

9

10

11

12

13

14

15

16

17

18

19

20

21

22

A:

In 2015, Evergy developed a vision to launch a utility-owned, public network of more than 900 charging stations to help address range anxiety and charging access concerns. Our Clean Charge Network ("CCN") now supports nearly 8,000 EV drivers – and that number will only increase. Evergy has seen significant growth in EV adoption in the Kansas City area where the CCN predominantly exists relative to our Kansas Central jurisdiction to which we will be expanding the CCN. Our experience has taught us that establishing a robust charging network is key to increasing EV adoption. This Transportation Electrification ("TE") Portfolio filing builds on the success of our CCN by seeking increased EV infrastructure investment for underserved areas, and also seeks Commission approval to establish programs and rates so that customers choosing EVs can manage their charging so that it does not negatively impact the grid. Rather, our proposed programs and rates in this filing will incent customers to charge their EV at the right time that is beneficial to the grid. Our proposal includes rebates to offset the cost of managed charging in residential homes, which the customer can choose to pair with our time of use rates. Our proposal also includes rebates for third parties to establish additional EV infrastructure, as well as business and transit time of use rates, to incent charging in off peak periods when these rates are lower, for customers who are wanting to establish workplace charging and

transition their fleet to EVs. Our proposed portfolio is well rounded, balanced, and seeks
 to address the needs of our customers during this pivotal time.

## 3 Q: How will your portfolio lower long-term energy costs for customers?

A:

As supported by Company (ICF) witness Ambika Coletti in the Section 3.4 of the Report, in addition to the direct cost savings EV drivers realize by using lower-cost electricity to fuel their vehicles, our cost effectiveness analysis demonstrates that *all* Evergy customers benefit from increased EV adoption, whether they are an EV driver or not.. The electricity sales resulting from EV adoption can put downward pressure on rates. As electricity consumption by EVs spreads the fixed costs of the utility across a wider base of sales, non-participating customers benefit because their share of the utility's fixed costs decreases. As I noted prior, EVs can be charged during off-peak periods when the grid is underutilized. This increases system efficiency, increases utilization of off-peak capacity, and helps to mitigate the impact of EV-related demand. A pragmatic way to think about this concept is that the incremental revenue provided by EVs helps to fund the utility's ongoing efforts to create a modern, capable grid that is ready for an increasingly electrified future.

# 16 Q: Please briefly describe the outline of what is covered in the Report

- 17 A: The Report includes Company Witness direct testimony and is structured in the following
  18 manner:
  - Section 1 recaps Evergy's role and experience with TE, introduces the benefits of transportation electrification, and summarizes the request before the Commission.
  - Section 2 outlines growth trends for TE, both on the national level and within Evergy's service territory.

Section 3 describes various customer benefits from TE.

A:

- Section 4 lays out the specific components of the proposed TE portfolio
  - Appendices A-G provide more details on program descriptions, list the specific proposed tariff sheets, the cost effectiveness evaluation for the proposed programs, an overview of TE technology, Evergy's previous experience with TE, stakeholder letters of support for the proposed programs, and the list of Company Witnesses testifying to each section of the Report.

### Q: Please briefly describe the programs that are being proposed in Evergy's Report.

This report outlines Evergy's request for TE pilot programs and rates to support EV adoption, enable off-peak charging, educate customers and other key stakeholders, and inform Evergy's future efforts to maximize the benefits of TE for all customers. Evergy's proposed portfolio includes (1) rebates to incentivize the installation of a 240V outlet at residential locations to encourage the installation of Level 2 (L2) charging in residential homes, (2) rebates to developers to incentivize the installation of a 240V outlet at residential locations to encourage the installation of L2 charging in the construction of new homes, (3) rebates to incent installation of commercial EV charging infrastructure by a third party, (4) rates that encourage off-peak fleet and commercial EV charging, (5) customer education and program administration for the proposed programs and rates and (6) additional charging stations to build on the success of Evergy's CCN.

#### Q: Who are the Company Witnesses testifying on behalf of Evergy in this proceeding?

22 A: Company Witnesses offering direct testimony in this Report include the following individuals:

•	Charles Caisley, Chief Customer Officer and Senior Vice President of Marketing and Public Affairs				
	Darrin Ives, Vice President of Regulatory Affairs				
	Kimberly Winslow, Senior Director of Energy Solutions				
•	Ed Hedges, Consulting Engineer				
•	Brad Lutz, Director of Regulatory Affairs				
•	Nick Voris, Senior Manager of Products and Solutions				
•	Ambika Coletti, Beneficial Electrification Manager (ICF International, Inc.)				
Appendix G o	f the Report includes the witness details and the specific sections of the report				
that are address	ssed by each Company Witness.				
Please summ	arize Evergy's request before the Commission related to the application				
to approve E	vergy's Transportation Electrification Portfolio Filing.				
: The application	on seeks an Order from the Commission allowing the Company to implement				
tariffs that au	thorize and enable new Transportation Electrification pilot programs and				
rates, authorization to use a deferral accounting mechanism to track pilot program costs					
(incentive rebates and other program costs such as customer education and program					
administration) for recovery of prudently incurred costs in future rate cases through					
expense amortization over a period of 5 years, related variances from the Commission's					
promotional p	practices rules, and a modification to the cap on the number of EV charging				
stations that a	are authorized in the Company's service territory with a request that the				
Commission	finds that the limited and targeted CCN expansion plans in this filing are				
prudent from	a decisional perspective.				
Does this con	clude your testimony?				
	Appendix G of that are address:  Please summ  to approve E  The application tariffs that ausurates, authorize (incentive releadministration expense amore promotional postations that a Commission in prudent from				

24

A:

Yes.

#### **DECLARATION OF CHARLES A. CAISLEY**

State of Wilssouri	,				
State of Missouri	)				

County of Jackson

Charles A. Caisley, being duly sworn, deposes and says that the information accompanying the attached testimony was prepared by his or under his direction and supervision.

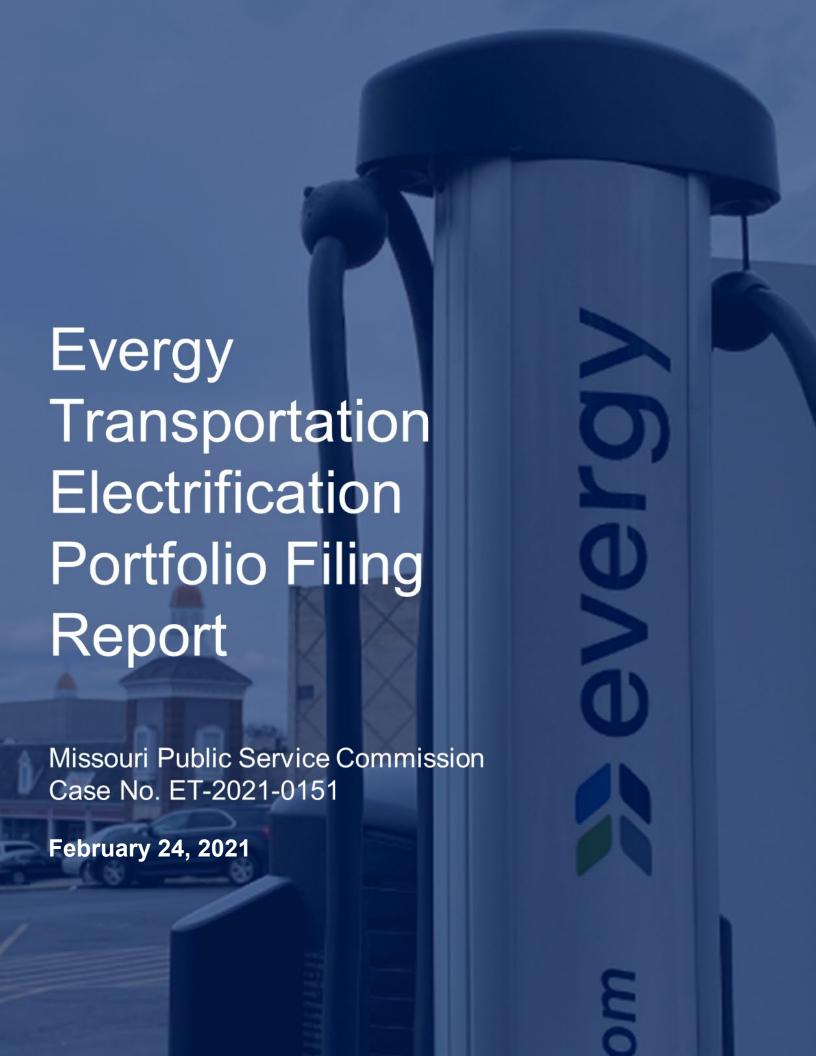
Under penalty of perjury, I declare that the foregoing is true and correct to the best of my knowledge and belief. <sup>1</sup>

Evergy, Inc.

CA Caisley, Declarant

<sup>&</sup>lt;sup>1</sup> See Letter from the Commission, dated March 24, 2020: "[A]ny person may file an affidavit in any matter before the Commission without being notarized so long as the affidavit contains the following declaration: [']Under penalty of perjury, I declare that the foregoing is true and correct to the best of my knowledge and belief.[']

Signature of Declarant[.] This guidance applies both to pleadings filed in cases before the Commission and to required annual reports and statements of income."



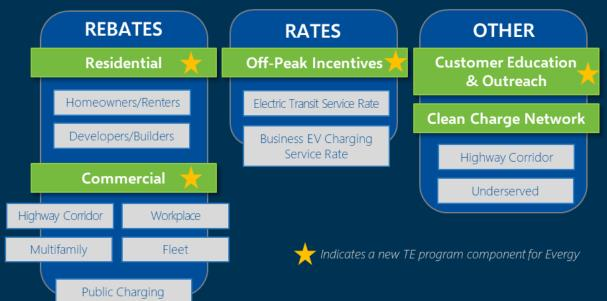
# **Accelerating Transportation Electrification in Missouri**

Evergy's proposed transportation electrification filing represents an investment aimed at supporting EV adoption for the benefit of all customers. Over five years, Evergy seeks to empower customers with electrification solutions that leverage carbon-free resources to improve the environment, lower long-term energy costs, and enhance grid operation, with a focus on access, affordability, and durability of solutions.





Evergy's proposed filing addresses a broad range of TE customer needs





## **Table of Contents**

Terminology	1
Abbreviations	1
Definitions	2
1. Introduction and Portfolio Summary	4
1.1 Evergy's Role and Experience with Transportation Electrification	4
1.2 The Benefits of Transportation Electrification	6
1.3 Evergy's Proposed Transportation Electrification Portfolio Summary	9
2. Transportation Electrification Growth Trends	11
2.1 National EV Adoption	11
2.2 Evergy Territory EV Adoption	13
3. Customer Benefits of Transportation Electrification	15
3.1 Economic Benefits	16
3.2 Sustainability Benefits	17
3.3 Equity Considerations	18
3.4 Cost Effectiveness of EV Adoption	19
4. Proposed Transportation Electrification Portfolio	22
4.1 Residential Customer EV Outlet Rebate	23
4.2 Residential Developer EV Outlet Rebate	24
4.3 Commercial EV Charger Rebate	24
4.4 Electric Transit Service Rate	27
4.5 Business EV Charging Service Rate	28
4.6 Customer Education and Program Administration	30
4.7 Regulatory Considerations	31
4.8 Clean Charge Network Expansion	34
Appendix A. Detailed Program Descriptions	
Appendix B. Program Tariff Sheets	
Appendix C. Cost Effectiveness Evaluation	
Appendix D. Technology Overview	
Appendix E. Evergy's Transportation Electrification Experience	
Appendix F. Stakeholder Letters of Support	
Appendix G. Witness Details	





## **Terminology**

#### **Abbreviations**

AC alternating current

**BEB** battery electric bus

**BEV** battery electric vehicles

**BEVCS** Business EV Charging Service (rate)

**CCN** Clean Charge Network

**DC** direct current

**DCFC** DC fast charging

**EPRI** Electric Power Research Institute

**ETS** Electric Transit Service (rate)

**EV** electric vehicle

**EVSE** electric vehicle supply equipment

**EVSP** electric vehicle service providers

ICE internal combustion engine

**KCATA** Kansas City Area Transportation Authority

**KCC** Kansas Corporation Commission

**kW** kilowatt

**kWh** kilowatt-hour

**LGS** Large General Service (rate schedule)

**LMI** low- and moderate-income

L1 AC Level 1 charging
L2 AC Level 2 charging

MPSC Missouri Public Service Commission

**PHEV** plug-in hybrid electric vehicle

**REC** renewable energy credit

**TMTA** Topeka Metro Transit Authority

TCO total cost of ownership

**TE** transportation electrification

**TOU** time-of-use (rate)

**V** volt





#### **Definitions**

**Battery density –** The functional energy density stored in a battery pack for use in a battery electric vehicle. As battery density increases, EVs can travel longer distances before recharging without requiring larger, heavier batteries to achieve the same distance range. BloombergNEF reports that battery density in EVs tripled between 2010 and 2020 and battery prices have declined as density increased.<sup>1</sup>

**Battery electric vehicle (BEV)** – A type of vehicle that is only powered through a battery pack. It must be charged by electric vehicle supply equipment.

**CCS Combo** – The trade name of the DCFC connector used by most U.S. and German automakers. The connector supports L2 and DCFC charging by incorporating the SAE Standard J1772 connector with two additional DC contacts for high-power DC charging.

**CHAdeMO** – The trade name of a DCFC connector originally developed and used by five major Japanese automakers.

**Charge port** – Commonly refers to the EV connector component of the EV charging equipment. EV charging stations may provide one or more EV connectors.

**Charging station** – Commonly used to refer to a permanently mounted EVSE device as well as a location with multiple chargers (e.g., gas station).

**Clean Charge Network (CCN)** – The Evergy owned and operated electric vehicle charging network that includes more than 900 public charging stations. There are currently 29 CCN stations in the Kansas Central jurisdiction, 267 in Kansas Metro, 393 in Missouri Metro, and 244 in the Missouri West jurisdiction.<sup>2</sup>

**Demand charges** – Charges within an electric rate structure, based on the customer's peak capacity usage, traditionally used to recover the nonfuel costs of generation and transmission. The charges often scale proportionately with the highest power capacity (kW) drawn by a user during any given 15-minute period over the course of a billing cycle and can depend on the time of day that the demand occurs (peak or off-peak). Demand charges are commonly charged to commercial and industrial customers to incentivize these customers to level out their load and avoid steep increases in usage that could overload the distribution system.<sup>3</sup>

**DC fast charging (DCFC)** – A level of electric vehicle charging that supplies power (50-350 kW) at DC voltage (0-500 or 1,000 V) through CCS Combo and/or CHAdeMO connectors. DCFC is commonly provided by an EV charging station with three phase 480V (AC) input. DCFC is typically used for high-speed public charging applications.

**Electric vehicles (EV)** – The collective term used for battery electric vehicles and plug-in hybrid electric vehicles.

<sup>&</sup>lt;sup>3</sup> National Association of Regulatory Utility Commissioners (NARUC), "Electric Vehicles (EVs): Key Trends, Issues, and Considerations for State Regulators," October 2019, p. 26. Available at: <a href="https://pubs.naruc.org/pub/32857459-0005-B8C5-95C6-1920829CABFE">https://pubs.naruc.org/pub/32857459-0005-B8C5-95C6-1920829CABFE</a>.



<sup>&</sup>lt;sup>1</sup> Bloomberg New Energy Finance (BloombergNEF), "Electric Vehicle Outlook 2020," 2020. Available at: https://about.newenergyfinance.com/electric-vehicle-outlook/.

<sup>&</sup>lt;sup>2</sup> Clean Charge Network (CCN) station totals as of February 2021.



**Electric vehicle service providers (EVSP)** – Companies that produce and operate EV charging networks.

**Electric vehicle supply equipment (EVSE)** – An industry term for equipment that communicates with and supplies electric power to the electric vehicle. EVSE is often referred to as the 'charger.' The EVSE may be a permanently mounted device or a plug-connected cord-set provided by the EV manufacturer.

**Level 1 AC charging (L1)** – A level of EV charging that supplies charging power (1.4-1.9 kW) at 120V AC through a SAE Standard J1772 connector. L1 charging is commonly accomplished with a manufacturer provided cord-set plugged into a standard wall outlet. L1 charging is often used in residential applications and occasionally workplace applications.

**Level 2 AC charging (L2)** – A level of EV charging that supplies charging power (3.8-19.2 kW) at 208V or 240V AC, typically through a SAE Standard J1772 connector. L2 charging is commonly accomplished with a permanently mounted EVSE, though some manufacturer-provided cord-sets are 240V compatible. L2 charging is often used for residential, workplace, and public charging applications.

**Low- and moderate-income (LMI) –** Households experiencing individual or combined household earnings at or below the eligibility threshold for the Low Income Home Energy Assistance Program (LIHEAP) in Missouri.

**Make-ready infrastructure –** Customer-side facilities between the utility meter and EVSE required to install new EV charging equipment.

**Plug-in hybrid electric vehicle (PHEV)** – A type of vehicle that is powered through an electric motor and internal combustion engine. The electric battery is recharged through external EV charging equipment, or EVSE.

**Time-of-use rate (TOU)** – Type of rate used by utility companies to bill customers based on when they use electricity. The cost of energy per kilowatt hour (kWh) varies based on the period when electricity is used.

**Total cost of ownership (TCO)** – The capital and operating costs of an asset over the asset's lifespan. EVs typically are more expensive than an ICE vehicle to purchase upfront, but offer lower fuel, service, and maintenance costs over the lifespan of the vehicle, which offers a potentially lower TCO than an ICE.

**Transportation electrification (TE)** – The use of electricity from external sources of electrical power, such as the electrical grid, for all or part of vehicles, vessels, trains, boats, or other equipment that are mobile sources of air pollution and greenhouse gases and the related programs and charging and propulsion infrastructure investments to enable and encourage this use of electricity.<sup>4</sup>

<sup>&</sup>lt;sup>4</sup> California Public Utilities Commission, "Public Utilities Code §237.5," January 1, 2016. Available at: <a href="https://leginfo.legislature.ca.gov/faces/codes">https://leginfo.legislature.ca.gov/faces/codes</a> displaySection.xhtml?lawCode=PUC&sectionNum=237.5.





## 1. Introduction and Portfolio Summary

Evergy (also referred to as the "Company") is on the cusp of a transformational period of change to create a stronger and more capable grid for the future and to deliver greater value and benefits for all customers and stakeholders. Through the Company's Sustainability Transformation Plan (STP), Evergy intends to make investments in critical utility infrastructure and unlock significant operational efficiencies that keep customer electricity rates competitive. Over the next five years, Evergy expects to upgrade transmission and distribution infrastructure to improve reliability and resiliency, lower operating costs, provide customers further access to renewable energy, and enhance the customer experience. These investments will further ensure that the grid is ready to power the expected growth of electric vehicles (EVs) in Missouri.

Transportation electrification (TE) refers to the transition from automotive vehicles primarily powered by internal combustion engines (ICE) to vehicles powered partially or fully by electricity. Like many utilities across the country, TE presents an opportunity for Evergy to serve its customers, better manage the grid, and maximize the benefits of electrification for all stakeholders. While early adopters have contributed significantly to the EV technology transition, mass market EV adoption requires intentional investment by utilities to ensure underserved communities are able to access EV benefits.

Evergy's cost effectiveness evaluation finds that EV adoption results in a net benefit for all Evergy customers, not just EV drivers. Specifically, the Company estimates a net present value (NPV) of approximately \$23 million in benefits to Missouri Metro customers and \$8.4 million in benefits to Missouri West over the next 10 years (2021-2031), assuming a medium EV adoption scenario and a low incremental vehicle cost.

This report outlines Evergy's request for TE pilot programs and rates to support EV adoption, enable off-peak charging, educate customers and other key stakeholders, and inform Evergy's future efforts to maximize the benefits of TE for all customers. Evergy's proposed portfolio includes (1) rebates to encourage the installation of Level 2 (L2) charging in existing homes, (2) rebates to developers to install L2 charging in the construction of new homes, (3) rebates to incent installation of commercial EV charging infrastructure by third parties, (4) rates that encourage off-peak fleet and commercial EV charging, (5) customer education and program administration for the proposed programs and rates and (6) additional charging stations to build on the success of Evergy's Clean Charge Network (CCN).

A summary of each proposed pilot program, rate, and requested regulatory treatment is included in Section 4 with additional details in Appendix A. Proposed tariffs for these pilot programs and rates are included in Appendix B. Cost effectiveness evaluations demonstrating benefits for all customers are described in Section 3.4 and Appendix C.

#### 1.1 Evergy's Role and Experience with Transportation Electrification

Evergy's proposed TE portfolio builds upon the success of the Company's current TE programs and customer offerings. Evergy has a history of accelerating EV adoption in its service territory. Evergy has accomplished this in many ways, which include partnering with regional transit agencies to support electrification, deploying time-of-use (TOU) rates that favor both customers and the grid, and developing robust and award-winning website and marketing materials for its CCN. Evergy's biggest success with respect to TE to date has been the CCN, which highlights Evergy's commitment to beneficial TE. With the launch of approximately 1,000 EV charging stations in 2015, Evergy made a name for itself as a leader in the EV charging

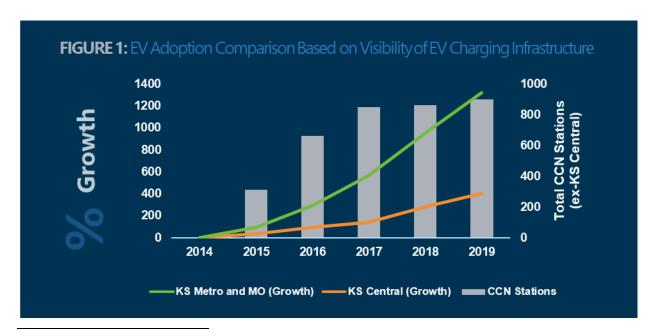




space.<sup>5,6</sup> The Company's proposed portfolio will build on the successes of the CCN by further supporting EV market growth and Evergy customer needs, which will continue to expand as EVs become viable for new vehicle categories such as medium- and heavy-duty vehicles.

Evergy's proposed pilot programs and rates are informed by the Company's involvement serving customers who have taken bold steps as early adopters of EVs. Evergy has learned from these early use cases and has applied these lessons and additional industry knowledge to the proposed portfolio design. For example, it is important that Evergy continue to educate customers on the benefits of managed charging. The proposed rebates and rates pave the way to customer-managed charging, which is an important step towards a future that includes utility-managed EV charging.

Evergy's extensive experience with the CCN corroborates industry studies that link local EV adoption to the presence of a robust public charging network. In the past six years, Evergy has installed more than 900 stations in its Missouri and Kansas Metro jurisdictions as part of its CCN build-out. The Kansas Central jurisdiction has very few charging stations, making it a helpful baseline for comparison of EV growth. As shown in Figure 1, Evergy's Kansas Metro and Missouri jurisdictions realized a threefold growth rate in passenger vehicle EV adoption compared to the Kansas Central jurisdiction.



<sup>&</sup>lt;sup>5</sup> CCN, "Kansas City Leads Country in EV Growth." Available at: <a href="https://cleanchargenetwork.com/kansas-city-leads-country-in-electric-vehicle-growth-with-kcpl-clean-charge-network/">https://cleanchargenetwork.com/kansas-city-leads-country-in-electric-vehicle-growth-with-kcpl-clean-charge-network/</a>.

<sup>&</sup>lt;sup>9</sup> Evergy Kansas Metro and Missouri jurisdictions realized a 1300% rate of growth since 2014 compared to Kansas Central 400% rate of growth.



<sup>&</sup>lt;sup>6</sup> Missouri Public Service Commission (MPSC), "File No. ET-2018-0132, Report and Order," p. 15, Issue Date: February 6, 2019. Available at:

https://www.efis.psc.mo.gov/mpsc/commoncomponents/view\_itemno\_details.asp?caseno=ET-2018-0132&attach\_id=2019011427.

<sup>&</sup>lt;sup>7</sup> National Renewable Energy Laboratory (NREL) analysis concluded that DCFC will be needed every 3 miles in urban areas and every 70 miles along highway corridors to sufficiently support EV adoption.

U.S. Department of Energy (DOE), "National Plug-In EV Infrastructure Analysis," September 2017. Available at: <a href="https://www.energy.gov/sites/prod/files/2017/09/f36/NationalPlugInElectricVehicleInfrastructureAnalysis\_Sept2017.pdf">https://www.energy.gov/sites/prod/files/2017/09/f36/NationalPlugInElectricVehicleInfrastructureAnalysis\_Sept2017.pdf</a>.

<sup>&</sup>lt;sup>8</sup> The CCN was developed and launched prior to the merger of Kansas City Power and Light (KCP&L) and Westar, and therefore the CCN is largely represented in legacy KCP&L jurisdictions (Missouri West, Missouri Metro and Kansas Metro). As of February 2021, these three jurisdictions have 904 stations within the CCN, whereas Kansas Central (legacy Westar) has fewer than 30 charging stations.



Evergy is uniquely positioned to support its customers, remove barriers to EV adoption, and directly invest in the deployment of TE solutions. The Electric Power Research Institute (EPRI) projects that, under a medium adoption scenario, the total number of EVs in Evergy's Missouri service territory will grow to 17,312 by 2025 and 53,263 by 2030. <sup>10</sup> Given these projections and Evergy's overall responsibility for grid management, it is critical for Evergy to be proactively engaged to support the next wave of EV customers, understand and plan for possible future grid-level challenges, and maximize benefits for all customers.

This proposed portfolio represents the next step in this long-term engagement with Evergy's customers and is designed to further many of these goals. For example, the proposed pilot rate tariffs are structured to address emerging load profiles for customers such as public transit fleets, commercial vehicles, and workplaces. In so doing, Evergy is better able to align costs with cost causation and encourage "grid friendly" charging practices.

#### 1.2 The Benefits of Transportation Electrification

TE presents a wide range of benefits, including lower costs, greater grid flexibility, reduced emissions, and a variety of local economic benefits. The Missouri Public Service Commission (MSPC or "the Commission") has previously acknowledged this and directly cited several of these key benefits in the February 2019 Order of Ameren Missouri's *Charge Ahead* filing, noting that:

Financial benefits from an EV charging network accrue to both the utility and the ratepayers. Utilities and ratepayers benefit economically from the improved utilization of fixed assets when charging is done in off-peak times. EVs are considered to be a flexible load that can charge during periods when demand is low. The financial benefits to the utility and to the ratepayer from an EV charging network are not merely from the additional electricity sales at the charging stations, but are also obtained through additional electric sales from charging at home and creating more efficient utilization of the electric grid. All ratepayers ultimately will receive those benefits from the spreading of fixed costs over a greater amount of usage creating rates that are lower than if there was less usage.<sup>11</sup>

Evergy's proposed TE filing is aligned with and directly addresses several of the benefits to customers cited by the Commission, including grid flexibility, increased grid utilization, and the utility and customer benefits of potential downward pressure on rates.

At the same time, recent announcements by major automakers like General Motors clearly signal a serious commitment toward electrified transportation. <sup>12</sup> Rather than being reactive, Evergy's proposed TE portfolio aligns with the Company's grid modernization plans and promotes grid-friendly integration of EVs through incentives and customer education.

<sup>&</sup>lt;sup>12</sup> New York Times, "General Motors Will Sell Only Zero-Emission Vehicles by 2035," January 28, 2021. Available at: https://www.nytimes.com/2021/01/28/business/gm-zero-emission-vehicles.html.



<sup>&</sup>lt;sup>10</sup> Electric Power Research Institute (EPRI) EV projections use the methodology outlined in "Plug-in EV Market Projections: Scenarios and Impacts," Report 3002011613 (December 2017). EPRI calibrates projections based on county-level EV registration data.

<sup>&</sup>lt;sup>11</sup> MPSC, "File No. ET-2018-0132, Report and Order," pp. 16-17, Issue Date: February 6, 2019. Available at: <a href="https://efis.psc.mo.gov/mpsc/commoncomponents/view\_itemno\_details.asp?caseno=ET-2018-0132&attach\_id=2019011427">https://efis.psc.mo.gov/mpsc/commoncomponents/view\_itemno\_details.asp?caseno=ET-2018-0132&attach\_id=2019011427</a>.



Looking ahead, this portfolio will provide valuable insights that inform Evergy's future TE initiatives, planning approaches, and other grid management activities.

## 1.2.1 Lower Total Energy Costs

The growing cost advantages of electrification produce both direct benefits for EV owners/operators and indirect benefits for other Evergy customers. Direct benefits include the annual fuel and maintenance cost savings of an EV within Evergy's territory. While there is currently an upfront cost premium of several thousand dollars to purchase a passenger EV compared to an ICE vehicle (depending on the vehicle and without applying purchase incentives), the costs to own and operate an EV are lower due to reduced maintenance needs and lower fuel costs. <sup>13</sup> For example, in Missouri, electricity is about half the cost of gasoline on a gallon equivalent basis. <sup>14</sup> The corresponding lifetime fuel cost savings of an EV compared to an ICE range from \$7,000 to \$12,800. <sup>15</sup>

Beyond the direct benefits realized by EV owners, TE has the potential to reduce long-term costs for all customers by spreading the utility's fixed costs across a wider base of sales. Cost effectiveness evaluations are included in this filing and estimate the net cost or benefit of passenger EV adoption from three perspectives: the Evergy customer, participant (i.e., EV driver), and societal. The results of these evaluations (detailed in Section 3.4) show **net benefits from all perspectives** including a customer benefit estimated at approximately \$600 per EV in the Missouri Metro jurisdiction and \$335 per EV in Missouri West.

#### 1.2.2 Increased Grid Flexibility

Managing and maintaining the grid to serve customers safely, reliably, and affordably is a core responsibility for Evergy. The regional generation mix is becoming increasingly reliant on intermittent generation from renewable sources such as wind and solar. <sup>16</sup> As fossil fuels continue to decrease in the regional generation mix, Evergy can more effectively utilize wind resources at night by shifting EV charging load off-peak to align with periods of low-cost wind generation.

Utilities should enable customers to manage their charging and incentivize the shift of charging to off-peak periods when the grid is underutilized, which increases system efficiency, increases utilization of off-peak capacity, and helps to mitigate the impact of EV-related demand. An EPRI and Evergy analysis on the impact of managed charging with residential TOU rates shows that the charging load consumed during the system peak hour is reduced to less than 40% of the load resulting from unmanaged charging. Tevergy, in its last rate case, introduced a TOU pilot rate as an option for residential customers. Incentives like the TOU rate can help EV drivers shift their home charging to off-peak times, which can enable better grid management.

<sup>&</sup>lt;sup>18</sup> See MPSC Case No. ER-2018-0145 and Case No. ER-2018-0146.



<sup>&</sup>lt;sup>13</sup> Argonne National Laboratory (ANL), "Alternative Fuel Life-Cycle Environmental and Economic Transportation (AFLEET) Tool 2019," accessed January 25, 2020. Available at: <a href="https://greet.es.anl.gov/afleet">https://greet.es.anl.gov/afleet</a>.

<sup>&</sup>lt;sup>14</sup> DOE, "eGallon," accessed December 29, 2020. Available at: <a href="https://www.energy.gov/maps/egallon">https://www.energy.gov/maps/egallon</a>.

<sup>&</sup>lt;sup>15</sup> ANL, "AFLEET Tool 2019," accessed January 25, 2020. Available at: https://greet.es.anl.gov/afleet.

<sup>&</sup>lt;sup>16</sup> Evergy, "Our Energy Mix." Available at: <a href="https://www.evergy.com/smart-energy/renewable-resources/our-energy-mix">https://www.evergy.com/smart-energy/renewable-resources/our-energy-mix</a>.

<sup>&</sup>lt;sup>17</sup> EPRI, "KCP&L CCN: Phase 2 Analysis and Valuation of PEV Adoption." 2018. 3002012248, p. VIII.



#### 1.2.3 Reduced Emissions

ICE vehicles emit varying amounts of particulate matter (PM) and ozone-forming nitrogen oxides (NOx), which are known to cause or exacerbate respiratory and cardiovascular diseases. Since plug-in hybrid electric vehicles (PHEVs) have fewer tailpipe emissions than ICEs and battery electric vehicles (BEVs) have zero tailpipe emissions. EV adoption can reduce the negative health effects and environmental degradation caused by emissions from the transportation sector. Notably, these effects can be amplified in low-income and disadvantaged communities, which are often situated along major traffic corridors and thus exposed to greater amounts of transportation related pollution. 19

In addition to the above benefits, the lifecycle carbon emissions of EVs are less than those from comparable ICE vehicles.<sup>20</sup> FuelEconomy.gov estimates that a 2020 Chevy Bolt operating in Missouri produces about 60% less carbon dioxide than the average new gasoline vehicle.<sup>21</sup> With Evergy's commitment to reduced carbon emissions and expanded generation from renewable sources such as wind and solar, charging on Evergy's grid has the potential to be even less carbon intensive.<sup>22</sup>

#### 1.2.4 Economic Benefits

The deployment of EVs across Evergy's territory is a powerful tool for spurring direct economic benefits for the region. The following are several examples of these benefits:

- Nearly all cash benefits of investing in EV charging infrastructure stay within the state, while most investment related to ICE vehicle usage leaves the state.<sup>23</sup>
- Direct fuel savings to EV owners are realized locally, as are the economic benefits of generating and delivering electricity via the local distribution grid for EVs.
- Local infrastructure deployment of EV charging stations will generate employment opportunities for local installers, contractors, and electricians.
- As the second largest auto manufacturing hub in the country, growing demand for EVs will drive benefits to the greater Kansas City region.<sup>24</sup> For example, Ford recently announced it is investing \$100 million in its Kansas City Assembly Plant and adding 150 full-time jobs to manufacture the electric E-Transit van.<sup>25</sup>
- The ability to accommodate interstate EV travel will increase economic activity in Missouri. Retail, food service, and other local businesses may attract new business from

<sup>&</sup>lt;sup>25</sup> The Ford Motor Company, "For Taps Kansas City to Assemble All-Electric Ford E-Transit; Build Out \$3.2B North American EV Manufacturing Footprint," November 10, 2020. Available at: https://media.ford.com/content/fordmedia/fna/us/en/news/2020/11/09/ford-kansas-city-all-electric-ford-e-transit.html.



<sup>&</sup>lt;sup>19</sup> Center for Climate and Energy Solutions (C2ES), "Electrified Transportation for All: How Electrification Can Benefit Low-Income Communities," November 2017. Available at:

https://www.c2es.org/site/assets/uploads/2017/11/electrified-transportation-for-all-11-17-1.pdf.

<sup>&</sup>lt;sup>20</sup> ANL, "Cradle-to-Grave Lifecycle Analysis of U.S. Light-Duty Vehicle-Fuel Pathways: A Greenhouse Gas Emissions and Economic Assessment of Current (2015) and Future (2025-2030) Technologies," June 1, 2016. Available at: https://afdc.energy.gov/files/u/publication/cradle to grave report.pdf.

<sup>&</sup>lt;sup>21</sup> FuelEconomy.gov, "Greenhouse Gas Emissions from Electric and Plug-in Hybrid Vehicles," accessed January 25, 2021. Available at: https://www.fueleconomy.gov/feg/Find.do?action=bt2.

<sup>&</sup>lt;sup>22</sup> Evergy, "Evergy Announces Plan to Reduce Carbon Emissions 80 percent, Adds 660 megawatts of Wind Energy to its Portfolio," January 30, 2020. Available at: https://www.evergy.com/about-

evergy/newsroom/2020/january/evergy-announces-plan-to-reduce-carbon-emissions.

23 King, Chris, "The Untold Story of the Economic Benefits of EVs," February 14, 2020. Available at: https://www.linkedin.com/pulse/untold-story-economic-benefits-electric-vehicles-chrisking/?articleId=6579408416211636225.

24 Kansas City Area Development Council, "Automotive Manufacturing." Available at:

https://thinkkc.com/business/industries/automotive-manufacturing.



EV drivers while they take advantage of direct current fast charging (DCFC) stations along highway corridors and other locations.<sup>26</sup>

#### 1.3 Evergy's Proposed Transportation Electrification Portfolio Summary

Evergy's proposed TE portfolio will provide benefits that include lower customer costs over time, reduced emissions, economic benefits, support of customer goals, increased grid flexibility, and a focus on equitable outcomes as described in Section 3.3. In this filing, Evergy submits for approval the following portfolio elements and requests:

- Residential customer and developer rebates to support more efficient home EV
  charging and to prepare homes for an EV future. Evergy requests that the Commission
  approve a five-year pilot budget to fund these rebates. See Sections 4.1 and 4.2 for
  more details
- **Commercial rebates** to support investment in charging infrastructure by third parties for a range of EV use cases and locations. Evergy requests that the Commission approve a five-year pilot budget to fund these rebates. See Section 4.3 for more details.
- Commercial TOU EV rates that serve the load profiles of electric transit fleets and commercial fleets and charging sites, offer more predictable and lower fuel costs for EV customers, and align rates with the costs of delivering power. The proposed pilot rates will remain in effect unless changed in future rate cases. See Sections 4.4 and 4.5 for more details.
- Customer education and program administration, which includes efforts to encourage the adoption of EVs and to support Evergy customers in making informed decisions as they navigate the EV transition, as well as manage the pilot rebate programs and rate offerings. See Section 4.6 for more details.
- A **variance** from specific sections of Missouri's Prohibited Promotional Practices rule to implement the pilot rebate programs. See Section 4.7 for more details.
- Authorization to use a deferral accounting mechanism to track pilot program costs (incentive rebates and other program costs such as customer education and program administration) for recovery of prudently incurred costs in future rate cases through expense amortization over a period of five years. See Section 4.7 for more details.
- A cap increase for a limited and targeted expansion of Evergy's CCN in Missouri to meet the interim market demand of public L2 and DCFC infrastructure and request that the Commission finds that the limited and targeted CCN expansion plans in this filing are prudent from a decisional perspective. See Sections 4.7 and 4.8 for more details.

Table 1 provides a five-year proposed pilot budget outlined by jurisdiction.

<sup>&</sup>lt;sup>26</sup> Atlas Public Policy, "Public EV Charging Business Models for Retail Site Hosts," April 2020. Available at: <a href="https://atlaspolicy.com/wp-content/uploads/2020/04/Public-EV-Charging-Business-Models-for-Retail-Site-Hosts.pdf">https://atlaspolicy.com/wp-content/uploads/2020/04/Public-EV-Charging-Business-Models-for-Retail-Site-Hosts.pdf</a>.





Table 1: Proposed Five-Year Portfolio Budget

PROGRAM COMPONENT	MO METRO	MO WEST	MO TOTAL
Residential Customer EV Outlet Rebate	\$.65M	\$.35M	\$1M
Residential Developer EV Outlet Rebate	\$.03M	\$.06M	\$.09M
Commercial EV Charger Rebate	\$6.5M	\$3.5M	\$10M
Customer Education and Program Administration	\$1.1M	\$.6M	\$1.7M
\$ TOTAL	\$8.3M	\$4.5M	\$12.8M

Summaries of the new pilot rebate programs and rates are in Appendix A. Proposed tariffs for the pilot rates and programs are included in Appendix B.





## 2. Transportation Electrification Growth Trends

In response to accelerating EV adoption and overall EV market growth, utilities and regulatory commissions across the country are demonstrating that utilities have a role and responsibility to invest in TE efforts that benefit all customers, the electricity system, and the public. According to the Edison Electric Institute, Evergy is among 48 utilities across 29 states and the District of Columbia that have received regulatory approval to invest more than \$2.6 billion in TE programs as of June 2020.<sup>27</sup> These investments are intended to support the deployment of approximately 4,400 DCFC stations and 144,000 L2 chargers, among other TE efforts.<sup>28</sup>

When Evergy launched the CCN in 2015, the Company was at the forefront of domestic utilities that recognized the need and benefits of utility support for transportation electrification. Since then, many other utilities have pursued sizable transportation electrification programs. For example, the Colorado Public Utilities Commission recently approved Xcel Energy's \$110 million transportation electrification plan, which will install up to 20,000 charging stations, provide EV charging infrastructure rebates, add EV rates, and offer customer programs to manage new charging load.<sup>29</sup> In New Jersey, Public Service Electric & Gas Company was approved to spend \$166 million over six years to support EV charging infrastructure development across residential, commercial, and highway corridor locations.<sup>30</sup>

As illustrated above, recently approved programs and portfolios vary, but typically include one or more of the following elements: customer incentives (e.g., rebates) for charging infrastructure; utility investment in charging infrastructure; rate design; and customer education and outreach. Ultimately, whether packaged together or pursued individually, these activities seek to reduce barriers for customers, support increased TE, and provide utilities with valuable insights to inform future activities. While Evergy's filing is significantly smaller than these examples and somewhat conservative compared to a growing number of its peers, Evergy believes the size and scope of its filing is appropriate for the timeframe of this proposal given anticipated EV and charging infrastructure demand.

#### 2.1 National EV Adoption

Cumulative EV sales nationwide surpassed 1.7 million as of December 2020, approximately one decade after models like the Nissan LEAF and Chevrolet Volt first entered the market.<sup>31</sup> Going forward, increased EV adoption will be driven by multiple factors, including expanding affordable vehicle model offerings, supportive policies and initiatives, growing consumer confidence resulting in-part from increased access to charging infrastructure, and increasing mainstream awareness of EV benefits.

While more than 50 light-duty EV models are already available for sale in the United States, recent announcements demonstrate automakers' increasing commitment to

<sup>&</sup>lt;sup>31</sup> ANL, "Light Duty Electric Drive Vehicles Monthly Sales Updates," December 2020. Available at: https://www.anl.gov/es/light-duty-electric-drive-vehicles-monthly-sales-updates.



11

<sup>&</sup>lt;sup>27</sup> Edison Electric Institute, "Electric Transportation State Biannual Regulatory Update: June 2020." https://www.eei.org/issuesandpolicy/electrictransportation/Documents/FINAL ET%20Biannual%20State%20Regulatory%20Update June%202020.pdf.

<sup>&</sup>lt;sup>28</sup> Atlas Public Policy, EV Hub, "Utility Filings Dashboard," accessed January 4, 2021. Available at: <a href="https://www.atlasevhub.com/materials/electric-utility-filings/">https://www.atlasevhub.com/materials/electric-utility-filings/</a>.

<sup>&</sup>lt;sup>29</sup> Xcel Energy, "2021-2023 Transportation Electrification Plan." Available at: https://www.xcelenergy.com/company/rates and regulations/filings/transportation electrification plan.

<sup>&</sup>lt;sup>30</sup> Public Service Electric & Gas Company (PSE&G), "PSE&G Gains Approval to Jump-Start EV Charging in New Jersey," January 27, 2021. Available at: <a href="https://nj.pseg.com/newsroom/newsrelease208">https://nj.pseg.com/newsroom/newsrelease208</a>.



electrification. <sup>32,33,34,35,36</sup> In addition, the Alliance for Automotive Innovation, a group representing auto makers producing 99% of the cars and trucks sold in the United States, announced that its members will invest \$250 billion in vehicle electrification by 2023. <sup>37</sup> This lends further support for the expectation that by 2030, EVs on the road are projected to top 20 million (i.e., 20% of new U.S. car sales). <sup>38</sup>

In another sign of the rapid shift towards TE, states such as California and Massachusetts have taken steps to ban the sale of new ICE vehicles by 2035.<sup>39</sup> These actions build on existing state policy (i.e., zero emission vehicle standards) that require a certain percentage of vehicles offered for sale in a state to comply with specified emissions requirements. Adding to state-level policies and initiatives, President Biden's administration has recently signaled robust federal government support for EV market growth.<sup>40</sup>

As EVs become more attractive to mainstream vehicle owners through increased awareness of benefits and familiarity with the technology, some fleets and other users will look to electric options because of local, state, and federal policies that promote TE as a means of reducing greenhouse gas emissions. Beyond the light-duty market, there are an increasing number of electric options to replace transit buses, school buses, delivery vans, and other medium- and heavy-duty vehicles. Manufacturers such as Blue Bird, Ford, Lion, and Thomas Built produce electric school buses, while BYD, New Flyer, Proterra, Gillig, and other manufacturers offer transit bus options.<sup>41</sup> Notably, environmental benefits of TE and particularly medium- and heavy-duty electrification become even more significant as the electricity generation sector replaces fossil fuels with renewable energy sources such as wind and solar.

Finally, the growth of electrification can be attributed in part to increasing battery density and declining battery costs. The average battery density has increased at rates of 4-5% per year, which has also allowed for efficiency improvements.<sup>42</sup> For example, Model Year 2020 light-duty vehicles have a U.S. Environmental Protection Agency estimated range that exceeds

<sup>&</sup>lt;sup>42</sup> BloombergNEF, "Electric Vehicle Outlook 2020," 2020. Available at: <a href="https://about.newenergyfinance.com/electric-vehicle-outlook/">https://about.newenergyfinance.com/electric-vehicle-outlook/</a>.



<sup>&</sup>lt;sup>32</sup> EV Adoption, "EV Models Currently Available in the US," accessed December 6, 2020. Available at: https://evadoption.com/ev-models/.

<sup>&</sup>lt;sup>33</sup> By 2025, Volvo plans to limit its offerings to only hybrids and EVs and by 2030, Volkswagen intends to offer an EV version of all 300 of its models. Ford recently announced that it will invest \$29 billion in autonomous vehicles and EVs through 2025, a dramatic ramp-up of its spending in those areas.

<sup>&</sup>lt;sup>34</sup> Volvo Car Corporation, "The Future is Electric," 2020. Available at: https://group.volvocars.com/company/innovation/electrification.

<sup>&</sup>lt;sup>35</sup> Reuters, "Volkswagen Accelerates Push into Electric Cars with \$40 Billion Spending Plan," November 17, 2017. Available at: <a href="https://www.reuters.com/article/us-volkswagen-investment-electric/volkswagen-accelerates-push-into-electric-cars-with-40-billion-spending-plan-idUSKBN1DH1M8">https://www.reuters.com/article/us-volkswagen-investment-electric/volkswagen-accelerates-push-into-electric-cars-with-40-billion-spending-plan-idUSKBN1DH1M8</a>.

<sup>&</sup>lt;sup>36</sup> Utility Dive, "Ford Bets \$29B on Leading the 'Electric Vehicle Revolution," February 9, 2021. Available at: https://www.utilitydive.com/news/ford-bets-29b-on-leading-the-electric-vehicle-revolution/594782/.

<sup>&</sup>lt;sup>37</sup> Utility Dive, "Carmakers in US to spend \$250B on electrification by 2023, push for national standard, group says," February 10, 2021. Available at: <a href="https://www.utilitydive.com/news/carmakers-in-us-to-spend-250b-on-electrification-by-2023-push-for-nationa/594833/">https://www.utilitydive.com/news/carmakers-in-us-to-spend-250b-on-electrification-by-2023-push-for-nationa/594833/</a>.

<sup>&</sup>lt;sup>38</sup> Edison Electric Institute and Institute for Electric Innovation, "EV Sales Forecast and the Charging Infrastructure Required Through 2030," November 18, 2020. Available at: <a href="https://www.edisonfoundation.net/-">https://www.edisonfoundation.net/-</a>/media/Files/IEI/publications/IEI EEI-EV-Forecast-Report Nov2018.ashx.

<sup>&</sup>lt;sup>39</sup> E&E News, "Massachusetts Looks to Ban Gas Car Sales by 2035," January 8, 2021. Available at: <a href="https://www.eenews.net/climatewire/stories/1063722047/">https://www.eenews.net/climatewire/stories/1063722047/</a>.

<sup>&</sup>lt;sup>40</sup> The White House, "Executive Order on Tackling the Climate Crisis at Home and Abroad," January 27, 2021. Available at: <a href="https://www.whitehouse.gov/briefing-room/presidential-actions/2021/01/27/executive-order-on-tackling-the-climate-crisis-at-home-and-abroad/">https://www.whitehouse.gov/briefing-room/presidential-actions/2021/01/27/executive-order-on-tackling-the-climate-crisis-at-home-and-abroad/</a>.

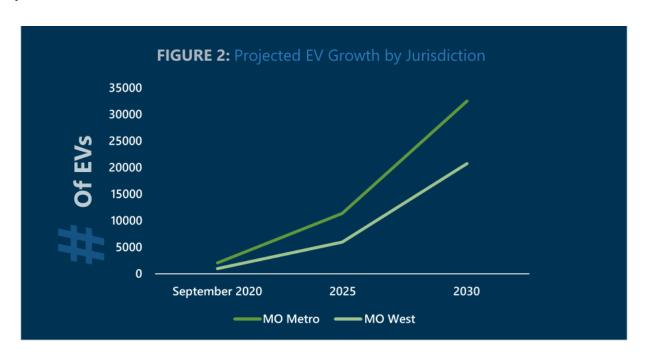
<sup>&</sup>lt;sup>41</sup> DOE, Alternative Fuels Data Center (AFDC), "Alternative Fuel and Advanced Vehicles Search," accessed January 24, 2021. Available at <a href="https://afdc.energy.gov/vehicles/search/">https://afdc.energy.gov/vehicles/search/</a>.



250 miles.<sup>43</sup> Meanwhile, battery costs fell 89% between 2010 and 2020, with the volume-weighted average reaching \$126 per kilowatt-hour (kWh). By 2023, its estimated that the average battery cost will decrease an additional 20%.<sup>44</sup> Appendix D provides a more detailed overview of EV and charging technology.

## 2.2 Evergy Territory EV Adoption

In the context of national trends, Evergy customers find themselves with increasing options and considerations related to TE. Equipped with the lessons learned from its experience installing and operating the CCN, Evergy is well positioned to support customers along this journey.<sup>45</sup> The number of light-duty EVs operating in the Missouri Metro service territory was estimated to be 2,040 as of September 2020, with approximately 55% being BEVs and 45% PHEVs. EPRI projects that, under a medium adoption scenario, the total number will grow to approximately 11,350 by 2025 and 32,500 by 2030.<sup>46</sup> Similarly, in Missouri West there were approximately 970 EVs on the road as of September 2020, with the same split between BEVs and PHEVs. EPRI's projections under a medium adoption scenario, suggest there will be 5,960 EVs by 2025 and 20,750 by 2030. Figure 2 illustrates the projected growth curves for each jurisdiction.



<sup>&</sup>lt;sup>46</sup> EPRI EV projections use the methodology outlined in "Plug-in Electric Vehicle Market Projections: Scenarios and Impacts," Report 3002011613 (December 2017). EPRI calibrates projections based on county-level EV registration data.



13

<sup>&</sup>lt;sup>43</sup> DOE, "Fact of the Week #1167: Median Driving Range of All-Electric Vehicles Tops 250 Miles for Model Year 2020," January 4, 2021. Available at: <a href="https://www.energy.gov/eere/vehicles/articles/fotw-1167-january-4-2021-median-driving-range-all-electric-vehicles-tops-250">https://www.energy.gov/eere/vehicles/articles/fotw-1167-january-4-2021-median-driving-range-all-electric-vehicles-tops-250</a>.

<sup>&</sup>lt;sup>44</sup> BloombergNEF, "EV Outlook 2020," 2020. Available at: <a href="https://about.newenergyfinance.com/electric-vehicle-outlook/">https://about.newenergyfinance.com/electric-vehicle-outlook/</a>.

<sup>45</sup> Refer to Appendix E for a detailed narrative of Evergy's CCN Experience.



Evergy has consistently referenced EPRI's EV projections and sales data, specifically focusing on the medium adoption scenario. Evergy has found that, based on "look-back" comparisons between EPRI-provided projections and actual EV adoption statistics, EPRI's methodology is reasonable and projections have a high level of accuracy.

Looking beyond the light-duty market, battery electric bus (BEB) adoption has been low in Missouri, in-part due to the lack of an effective rate tariff for transit electrification, but important commitments have been made to date including:

- Kansas City Transit Authority (KCATA) has purchased two electric buses to date with plans to purchase more.<sup>47</sup>
- Kansas City International Airport is electrifying its fleet of passenger shuttle buses.

<sup>&</sup>lt;sup>47</sup> KSHB-TV, "Get a Sneak Peek at RideKC's New Electric Bus," September 10, 2019. Available at: <a href="https://www.kshb.com/news/local-news/get-a-sneak-peek-at-ridekcs-new-electric-bus">https://www.kshb.com/news/local-news/get-a-sneak-peek-at-ridekcs-new-electric-bus</a>.

<sup>48</sup> BYD Auto Co., "Kansas City International Airport Adds Three BYD Buses," August 13, 2020. <a href="https://en.byd.com/news-posts/kansas-city-international-airport-adds-three-byd-buses/">https://en.byd.com/news-posts/kansas-city-international-airport-adds-three-byd-buses/</a>.





### 3. Customer Benefits of Transportation Electrification

Evergy is committed to helping customers and stakeholders realize the benefits of TE and achieve their unique goals. Evergy's proposed TE portfolio was designed as a holistic approach to addressing barriers across the marketplace in support of achieving greater levels of EV adoption and benefits for all customers in the Company's service territory. As described below and summarized in Table 2, customers and stakeholders are interested in EV adoption for a variety of reasons.

- Residential Customers are interested in lower transportation and energy costs, incentives, and the environmental and health benefits of reduced vehicle noise and emissions.<sup>49</sup>
- Commercial Customers are interested in lower vehicle total cost of ownership (TCO), reduced noise and pollution, and support to meet their own sustainability and decarbonization goals.<sup>50,51,52</sup>
- Municipalities are interested in TE for greater economic development and workforce
  opportunities, environmental and health benefits of reduced vehicle noise and pollution,
  support of access to technology and energy services for underserved communities, and
  achievement of community sustainability and decarbonization goals.<sup>53,54,55</sup>
- Regional organizations are interested in TE to help achieve the region's clean energy and environmental goals, availability of funding to invest in EV adoption, opportunities to develop partnerships with new companies and organizations in a position to bring EVrelated jobs to the area.<sup>56</sup>
- Evergy is interested in TE as an opportunity to engage more proactively and expansively with its customers to offer additional energy services, growth of flexible and beneficial load to support grid management activities, greater capacity utilization, and the achievement of environmental and clean energy goals.

<sup>&</sup>lt;sup>56</sup> Climate Action KC, "Regional Climate Action Plan," January 2021. Available at: http://climateactionplan.cleanwaterkcmetro.org/wp-content/uploads/2021/01/Climate-Action-Plan-single-up medres.pdf.



<sup>&</sup>lt;sup>49</sup> NREL, "Plug-in Electric Vehicle Showcases: Consumer Experience and Acceptance," July 2020. Available at: <a href="https://afdc.energy.gov/files/u/publication/pev\_showcases\_consumer\_experience\_acceptance.pdf">https://afdc.energy.gov/files/u/publication/pev\_showcases\_consumer\_experience\_acceptance.pdf</a>.

<sup>&</sup>lt;sup>50</sup> McKinsey and Company, "What's sparking EV adoption in the truck industry?" September 26, 2017. Available at: <a href="https://www.mckinsey.com/industries/automotive-and-assembly/our-insights/whats-sparking-electric-vehicle-adoption-in-the-truck-industry">https://www.mckinsey.com/industries/automotive-and-assembly/our-insights/whats-sparking-electric-vehicle-adoption-in-the-truck-industry.</a>

<sup>&</sup>lt;sup>51</sup> Ceres, "The Road to Fleet Electrification," 2020. Available at: <a href="https://www.ceres.org/sites/default/files/reports/2020-05/The%20Road%20to%20Fleet%20Electrification.pdf">https://www.ceres.org/sites/default/files/reports/2020-05/The%20Road%20to%20Fleet%20Electrification.pdf</a>.

<sup>&</sup>lt;sup>52</sup> Greenbiz, "Building the Business Case for Fleet Electrification," December 12, 2018. Available at: https://www.greenbiz.com/article/curves-road-fleet-electrification-sponsored.

<sup>&</sup>lt;sup>53</sup> AFDC, "Massachusetts School Fleets Get Answers through Electric Bus Testing," July 17, 2020. Available at: <a href="https://afdc.energy.gov/case/3092">https://afdc.energy.gov/case/3092</a>.

<sup>&</sup>lt;sup>54</sup> Bloomberg, "American Cities Drive Fleet Electrification Efforts Across United States," July 19, 2019. Available at: https://www.bloomberg.org/blog/american-cities-drive-fleet-electrification-efforts-across-united-states/.

<sup>&</sup>lt;sup>55</sup> C2ES, "Greening City Fleets," November 28, 2018. Available at: <a href="https://www.c2es.org/2018/11/greening-city-fleets/">https://www.c2es.org/2018/11/greening-city-fleets/</a>.



Table 2: Common Customers & Stakeholder Interests in TE						
	Clean Environment & Health Goals Economic Development Cost Savings Beneficial Load Growth					
Residential Customers		✓			✓	
Commercial Customers		✓	✓		✓	
Municipalities		✓	✓	✓		
Regional Organizations	✓	✓	✓	✓		
Utility	✓	✓	✓	✓	✓	<b>✓</b>

Given the Company's ability to reach its customer base and across the community as an energy provider, Evergy believes it is well-positioned to ensure local TE investment is impactful and favorable to its customers and other stakeholders. The following sections provide more insight to many of the TE benefits introduced above.

### 3.1 Economic Benefits

The economic case for TE is strengthening by the year. The growing cost advantages of electrification produce both direct benefits for EV owners/operators and indirect benefits for other Evergy customers.

### 3.1.1 Total Energy Cost Benefits

Passenger EV owners and operators within Evergy's territory realize TCO savings. While there is currently an upfront cost premium of several thousand dollars to purchase a passenger EV compared to an ICE vehicle (depending on the vehicle and without applying purchase incentives), the costs to own and operate an EV are lower due to reduced maintenance needs and lower fuel costs.<sup>57</sup> For example, in Missouri, electricity is about half the cost of gasoline on a gallon equivalent basis.<sup>58</sup> The corresponding lifetime fuel cost savings of an EV compared to an ICE range from \$7,000 to \$12,800.<sup>59</sup>

Beyond the direct benefits enjoyed by EV owners, TE has the potential to reduce long-term costs for all customers. The results of Evergy's cost effectiveness evaluations (detailed in Section 3.4) show net benefits for Evergy customers, meaning that EV adoption can put downward pressure on rates as electricity consumption by EVs spreads the fixed costs of the utility across a wider base of sales. Additionally, EVs can be charged during off-peak periods when the grid is underutilized, which increases system efficiency, increases utilization of off-peak capacity, and helps to mitigate the impact of EV-related demand.

<sup>&</sup>lt;sup>59</sup> ANL, "AFLEET Tool 2019," accessed January 25, 2020. Available at: https://greet.es.anl.gov/afleet.



<sup>&</sup>lt;sup>57</sup> ANL "AFLEET Tool 2019," accessed January 25, 2020. Available at: https://greet.es.anl.gov/afleet.

<sup>&</sup>lt;sup>58</sup> DOE, "eGallon," accessed December 29, 2020. Available at: <a href="https://www.energy.gov/maps/egallon">https://www.energy.gov/maps/egallon</a>.



### 3.1.2 Regional Economic Benefits

The deployment of EVs across Evergy's territory will contribute to direct economic benefits to the region in the form of employment, infrastructure spending, and greater demand for electricity and other goods and services at EV charging sites. As described previously, the direct fuel savings to EV owners are realized locally, as are the economic benefits of generating and delivering electricity for EVs via the local distribution grid.

Incentives, rebates, and other sources of state-provided funding for TE will also spur investment in the state. For example, Volkswagen (VW) Settlement funding is available for vehicle owners to receive vouchers to help purchase a new cleaner vehicle and retire their older and less efficient vehicles. 60 VW Settlement funding for EVs is complementary to Evergy's proposed program to help reduce the upfront cost of EV and charging station purchases not covered by the proposed rebates.

### 3.2 Sustainability Benefits

The emissions-reducing attributes of EVs make TE attractive to Evergy customers that have set goals related to sustainability (i.e., decarbonization, energy efficiency, clean energy, etc.). In addition to commercial customers, TE is being pursued by municipalities and other government entities that have established strategic energy and environmental goals. For example, the Kansas City Climate Action Playbook sets goals for participating cities.<sup>61</sup> Additionally, the Greater Kansas City Clean Air Action Plan establishes a goal to increase the use of EVs in the region to over 90,000 vehicles by 2028.62 Beyond these regional initiatives, recent commitments to electrify U.S. federal fleet vehicles, such as the U.S. Postal Service fleet, may also lead to new EV growth in Evergy territory. 63

As BEBs become increasingly more viable and attractive, cities and their public transit agencies are considering electrification or are already actively electrifying their bus fleets. Evergy has provided various types of support including grant application assistance and infrastructure needs assessments.

Additional examples of Evergy's fleet customers' commitments to electrification are detailed in their Letters of Support in Appendix F.

<sup>63</sup> The White House, "Executive Order on Tackling the Climate Crisis at Home and Abroad," January 27, 2021. Available at: https://www.whitehouse.gov/briefing-room/presidential-actions/2021/01/27/executive-order-on-tacklingthe-climate-crisis-at-home-and-abroad/.



17

<sup>60</sup> U.S. Environmental Protection Agency, "Volkswagen Clean Air Act Civil Settlement." Available at: https://www.epa.gov/enforcement/volkswagen-clean-air-act-civil-settlement.

<sup>&</sup>lt;sup>61</sup> Climate Action KC, "Regional Climate Action Plan," January 2021. Available at: http://climateactionplan.cleanwaterkcmetro.org/wp-content/uploads/2021/01/Climate-Action-Plan-single-up medres.pdf.

62 Mid-America Regional Council Air Quality Program, "Greater Kansas City Clean Air Action Plan 2018 Update,"

<sup>2018.</sup> Available at: https://www.marc.org/Environment/Air-Quality/pdf/CAAP2018Update.aspx.



### **Commercial Fleet Commitments**

Several commercial fleets operating in Evergy territory have committed to electrify some or all fleet vehicles to support their corporate environmental sustainability goals. Evergy's TE offerings can bolster the business case for a variety of fleet electrification use cases, including:

**Last-mile parcel delivery:** Amazon has committed to electrify parcel delivery vans as part of sustainability goals to achieve zero-emission operations by 2040.<sup>64</sup>

**EV trucks and retail charging:** Walmart has committed to electrify 100% of its fleet by 2040, including Class 8 long-haul trucks. Walmart will also serve as a site host for public L2 and DCFC charging at store locations.<sup>65</sup>

**Local food delivery:** A local franchise of the Chick-fil-A fast food chain has expressed interest in purchasing EVs for local deliveries, inspired by Evergy's EV education efforts and in response to growing demand for food delivery as a result of the Covid-19 pandemic. A Letter of Support from this business is available in Appendix F.

**Parcel delivery box trucks:** UPS has committed to source 40% of ground fuel from low carbon or alternative fuels by 2025 and has ordered 10,000 electric vans from Arrival, and EV manufacturer.<sup>66</sup>

### 3.3 Equity Considerations

Lack of awareness of EV benefits and options, barriers to affording and accessing EVs, or the impracticality of EVs for the customer's use case have all contributed to low levels of EV adoption. In this filing, a focus on underserved communities will help drive equitable outcomes across the Company's TE portfolio. Transportation costs including vehicle purchases, maintenance, and fuel constitute a larger portion of household expenses for low- and moderate-income (LMI) customers. Therefore, the cost saving attributes of EVs will be even more beneficial for LMI households and communities served by EVs. LMI customers who have less access to personal car ownership rely heavily on public transit and rideshare or transportation network companies (TNCs), many of which have committed to electrify their fleets. For transit agencies like the Kansas City Area Transportation Authority (KCATA) that offer free bus fare,

<sup>&</sup>lt;sup>69</sup> Nature Energy, "Emissions Benefits of EVs in Uber and Lyft Ride-Hailing Services," June 29, 2020. Available at: https://doi.org/10.1038/s41560-020-0632-7.



<sup>&</sup>lt;sup>64</sup> Amazon, "Introducing Amazon's First Custom Electric Delivery Vehicle," October 8, 2020. Available at: <a href="https://www.aboutamazon.com/news/transportation/introducing-amazons-first-custom-electric-delivery-vehicle">https://www.aboutamazon.com/news/transportation/introducing-amazons-first-custom-electric-delivery-vehicle</a>.

<sup>&</sup>lt;sup>65</sup> InsideEVs, "Walmart to Electrify Entire Fleet By 2040," September 24, 2020. Available at: <a href="https://insideevs.com/news/445649/walmart-electrify-entire-fleet-by-2040/">https://insideevs.com/news/445649/walmart-electrify-entire-fleet-by-2040/</a>.

<sup>&</sup>lt;sup>66</sup> United Parcel Service of America (UPS), "UPS Invests In Arrival, Accelerates Fleet Electrification With Order Of 10,000 Electric Delivery Vehicles," January 29, 2020. Available at: <a href="https://www.pressroom.ups.com/pressroom/ContentDetailsViewer.page?ConceptType=PressReleases&id=15803043">https://www.pressroom.ups.com/pressroom/ContentDetailsViewer.page?ConceptType=PressReleases&id=15803043</a> 60144-453.

<sup>&</sup>lt;sup>67</sup> The Greenlining Institute, "EVs for All." Available at: <a href="https://greenlining.org/resources/electric-vehicles-for-all/">https://greenlining.org/resources/electric-vehicles-for-all/</a>.

<sup>&</sup>lt;sup>68</sup> FTA, "Transportation Needs of Disadvantaged Populations: Where, When, and How?" February 2013. Available at: <a href="https://www.transit.dot.gov/sites/fta.dot.gov/files/FTA\_Report\_No.\_0030.pdf">https://www.transit.dot.gov/sites/fta.dot.gov/files/FTA\_Report\_No.\_0030.pdf</a>.



cutting operational costs by electrifying the fleet will be even more beneficial for LMI and underserved customers.<sup>70</sup>

To drive equitable outcomes for all customers, Evergy considered the following customer needs in its design of the proposed TE portfolio:

- **Affordability** Evergy's TE portfolio aims to reduce household and operating expenses for all customers by offering clean and reliable electricity as a transportation fuel.
- **Accessibility** Evergy's TE portfolio unlocks new opportunities for Evergy customers to access EV mobility options and EV benefits.
- **Suitability** Evergy's TE portfolio addresses real needs of EV customers and reflects the current and projected state of the market to support EV adoption.
- Transparency Evergy's TE portfolio seeks to increase consumer awareness of EVs and ensure that all customers have accurate and up-to-date information to make decisions regarding EVs.

### 3.4 Cost Effectiveness of EV Adoption

Evergy's proposed TE portfolio is designed to support customers in electrifying the transportation sector with the goal of realizing the broader benefits of increased EV adoption in Evergy's Missouri service territory. To quantify these benefits, Evergy conducted cost effectiveness evaluations in partnership with ICF, one for each of the two jurisdictions: Missouri Metro and Missouri West. ICF's methodology strives to estimate whether EV adoption is a net cost or a net benefit.

### 3.4.1 Cost Effectiveness Evaluation Results

The analyses conclude that **all Evergy customers benefit from increased EV adoption**, whether or not an EV driver. Specifically, ICF estimates a net present value (NPV) of approximately \$23 million in benefits to Missouri Metro customers over the next 10 years (2021-2031), assuming a medium EV adoption scenario and a low incremental vehicle cost. On a per vehicle basis, this benefit translates to approximately \$600 per EV adopted in the Missouri Metro service territory. Applying the same assumptions, results for Missouri West customers are \$8.4 million NPV, or \$335 per EV adopted. The analyses also show that increased EV adoption can yield even greater net societal benefits while also benefiting EV drivers. Table 3 summarizes the cost effectiveness evaluation results by jurisdiction. Refer to Appendix C for the cost effectiveness reports, which detail the assumptions and jurisdictional results.

<sup>&</sup>lt;sup>72</sup> The results summarized here are based on a medium EV adoption scenario and a low incremental vehicle cost scenario.



19

<sup>&</sup>lt;sup>70</sup> The Kansas City Area Transportation Authority (KCATA), "KCATA Wins Kansas Department of Transportation Innovation and Technology Grant to Improve Public Transit Integration," December 14, 2020. Available at: https://www.kcata.org/news/name\_our\_mascot\_and\_ride\_free\_in\_2008/.

<sup>&</sup>lt;sup>71</sup> For the purpose of the cost effectiveness evaluation, a participant is an EV driver in the territory, not specifically those actively participating in one of Evergy's proposed programs.



**Table 3:** Cost Effectiveness Evaluation Results

MO METRO	CUSTOMER BENEFIT	PARTICIPANT BENEFIT	SOCIETAL BENEFIT
Ratio	1.30	1.32	1.47
Net	\$22,913,963	\$72,545,826	\$95,459,789
Benefit/EV	\$599	\$1,896	\$2,495

MO WEST	CUSTOMER BENEFIT	PARTICIPANT BENEFIT	SOCIETAL BENEFIT
Ratio	1.17	1.31	1.40
Net	\$8,394,985	\$42,002,758	\$50,397,743
Benefit/EV	\$335	\$1,675	\$2,010

### 3.4.2 Cost Effectiveness Evaluation Methodology

ICF's cost effectiveness evaluation approach incorporates EV population projections and associated load, existing EV charging stations and projected infrastructure needs, technology assumptions (e.g., capital costs), and local market assumptions (e.g., electric rates). <sup>73,74</sup> ICF then applies three tests to allocate the inputs as costs or benefits in order to determine whether increased EV adoption results in net benefits to customers, participants, and society. Table 4 summarizes how the inputs and assumptions are treated in each test.

<sup>&</sup>lt;sup>74</sup> Charging infrastructure needs are modeled using formulas based on NREL's EVI-Pro Lite tool, available at <a href="https://afdc.energy.gov/evi-pro-lite">https://afdc.energy.gov/evi-pro-lite</a>.



<sup>&</sup>lt;sup>73</sup> Sourced from EPRI data provided by Evergy, updated September 2020.



**Table 4:** Cost Effectiveness Inputs & Assumptions

Inputs	Customer	Participant	Societal
Incremental Vehicle		Cost	Cost
Vehicle O&M Savings		Benefit	Benefit
Federal Vehicle Tax Credit		Benefit	Benefit
Gasoline Cost		Benefit	Benefit
Charging Infrastructure Costs	Cost	Cost	Cost
Electric Supply Costs (energy & capacity)	Cost		Cost
Retail Utility Bills for EV Charging	Benefit	Cost	

ICF's methodology includes several conservative assumptions. Of specific note is the assumption that public charging infrastructure costs (L2 and DCFC, inclusive of the charging equipment, make-ready, and installation) are borne by Evergy customers. In reality, local businesses and other third parties are likely to install meaningful charging infrastructure within Evergy's territory; indeed, Evergy's proposed TE portfolio includes components designed to incentivize that very outcome. In addition, Evergy's line extension allowance for EV charging infrastructure is designed to cover a typical installation and may not always cover the entire upfront cost associated with charging station installation and would then require a customer contribution. Another conservative facet of the cost effectiveness evaluation is that it does not include the potential benefits of improved utility load factor and avoided distribution costs through improved asset management associated with managed charging and other efforts to shift EV charging activity to off-peak periods. Even modest benefits from improved utility load factor and distribution asset management will likely offset any cost increases. Actively managing charging may also help decrease net societal costs by reducing the increased demand through better utilization of charging infrastructure.

It is important to note that this cost effectiveness evaluation does not include certain non-monetized benefits that are sometimes considered in the societal cost test, such as emission reductions. Further, the analysis does not seek to model the potential impacts of a single program, but rather the costs and benefits that may result from increased EV adoption. It is very difficult to attribute direct program impacts on the EV market as there are numerous complex factors that go into car buying and charging decisions. ICF's methodology is similar to the analyses other utilities have applied to model the impacts of TE, with a focus on the customer benefit.

While the results of the cost effectiveness evaluation support even greater investment in TE than proposed herein, this filing represents a meaningful step toward supporting beneficial TE in Evergy's service territory. As a company, Evergy can positively influence EV adoption through this TE portfolio by offsetting a small portion of the total infrastructure investment required to support EV market growth over the coming years.





### 4. Proposed Transportation Electrification Portfolio

Evergy seeks to empower customers with electrification solutions that leverage carbon-free resources to improve the environment, lower customer costs, and enhance grid operation. Evergy's goal is to be forward-looking in its approach to TE and to target actions that deliver the greatest benefits to all customers, with a focus on accessibility, affordability, and durability of solutions.

Evergy believes the utility should play a role in enabling the benefits of TE for customers. To do this, Evergy will create customer-centric solutions to overcome the barriers to EV adoption, with a focus on increasing access to electric transportation options for underserved communities. Evergy will leverage its core competencies to facilitate infrastructure solutions that enable customer adoption and optimize grid benefits. Evergy will be able to better understand where EV charging is occurring on the system by identifying new load from customers receiving rebates and enrolling in EV-specific rates, which will enable further load analysis and inform future efforts to promote better grid management.

Table 5 provides a summary of the investment requested for the proposed pilot programs and rates along with customer education and program administration, specified by jurisdiction:

Table 5: Proposed Five-Year Budget

Program Component	MO Metro	MO West	MO TOTAL
Residential Customer EV Outlet Rebate	\$.65M	\$.35M	\$1M
Residential Developer EV Outlet Rebate	\$.03M	\$.06M	\$.09M
Commercial EV Charger Rebate	\$6.5M	\$3.5M	\$10M
Customer Education and Program Administration	\$1.1M	\$.6M	\$1.7M
\$ TOTAL	\$8.3M	\$4.5M	\$12.8M





### 4.1 Residential Customer EV Outlet Rebate

Evergy proposes the Residential Customer EV Outlet Rebate for residential customers to reduce the cost of home EV charging. Evergy is targeting the residential sector because light-duty private EV ownership constitutes the majority of existing and projected EV adoption in the Evergy territory over the next five years. With approximately 80% of charging activity typically occurring at home, the residential sector is a strategic way to serve this segment of EV drivers. This rebate aligns with Evergy's equity commitment by reducing the costs associated with installing an EV charger at home and supporting more efficient L2 charging that yields energy savings and reduces household transportation costs.

The Residential Customer EV Outlet Rebate incentivizes the installation of a 240V outlet at residential locations to enable L2 EV charging. Customers are eligible for one rebate per residence to cover 50% of the installation cost, up to \$500 per outlet, to install a dedicated 240V circuit (40A or greater, including a NEMA 14-50 outlet). Customers apply for a rebate within six months of the installation of qualified equipment. Customers will complete an online application form and upload the necessary documentation, which will include dated installation receipts and proof of EV registration at the same address. At the time of application, customers will be encouraged to opt into the CCN for their public charging needs.

The Residential Customer EV Outlet Rebate will reduce the costs associated with L2 charger installation at home and provide customers with the ability to charge EVs in less time and with 7-15% less energy. Today, many EV drivers charge at home using the Level 1 (L1) cord-set provided with the EV.<sup>76</sup> The 240V outlet will enable drivers to use either their preferred charger or their vehicle's onboard charge management functionality.

The Residential Customer EV Outlet Rebate facilitates the EV driver's ability to utilize Evergy's existing

TOU pilot rate, creating a foundation for future active charge management programs.<sup>77</sup>
Refer to Appendix A for a pilot program summary, including the estimated rebate quantities. The proposed Residential Customer EV Outlet Rebate program tariff sheets are

provided in Appendix B.

### **Common EV Charging Use Cases**

**Residential charging** – EV charging equipment that is located at a single-family home intended to provide private charging service to the resident.

**Public charging** – EV charging equipment that is available to the general public or the customers of an establishment that is open to the general public, including but not limited to government facilities, libraries, parks, retail stores, and restaurants.

Fleet charging – Installed at a nonresidential location and intended to provide charging service to fleet vehicles of the business that occupies the premise, but not to employees or the general public.

**Highway corridor charging** – Installed along interstate highways, state highways or other thoroughfares that connect and provide long-distance travel between population centers.

Multi-family charging – EV charging equipment that is located at a residential development with multiple leased or owned dwelling units intended to provide charging service to tenants and visitors, but not to the general public.

Workplace charging – EV charging equipment installed at a non-residential location intended to provide vehicle charging service to employees, visitors, or fleet vehicles of the business that occupies the premise, but typically not to the general public.

<sup>&</sup>lt;sup>77</sup> See MPSC Case No. ER-2018-0145 and Case No. ER-2018-0146.



<sup>&</sup>lt;sup>75</sup> DOE, "Charging at Home." Available at: <a href="https://www.energy.gov/eere/electricvehicles/charging-home">https://www.energy.gov/eere/electricvehicles/charging-home</a>.



### 4.2 Residential Developer EV Outlet Rebate

Evergy proposes the Residential Developer EV Outlet Rebate to incentivize developers to pre-wire new homes with adequate circuit capacity to accommodate L2 EV charging by future residents. By targeting new homes, Evergy will ensure that homes are pre-wired for EV charging, which will save customers the cost of upgrading later. In the absence of other mechanisms such as building codes that require EV-ready residential construction, the Residential Developer EV Outlet Rebate provides Evergy with an opportunity to partner with developers to future-proof the residential sector and prepare it for expected growth in demand for EVs. Accordingly, customer education and outreach activities associated with the Residential Developer EV Outlet Rebate will target developers and provide information about the benefits of installing infrastructure at the time of construction.

The Residential Developer EV Outlet Rebate incentivizes the installation of a dedicated 240V circuit (40A or greater, including a NEMA 14-50 outlet) to enable L2 EV charging. Developers are eligible for one \$250 rebate per new home constructed according to these requirements. Developers will complete an online application form after the residence has been constructed and upload the necessary documentation to Evergy, which will include the address at which the installation occurred. Residential Developer EV Outlet Rebate program participants are limited to one rebate per residence. Third-party vendors or electric vehicle service providers (EVSPs) are not eligible for these rebates.

The Residential Developer EV Outlet Rebate supports Evergy's equity commitment by reducing the costs associated with enabling L2 EV charging at home allows most EVs to charge during off-peak hours and lowers household transportation costs for future homeowners because it is both faster and more efficient than L1 charging. By tracking EV-ready home addresses, Evergy expects to have the ability to anticipate where EV charging may occur on the system, which can enable further load analysis to support future grid management activities.

Refer to Appendix A for a pilot program summary, including the estimated rebate quantities. The proposed Residential Developer EV Outlet Rebate program tariff sheets are provided in Appendix B.

### 4.3 Commercial EV Charger Rebate

Third parties are important contributors to the broader ecosystem of EV charging infrastructure as a complement to Evergy's role in owning and operating the CCN. Evergy proposes the Commercial EV Charger Rebate for third-party EV charging station installations at commercial locations across the Evergy service territory. While residential charging comprises most charging events for light-duty EVs today, the growing market requires an ecosystem of strategically located commercial EV charging sites to reduce range anxiety in drivers and to serve a variety of emerging EV use cases. As noted in the MPSC Report and Order for File No. ET-2018-0132, "The evidence showed that without financial incentives, it is not feasible at this time for the private sector to implement public fast charging stations along Missouri's highway corridors anytime soon." 18

To serve these use cases, EV charging should be conveniently located at common destinations such as workplaces, fleet parking sites, public destinations such as retail sites, multi-family dwellings, and along highway corridors. The proposed Commercial EV Charger

<sup>&</sup>lt;sup>78</sup> MPSC, "File No. ET-2018-0132, Report and Order," p. 22, Issue Date: February 6, 2019. Available at: <a href="https://www.efis.psc.mo.gov/mpsc/commoncomponents/view">https://www.efis.psc.mo.gov/mpsc/commoncomponents/view</a> itemno details.asp?caseno=ET-2018-0132&attach id=2019011427.





Rebates are aligned with Evergy's equity commitment by offering affordable and accessible EV charging at locations that meet the practical needs of the market. Among the commercial customers eligible for the Commercial EV Charger Rebates are public service fleets such as those comprised of urban transit bus, school bus, municipal service fleets, paratransit, rural transit, and public assistance vehicles – all of which have broad benefits for underserved communities.

The Commercial EV Charger Rebates will reduce the costs associated with L2 and DCFC EV charging station installations at a variety of locations (highway, public, workplace, fleet, multi-family) by providing a rebate to cover the customer-side infrastructure and EV charger equipment costs. The program design will incentivize smart, network-capable chargers to enable controllable load management regardless of what type of L2 or DCFC charger is installed. These design considerations will also allow Evergy to collect and analyze charger utilization data for various use cases and better understand where EV charging is occurring on the system. Based on Evergy's review of projected EV growth and the associated infrastructure needs, the Company anticipates that a mix of L2 and DCFC, in addition to Evergy's CCN stations, will be needed at commercial locations to meet the requirements and usage patterns of EV drivers. The rebate structure for each site type is summarized in Table 6.

Table 6:	Commercial EV	Charger Rebates by Site Type
----------	---------------	------------------------------

Site Type	L2 Ports	DCFC Units	Maximum Rebate per Site
Highway	2	2	\$45,000
Non-Highway Public	6	2	\$55,000
Fleet/Workplace	10	2*	\$65,000
Multi-Family	10	0	\$25,000

\*DCFC is eligible for rebates only in cases where the equipment serves fleet operations.

Evergy will issue a request for information or request for proposals to develop a list of qualified L2 and DCFC chargers meeting the technical specifications (e.g., network-capable, ENERGY STAR certified L2, safety certification, managed charging capable) and will make the qualified equipment list available to applicants. Evergy will periodically accept submittals from other vendors and update the qualified equipment list for those suppliers that meet the qualifications. Eligible customers, including third-party EVSPs, may apply for a Commercial EV Charger Rebate after qualified equipment has been installed. Customers will complete an online application form and upload the necessary documentation, which will include dated EV charger installation receipts and proof of charger operation at the same address, to receive the rebate.

<sup>&</sup>lt;sup>79</sup> Charging infrastructure needs were modeled using formulas based on NREL's EVI-Pro Lite tool.

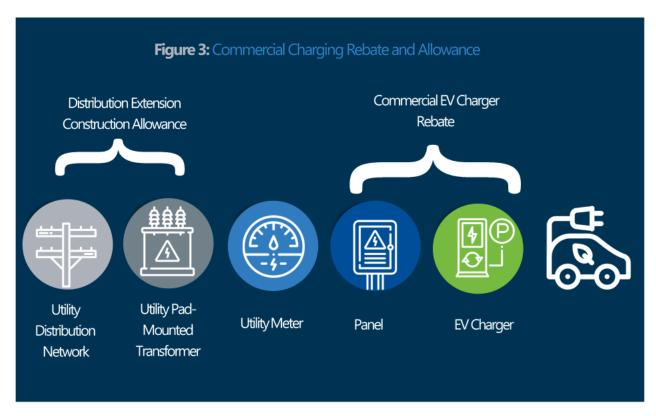


25



Customers must provide Evergy with access to utilization data, install stations in dedicated EV parking spaces, and agree to participate in potential future demand response (DR) events, if deemed necessary, to minimize grid impacts. Evergy will require that customers provide documentation to prove that chargers have been installed within six months to receive the rebate and must provide documentation annually to demonstrate that EV charging station is operational for five years following the installation. Leased charging stations are eligible for the Commercial EV Charger Rebate with proof that the customer has executed an agreement for no less than five years.

The Commercial EV Charger Rebate complements the line extension allowance available for commercial developers, as illustrated in Figure 3. In Missouri, Evergy's line extension allowance for EV charging infrastructure is \$4,500 per port for L2 installations. For DCFC installations, the allowance is \$4,500 per port or \$27,000 per site, whichever is greater.<sup>80</sup>



A few of the lessons Evergy has learned through its experience with the CCN is the importance of clear and consistent signage, standardized site designs for both L2 and DCFC (i.e., standard requirements for parking lot installations versus wall mounts), and proactive site maintenance plans to ensure that charging stations are safe easy to use. Also, EV charging infrastructure deployment should allow for future expansion when possible. For example, ensuring that capacity upgrades at a location account for greater charging demand and different EV charging technologies will make it easier for the customer to expand in the future.

Many of these factors significantly impact the performance of the charging installations, station uptime, and customer satisfaction. Evergy intends to incorporate these best practices

<sup>&</sup>lt;sup>80</sup> MPSC, "Non-Unanimous Partial Stipulation and Agreement Concerning Rate Design Issues," Case No. ER-2018-0145/0146, p. 11, and "Order Approving Stipulations and Agreements," File No. ER-2018-0145/0146, Issue Date: October 31, 2018.



00



into the Commercial EV Charger Rebate program in the form of program guidance for customers.

Refer to Appendix A for a program summary, including the estimated number of charging ports resulting from the Commercial EV Charger Rebate program. The proposed Commercial EV Charger Rebate program tariff sheets are provided in Appendix B.

### 4.4 Electric Transit Service Rate

Evergy proposes a new Electric Transit Service (ETS) pilot rate option for transit bus fleet customers in Missouri to increase EV adoption in this vehicle segment and support transit customers in realizing the benefits of BEBs. As BEB technology becomes increasingly viable, transit bus fleets in Evergy territory are interested in the advantages of improved TCO, operational benefits, and environmental advantages of BEBs. A favorable rate enables transit companies to calculate and compare their fuel costs, a major input into building the business case to purchase BEBs. The proposed transit rate will significantly improve the economics of transit fleet electrification.

The ETS rate aligns with Evergy's equity commitment by directly supporting the electrification of public transit buses, which will benefit underserved customers that rely on transit services and are more exposed to the emissions from diesel transit buses.

The ETS rate is a two-period TOU rate with a 12-hour off-peak period (6 p.m.-6 a.m.) that aligns with typical transit fleet depot charging patterns. The rate removes the demand charge, while retaining a small local facility demand charge to incentivize managed charging. Transit customers must separately meter their EV charging station to participate in the rate and all rate riders and surcharges will apply. Customers will work with their Evergy account manager to determine eligibility and enroll in the rate.

The ETS rate was developed to be revenue neutral with a commercial customer with similar annual consumption on the Large General Service (LGS) rate schedule. The ETS customer and facility charges are equal to the charges in LGS rate schedule. The ETS rate does not include a demand charge as Evergy will not incur any incremental generation and transmission capacity costs to serve these loads. The energy charges were determined by setting the off-peak energy charge equivalent to the third block of the LGS rate which typically represents "third shift" usage. This off-peak energy charge is relatively low but still exceeds Evergy's marginal energy cost. The on-peak energy charge was calculated such that the combination of customer, facility, on-peak, and off-peak energy charges is revenue neutral when compared to a LGS customer with similar annual consumption and the average LGS customer load profile. In this way the rate design mirrors many features of existing LGS rate, while still meeting the anticipated needs of transit agencies for BEB charging.

In addition to an overall reduction in the cost of operations, most transit agencies expect fleet electrification to provide a reduction in their fleet's carbon emissions. Evergy has included a Carbon Free Energy Option in the ETS tariff for transit agencies that want their fleet's EV charging to be carbon free. Under this option, Evergy will procure renewable energy credits (REC) to offset energy provided from non-carbon free sources.

Evergy anticipates that no customers will immediately be served on the ETS rate and only a nominal amount of consumption is expected to be served pursuant to the rate in the near term. Therefore, any revenue impacts of this new offering will be negligible and will be less than if the load was served under a standard commercial rate. Evergy's objective is to establish the ETS rate as an incremental offering to meet the anticipated future transit needs of customers.





The ETS rate will encourage customers to shift EV charging to off-peak times while better aligning the cost of charging electric transit vehicles with the cost causation from the grid. The rate offers customers potentially lower and more predictable fuel costs for their EV transit fleets, which will help transit agencies justify an electric fleet conversion. The rate will also allow Evergy to better understand BEB charging patterns, which will enable further load analysis at a time when transit fleet electrification is expected to grow. The TOU rate also mitigates adverse grid impacts from new EV charging load, while increasing grid utilization at off-peak periods. Over time, this will have the effect of creating downward pressure on rates for all customers.

Evergy developed the ETS rate both in response to customer demand today and in anticipation of electrified transit market growth. Prior to Evergy Kansas Central's 2018 rate case, the Topeka Metro Transit Authority (TMTA) expressed its desire to purchase BEBs to diversify its fuel sources for its fleet. <sup>81</sup> TMTA sought a special electric rate to lower its electric fuel costs and improve the cost benefit analysis for electrification of its fleet. Evergy introduced in Kansas Central a new ETS tariff in the 2018 rate case that was designed to accommodate the unique charging pattern of transit fleets where the majority of charging would occur at night when parked at the depot. The current Kansas Central ETS tariff has no demand charge with the TOU energy charge.

Wichita Transit was the first transit agency to take service under the ETS tariff receiving their first buses in December 2019. Transit agencies in Topeka and Lawrence have also begun the conversion of their fleets. This clearly illustrates that, with a tariff that reflects the unique charging patterns of BEBs, electric transit fleets can be cost competitive with conventional fleets.

KCATA approached Evergy Metro with a similar request. KCATA's bus electrification analysis showed the small general service rate to be uncompetitive with their existing fleet. KCATA has purchased two electric buses to evaluate but requires a rate that will substantially reduce the overall electric fuel costs before they can move forward with electrifying their fleet.

Refer to Appendix A for a summary of the pilot rate and Appendix B for the proposed ETS tariffs.

### 4.5 Business EV Charging Service Rate

Evergy proposes a new Business EV Charging Service (BEVCS) pilot rate option for commercial customers to increase EV adoption, meet workplace employee and fleet EV charging needs, support public EVSP networks, and maximize grid benefits of EV charging load at commercial locations. Any commercial customer with an EV charging station is eligible for this rate. While the rate was designed using actual costs and charging patterns at workplace and fleet charging sites, the new rate would be suitable for any commercial EVSP including highway corridors, multi-family dwellings, and other public destinations.

The proposed BEVCS rate aligns with Evergy's equity commitment by directly supporting the electrification of commercial customer vehicles and reducing the cost of commercial EV charging to benefit underserved communities. Additional benefits of this rate for commercial customers include:

Lower TCO for public fleets in a position to serve all customers, which will reduce the
cost of providing public services through school buses, municipal service fleets,
paratransit, rural transit, and public assistance vehicles;

<sup>81</sup> See KCC Case No. 18-WSEE-328-RTS (Westar/EKC).





- Lower TCO for commercial EV fleets, which will indirectly lower the cost of goods and services for all customers; and
- Affordable commercial charging, which will benefit all customers who charge away from home.

Commercial rates, which typically include demand charges, have been identified as significant financial obstacles for EVSPs and customers looking to electrify their fleets. DCFCs, which can draw large amounts of power to quickly charge vehicles, are especially susceptible to the impacts of high demand charges when utilization is low. The combination of high power and extremely low load factor is typical for commercial and industrial use cases and can subject fast charging stations to significant demand-based charges. Without substantial utilization and sales, commercial rates with relatively high fixed costs and demand charges inhibit the ability of charging stations to earn profits or fleets to be electrified economically.<sup>82</sup>

The BEVCS tariff is a TOU rate with three time periods designed to address commercial rate challenges for EVSPs and encourage workplace and fleet charging during off-peak times when system costs and grid utilization are lower. The BEVCS rate eliminates the demand charge while retaining a facility demand charge in order to incentivize managed charging. Customers must separately meter their EV charging station to participate in the rate and all rate riders and surcharges will apply. While commercial rebate recipients are not required to enroll in the BEVCS rate, these two TE portfolio components are complementary and will allow customers the flexibility to manage their charging operations according to their unique use case.

The BEVCS rate was developed to be revenue neutral for a commercial customer with similar annual consumption on the LGS rate schedule. The BEVCS customer and facility charges are equal to the charges in the LGS rate schedule. The BEVCS rate does not include a demand charge and will recover these costs in the energy charges. The energy charges were determined by setting the off-peak energy charge equivalent to the third block of the LGS rate which typically represents "third shift" usage. This off-peak energy charge is relatively low but still exceeds Evergy's marginal energy cost. Evergy then calculated the on-peak and off-peak energy charges such that the combination of customer, facility, on-peak, and off-peak energy charges are revenue neutral when compared to a LGS customer with similar annual consumption and the average LGS customer load profile. In this way, the rate design mirrors many features of the existing LGS rate, while still meeting the anticipated needs of commercial fleets and EVSPs.

In addition to an overall reduction in the cost of operations, many commercial fleet operators expect fleet electrification to provide a reduction in their fleet's carbon emissions. Evergy has included a Carbon Free Energy Option in the BEVCS tariff for customers that want their fleet's EV charging to be carbon free. Under this option, Evergy will procure RECs to offset energy provided from non-carbon free sources.

Evergy anticipates that few customers will immediately be served on the rate and only a nominal amount of consumption is expected to be served pursuant to the rate in the near term. Therefore, any revenue impacts of this new offering will be negligible and will likely be less than if the load was served under a standard commercial rate. Evergy's objective is to establish the rate as an incremental offering to meet the anticipated future TE needs of customers.

<sup>&</sup>lt;sup>82</sup> NARUC, "Electric Vehicles: Key Trends, Issues, and Considerations for State Regulators," October 2019. Available at: <a href="https://pubs.naruc.org/pub/32857459-0005-B8C5-95C6-1920829CABFE">https://pubs.naruc.org/pub/32857459-0005-B8C5-95C6-1920829CABFE</a>.





The BEVCS rate will encourage customers to shift EV charging to off-peak times while better aligning the cost of charging EV with the cost causation from the grid. The rate offers customers potentially lower and more predictable fuel costs, which will help customers maximize operational savings of EVs. The rate will also allow Evergy to better understand where EV charging is occurring on the system, which will enable further load analysis to support grid management efforts at a time when EV adoption is expected to grow. The TOU rate mitigates adverse grid impacts from new EV charging load, while increasing grid utilization at off-peak periods.

Refer to Appendix A for a summary of the pilot rate and Appendix B for the proposed tariff sheets.

### 4.6 Customer Education and Program Administration

Evergy proposes a separate component to conduct outreach and customer engagement related to this portfolio request.. Given the significant benefits that EV adoption will bring to all customers, Evergy has a responsibility to help stimulate the EV market and inform customers about those benefits and available incentives, as well as educate customers about managing charging to save money and reduce the potential for negative grid impacts. As stated in the MPSC Staff Report on potential models for facilitating EV charging station installation, a key theme of the process was that "enhanced customer education is a must." Evergy's program administration activities will include rebate intake and processing, customer care, and overall program management and coordination.

This portfolio component is aligned to Evergy's equity commitment by ensuring transparency and lessening the barrier for customers to access accurate information about EV benefits and offerings in order to make informed decisions about EV purchases and charger usage. Furthermore, a focus on customer education is considered a best practice among utilities pursuing TE programs and is viewed favorably by other commissions. According to Atlas Public Policy, education components of utility TE filings have been met with an 83% approval rate. 84

The program will offer customer education to support EV adoption and encourage participation in Evergy's program offerings. This will ensure that customers have the latest information regarding Evergy's EV rebates, tariffs, as well as the benefits of EVs, electric fuel costs, and charging station locations. Evergy will expand its current role of "energy advisor" into the TE space by offering technical assistance to help customers navigate EV-related decisions and to maximize the benefits of EV adoption. For example, Evergy will partner with transit and fleet customers to understand charging needs, evaluate existing capacity, and determine whether new infrastructure is needed to support their projects.

Evergy will use several methods to notify and educate developers about the residential developer rebate availability and benefits. For example, Evergy may create educational materials for developers, certified electricians, and related trade associations to support education about rebate availability. Evergy's customer education and outreach activities will ensure the eventual homeowners are informed of the intended use of the outlet and are

<sup>&</sup>lt;sup>84</sup> Atlas Public Policy, EV Hub, "Utility Filings Dashboard," accessed January 4, 2021. Available at: <a href="https://www.atlasevhub.com/materials/electric-utility-filings/">https://www.atlasevhub.com/materials/electric-utility-filings/</a>.



<sup>&</sup>lt;sup>83</sup> MPSC, "File No. EW-2019-0229, Staff Report," Filed September 30, 2019. Available at: <a href="https://efis.psc.mo.gov/mpsc/commoncomponents/view\_itemno\_details.asp?caseno=EW-2019-0229&attach\_id=2020004866">https://efis.psc.mo.gov/mpsc/commoncomponents/view\_itemno\_details.asp?caseno=EW-2019-0229&attach\_id=2020004866</a>.



supported in purchasing an L2 EV charger (if desired) and/or participating in available TOU rates and incentives.

Evergy will consider among its awareness-building customer education efforts using communication channels such as Evergy's website, social media, billing messages, and workshops to communicate the benefits of EVs. Evergy may also create materials and resources to support customer participation in the TE portfolio programs, including a participant guide, self-guided tools, and access to technical assistance from program staff to help commercial customers assess and implement their EV adoption and charging infrastructure plans.

Evergy's activities will be informed by the knowledge that potential EV customers typically traverse various stages along the journey to EV car buying and each of these stages requires a different level of education and targeted resources:<sup>85</sup>

- **Pre-purchase** customers need general education to build awareness of EVs.
- **Purchase** customers are shopping for a new car and need specific information about EV makes, models, incentives, and charging options to make a purchase decision.
- Early ownership once a customer has purchased a vehicle, they need support to change behaviors including planning their charging, accessing rebates or tariffs, and navigating other new experiences.
- **Continued ownership** customers become comfortable with their EV and convert to EV enthusiasts.

Refer to Appendix A for a component summary, including the proposed budget.

### 4.7 Regulatory Considerations

### 4.7.1 Implementation and Reporting

Evergy proposes to administer the new pilot rebate programs over a five-year period, beginning in the first quarter of 2022 and concluding in the first quarter of 2027. Evergy anticipates a three-month ramp-up period in 2021 to establish key processes, contracts, and operations prior to launching the pilot programs.

Evergy proposes to voluntarily record and report to the Commission quantitative and qualitative measures of the new TE programs' status. Key performance indicators may include, but are not limited to, program participation and enrollment, customer and site types, EV charging installations to date, rebates paid, and customer satisfaction. Evergy believes that tracking and reporting is valuable for several reasons. Given that EV and charging technologies and services are relatively new for both Evergy and customers, regularly measuring and reporting on the outcomes of pilot program implementation will be important to help improve and adapt TE program offerings in the future. Reporting on Evergy's experience is also valuable for stakeholders and other utilities that are pursuing TE efforts. Sharing best practices and lessons learned from Evergy's TE program implementation will be a valuable contribution to the broader industry. Furthermore, program reporting is considered a best practice among utilities pursuing TE programs.

<sup>&</sup>lt;sup>85</sup> ESource, "Electrification Research Project: EV Marketing Assessment Debrief," January 7, 2020. Available at: <a href="https://docs.google.com/presentation/d/18Gihsm3-gD8illOmAPNJQRG8opAhe3dE/edit#slide=id.p1">https://docs.google.com/presentation/d/18Gihsm3-gD8illOmAPNJQRG8opAhe3dE/edit#slide=id.p1</a>.





### 4.7.2 Cost Recovery

Evergy requests that the Commission authorize the Company to use a regulatory asset tracking mechanism to track and defer the pilot program costs which include rebate incentives and certain associated customer education and administrative costs identified in Table 5 above. This regulatory asset tracking mechanism will provide the Company the ability to track and defer program costs to be recovered in the Company's cost of service in future rate cases. Evergy will not be able to recover the costs of the pilot programs contemplated in this filing from program inception through the Company's next general rate case and between future rate cases without the requested regulatory asset tracking mechanism.

Evergy is seeking in this proceeding the ability to track and defer program costs for recovery of prudently incurred program costs in future rate cases through expense amortization over a period of five years, which is equivalent to the length of the proposed pilot programs. Evergy will not seek rate base treatment of the program costs that will be included in the regulatory asset tracking mechanism for the pilot programs identified in Table 5. Evergy will provide the capital to fund the pilot programs from program inception and between rate cases and proposes to be compensated for the capital carrying costs of doing so by retaining any additional revenues the program will produce until rates are reset in subsequent rate cases. The Commission has previously found that such a proposal is in the public interest to authorize a deferral accounting mechanism or regulatory asset tracker mechanism. Such a proposal aligns the interests of the Company and its customers because the Company has no incentive to pay program rebates to charging station owners unless the resulting charging stations will create more widespread EV adoption and, in turn, produce incremental electricity sales.<sup>86</sup>

This Commission previously found that this approach also benefits ratepayers because, by tracking and deferring the program costs associated with rebate incentives and educational and administrative costs, it serves to "sync up" the costs of the program with the benefits or revenues of the added load and provides "a smoother pattern of rate impacts to" ratepayers.<sup>87</sup>

Specifically, Evergy requests the Commission authorize it to defer pilot program costs associated with rebate incentives and customer education and program administrative costs into a regulatory asset from the inception of the program until the true-up period in the Company's next general rate case to then ultimately recover prudently incurred costs for inclusion in cost of service in the Company's next general rate case. The Company proposes the pilot program costs be amortized into cost of service through an amortization period of five years. For such pilot program costs that continue past the true-up date in the Company's next general rate case, the regulatory asset tracking mechanism will continue to defer program costs for the five-year term of the pilot programs and be included in the Company's cost of service through amortizations in future rate cases. Absent Commission authority to track pilot program costs through a regulatory asset tracking mechanism, the Company is unlikely to have the ability to recover the Company funded program costs. The Company acknowledges that deferred pilot program costs will be subject to prudence review.

Evergy requests that the Commission find that the limited and targeted CCN expansion plans Evergy has announced in this filing are prudent from a decisional perspective although the

MPSC, "File No. ET-2018-0132, Report and Order," p. 26, Issue Date: February 6, 2019. Available at: <a href="https://www.efis.psc.mo.gov/mpsc/commoncomponents/view itemno details.asp?caseno=ET-2018-0132&attach\_id=2019011427">https://www.efis.psc.mo.gov/mpsc/commoncomponents/view itemno details.asp?caseno=ET-2018-0132&attach\_id=2019011427</a>.



<sup>&</sup>lt;sup>86</sup> MPSC, "File No. ET-2018-0132, Report and Order," p. 29, Issue Date: February 6, 2019. Available at: <a href="https://www.efis.psc.mo.gov/mpsc/commoncomponents/view\_itemno\_details.asp?caseno=ET-2018-0132&attach\_id=2019011427">https://www.efis.psc.mo.gov/mpsc/commoncomponents/view\_itemno\_details.asp?caseno=ET-2018-0132&attach\_id=2019011427</a>.



Company is not seeking any regulatory asset tracking mechanism treatment for the expansion of additional CCN deployments as part of this filing. Evergy will request recovery of prudently incurred O&M expenses as well as rate base treatment of prudently incurred capital spend associated with the CCN deployments as part of a future general rate case consistent with other capital investments made by the Company and the Commission's decisional prudence determination in this proceeding.

### 4.7.3 Applicable Request for Variances

Evergy requests a variance of subsections 4 CSR 240-14.020(1)(B), (1)(D), and (1)(E) only as those subsections are applied to the pilot programs as described in any approved compliance tariffs resulting from this case.

Under the proposed pilot programs, Evergy will offer incentives for the installation and use of equipment. Therefore, without a variance from the rule, Evergy would be in violation of 4 CSR 240-14.020(1)(B) and (1)(D). Additionally, the Commission noted in Case No. ET-2018-0132 that under a strict reading of the rule, these incentives may provide "free, or less than cost or value, wiring, piping, appliances or equipment" in violation of 4 CSR 240-14.020(1)(E).

Good cause exists to grant Evergy these variance requests because the proposed TE portfolio will (a) provide benefits to both Evergy and its customers, both from the standpoint of lower overall rates, more efficient utilization of the electric grid, and reduced emissions in the areas where those customers work and live; and (b) not negatively affecting either the Company's customers who are not participants in the program or regulated alternative fuel suppliers competing in the Company's service territory.

Evergy requests a variance from subsections 4 CSR 4240-14.020(1)(B), (1)(D), and (1)(E), which provide:

- (1) No public utility shall offer or grant any of the following promotional practices for the purposes of inducing any person to select and use the service or use additional service of the utility:
  - (B) The furnishing of consideration to any architect, builder, engineer, subdivider, developer or other person for work done or to be done on property not owned or otherwise possessed by the utility or its affiliate, except for studies to determine comparative capital costs and expenses to show the desirability or feasibility of selecting one (1) form of energy over another...
  - (D) The furnishing of consideration to any dealer, architect, building, engineer, subdivider, developer or other person for the sale, installation or use of appliances or equipment...
  - (E) The provision of free, or less than cost value, wiring, piping, appliances or equipment to any other person...

### 4.7.4 Stakeholder Process

Throughout the development of this filing, Evergy conducted several stakeholder meetings with Staff and other interested parties. The valuable feedback Evergy collected through these meetings helped to inform the proposed design and ensure balance in the approach to addressing stakeholder priorities while meeting the needs of the EV market. In addition, customers and other stakeholders across the TE landscape provided letters that speak to their unique expertise on electrification, interest in EVs, and support for this TE portfolio filing. Refer to Appendix F for Letters of Support.





### 4.8 Clean Charge Network Expansion

In addition to the new pilot programs and rates described above, Evergy seeks to increase the cap to expand the CCN in Missouri to continue meeting the market demand for EV charging aligned to expected EV adoption growth. As stated in the Non-Unanimous Partial Stipulation and Agreement, which was approved by the Commission, Evergy agreed not to expand beyond the current CCN caps without Commission approval. 88 Evergy intends to stimulate and meet interim market demand in the absence of adequate charging service from third-party EVSPs. The CCN cap increase will give Evergy the flexibility to respond to emerging gaps in the Missouri market. For this reason, the CCN expansion complements the commercial rebate offering and will ensure that all charging use cases are well-supported through a combination of these proposed program elements.

The CCN expansion will allow Evergy to continue to collect and analyze charger utilization data for various use cases, better understand where EV charging is occurring on the system, and enable further load analysis to support grid management activities. Evergy will build upon its award-winning customer outreach approach to spread awareness of the CCN, maintain up-to-date information about EV model availability, and hold events to engage customers.<sup>89</sup>

The proposed CCN expansion is aligned with Evergy's equity commitment by maintaining a focus on filling gaps in the market and serving underserved communities. Site selection for new CCN stations will prioritize commercial locations in underserved communities, secondary and tertiary highway corridors, streetlight charging, and designated charging to support rideshare and TNC use cases. Evergy will use existing CCN data and experience to identify suitable locations to support these use cases.

Table 7 summarizes Evergy's request for each jurisdiction regarding the revised cap compared to the current cap, and also states the estimated spending plan to install new CCN stations based on the current identified need listed in the table.

Identified Requested Jurisdiction **Current Cap Spending Plan** Revised Cap Need MO METRO 400 450 500 \$1.2M 250 275 300 \$1.6M MO WEST **TOTAL MO** 650 725 800 \$2.8M

**Table 7:** CCN Cap Increase Summary

The redlined copies of Schedule CCN are included in Appendix B.

<sup>&</sup>lt;sup>89</sup> See Appendix E for additional details on Evergy's experience with the CCN.



<sup>88</sup> MPSC, "Non-Unanimous Partial Stipulation and Agreement," Case Nos. ER-2018-0145 and ER-2018-0146.



### 4.8.1 Highway Corridors

Creating a sufficient charging network decreases "range anxiety" by giving consumers the confidence they can safely reach their intended destination using an EV and be able to find a charger if needed. Range anxiety is still considered a significant barrier to increased EV adoption and is a concern that can be magnified when traveling longer distances on highways. 90,91 Fast charging hubs along highway corridors enable long distance and inter-city travel for EV drivers. Evergy proposes to expand the CCN to secondary and tertiary highway corridor locations within the service territory by providing DCFCs at strategic locations near highway exits. Currently, DCFC infrastructure is nascent in Evergy's territory. The addition of DCFC to highway corridors supports community-based fast charging for time-sensitive EV drivers while bolstering confidence for Evergy customers with real or perceived range anxiety to adopt an EV. This expansion will allow Evergy to better meet an interim market need in the absence of adequate charging services from third-party EVSPs that may seek more profitable locations.

Evergy's active participation in the Missouri EV Collaborative will enable continuity with statewide corridor infrastructure development activities. <sup>92</sup> In addition, through the Midwest Memorandum of Cooperation, Evergy has partnered with other utilities to create a multi-state EV charging network along major Midwest travel corridors by the end of 2022. <sup>93</sup> This commitment is consistent with Evergy's TE program priority to fill gaps in underserved areas, particularly along highway corridors to ensure that EVs operating across Evergy's territory can complete long-range trips with minimal range anxiety.

### 4.8.2 Streetlights

Evergy is partnering with the Metropolitan Energy Center and the City of Kansas City, Missouri to pilot streetlight charging installations in the city's right of way. The U.S. Department of Energy awarded a grant to demonstrate and test the benefits of curbside charging for EVs utilizing streetlight infrastructure. This is a collaborative effort to identify and evaluate the benefits and impacts of streetlight charging and use these findings to streamline future efforts to support more EV drivers, particularly in underserved areas such as densely populated residential areas without off-street parking or where charging access is not readily available (e.g., multi-family residents). Additional project partners include NREL, EVNoire, Black and McDonald, LilyPad EV, the Missouri University of Science and Technology, and other local community organizations.<sup>94</sup>

<sup>&</sup>lt;sup>94</sup> KCP&L, "Ahead of the Charge: How KCP&L Helped Transform Kansas City into an EV Mecca," 2018. Available at: https://cleanchargenetwork.com/wp-content/uploads/2018/10/CCN-White-Paper.pdf.



<sup>&</sup>lt;sup>90</sup> NREL, "Plug-in Electric Vehicle Showcases: Consumer Experience and Acceptance," July 2020. Available at: <a href="https://afdc.energy.gov/files/u/publication/pev">https://afdc.energy.gov/files/u/publication/pev</a> showcases consumer experience acceptance.pdf.

<sup>&</sup>lt;sup>91</sup> MPSC, "File No. ET-2018-0132, Report and Order," p. 22. Issue Date: February 6, 2019. Available at: <a href="https://www.efis.psc.mo.gov/mpsc/commoncomponents/view">https://www.efis.psc.mo.gov/mpsc/commoncomponents/view</a> itemno details.asp?caseno=ET-2018-0132&attach id=2019011427.

<sup>&</sup>lt;sup>92</sup> The Missouri EV Collaborative is a voluntary working group comprised of utilities and other organizations focused on the topic of EV charging infrastructure.

<sup>&</sup>lt;sup>93</sup> PR Newswire, "Midwest Energy Companies Pledge to Build Nation's Largest Interstate EV Charging Network, Enabling Clean Transportation." Available at: <a href="https://www.prnewswire.com/news-releases/midwest-energy-companies-pledge-to-build-nations-largest-interstate-electric-vehicle-charging-network-enabling-clean-transportation-301135689.html.</a>



Because CCN stations are recognized among EV drivers, as well the CCN's established payment collection and O&M processes, Evergy was asked to participate in the project and take ownership of the assets. Evergy accepted this role prior to a cap being established and has not taken ownership of stations, pending Commission approval of the cap increase. Evergy is funding the cost of the make-ready infrastructure and the installation while the cost of the EV charging equipment is being provided through the grant thus reducing the overall capital costs for the new CCN assets. The spending plan in Table 7 includes only the estimated costs associated with the make-ready and station installation.

### 4.8.3 Transportation Network Companies

Rideshare and TNC services increasingly provide critical mobility solutions for underserved customers and individuals with limited access to owning or operating their own vehicles due to the high cost of private car ownership, impairments, or other mobility barriers. Evergy proposes to pilot DCFC infrastructure that can be used by electric rideshare programs, providing the benefits of EVs to customers who may not own a personal vehicle. Evergy will work with stakeholders and communities to identify strategic locations that enable the use of EVs for ridesharing and promote further adoption of EVs among TNC drivers. This aligns with Evergy's equity commitment by removing mobility barriers and supporting affordable, accessible, and suitable EV options which will benefit underserved customers who may depend on shared transportation services.





# **Appendix A. Detailed Program Descriptions**

Residential Custom	er EV Outlet Rebate
Objective	The rebate will reduce the costs associated with enabling Level 2 EV charging installation at home, which provides customers with the ability to charge EVs in less time using a more energy-efficient charger (compared to Level 1). L2 charging enables EVs to charge sufficiently in the overnight hours (off peak) more effectively than using L1.
Target Market	Residential customers, primarily single-family homes
Description & Eligibility	The rebate incentivizes the installation of a 240V outlet to enable L2 EV charging. Customers will apply for a rebate after the qualified equipment has been installed and must provide proof of EV registration. Residential customers are limited to one rebate per residence. The customer applying for the rebate must be the Evergy account holder and have the authority to install the outlet.
Implementation Strategy	Customers will complete an online application form and upload the necessary documentation, which will include dated installation receipts provided by a certified electrician and proof of EV registration at the same address. The applicant must agree to participate in Evergy surveys related to their experience with the rebate, driving an EV, interest in TOU rate enrollment, etc.
Risk Management	Evergy will require that customers provide documentation to prove that an EV is registered (i.e., has been purchased or leased) at the installation address, no later than six months from the outlet installation date. Customers will not receive the rebate until documentation has been approved.
Measures & Incentives	Measure: Dedicated 240V, (40A or greater) circuit, including NEMA 14-50 outlet Incentive: 50% of the installation costs up to \$500/outlet
Estimated Participation	Estimated rebates by jurisdiction are as follows:  MO Metro: 1300  MO West: 700  MO Total: 2000  These estimates are based on the assumption that 90% of EVs are
	driven by single-family home dwellers, 60% of those homes able to upgrade, and 20% of those new EV purchasers (per EPRI's medium EV adoption projection) will install a 240V outlet to facilitate EV charging.
Estimated Program Budget	MO Metro: \$650,000 MO West: \$350,000 <b>MO Total: \$1M</b>
	The program budget estimates are based on the assumptions and participation rates noted above.  Note: Customer education and program administration budgets are outlined separately.



Residential Develo	per EV Outlet Rebate
Objective	The rebate will reduce the costs associated with enabling L2 EV charging at home, which provides customers with the ability to charge EVs faster and more efficiently than L1 charging. By targeting new homes, Evergy will help to ensure homes are pre-wired for EV charging during construction, which will save costly upgrades for homeowners later. The program also seeks to enhance relationships with home developers and educate builders about the benefits of EV-ready construction.
Target Market	Developers of residential dwellings, primarily single-family homes
Description & Eligibility	The rebate incentivizes the installation of a 240V outlet in a location suitable to facilitate L2 EV charging. Developers will apply for a rebate after a qualified residence has been constructed with the outlet installed. Program participants are limited to one rebate per residence. Third-party vendors or EV charging providers are not eligible.
Implementation Strategy	Developers will complete an online application form and upload the necessary documentation, which will include the address at which the installation occurred.
Risk Management	Customer education and outreach activities will aim to inform eventual homeowners of the intent of the 240V outlet and are supported in next steps, such as purchasing an EV charger (if desired). Through Evergy's education activities, new homeowners will receive information about the benefits of charging with L2 and optional TOU rates.
Measures & Incentives	Measure: Dedicated 240V, (40A or greater) circuit, including NEMA 14-50 outlet Incentive: \$250 for one outlet installed per home
Estimated Participation	Estimated rebates by jurisdiction are as follows:  MO Metro: 125  MO West: 225  MO Total: 350  These estimates are based on the assumption that 2% of new homes (calculated from historical building permit statistics) will be EV-ready.
Estimated Program Budget	MO Metro: \$31,250 MO West: \$56,250 MO Total: \$87,500  The program budget estimates are based on the assumptions and participation rates noted above. Note: Customer education and program administration budgets are outlined separately.





Commercial EV Ch	narger Rebate
Objective	The rebates will reduce the costs associated with EV charging installations at a variety of locations (highway, public, workplace, fleet, and multi-family) by providing a rebate toward the make-ready infrastructure and equipment costs. The program will also allow Evergy to better understand where EV charging is occurring on the system, which will enable further load analysis and customer targeting. The program design is intended to be future-looking and incentivize smart, network-capable chargers to enable controllable load management regardless of what type of L2 or DCFC charger is installed.
Target Market	Commercial customers: highway corridors, other public destinations, workplaces, fleets, multi-family dwellings
Description & Eligibility	The rebate incentivizes the installation of Level 2 and DCFC at commercial locations. Customers will apply for a rebate after qualified equipment has been installed. Commercial customers are eligible for rebates associated with varying numbers of L2 and DCFC ports per premise. Leased charging stations are eligible with proof that the customer has executed an agreement for no less than five years.
Implementation Strategy	Evergy will issue an RFI to develop a list of qualified L2 and DCFC chargers meeting the technical specifications (e.g., networked, ENERGY STAR certified L2, safety certification). Evergy will periodically accept submittals from other vendors and update the qualified equipment list for those suppliers that meet the qualifications. Customers will complete an online pre-approval form, prompting Evergy to evaluate individual applications based on needs/priorities, existing infrastructure, and other factors. If pre-approved, customers will complete the rebate application forms and upload the necessary documentation, which will include dated EV charger installation receipts and proof of charger operation at the same address, to receive the rebate. Rebates must be claimed within six months of date of installation. Customers must provide Evergy with access to usage/utilization data, install stations in dedicated EV parking spaces, and agree to future demand response capabilities.
Risk Management	Evergy will require that customers provide documentation to prove that chargers have been installed within six months to receive the rebate and must provide documentation annually to demonstrate that EV chargers are operational for five years following the installation.
Measures & Incentives	Measure: Rebate support for installed customer infrastructure costs and qualified EVSE Incentive: Rebate of \$2500 per port for L2 and \$20,000 per unit for DCFC, capped at between \$25,000-\$65,000 per premise (depending on site type)





Commercial EV Ch	arger Rebate
Estimated Program Budget	Estimated rebate budgets by jurisdiction, based on a projected needs assessment, are as follows:  MO Metro: \$6.5M  MO West: \$3.5M  MO Total: \$10M  Note: Customer education and program administration budgets are outlined separately.
Estimated Rebated Charging Ports	The estimated number of charging ports to be installed with the estimated rebate budgets are as follows:  MO Metro: 840 L2, 220 DCFC  MO West: 520 L2, 110 DCFC  MO Total: 1360 L2, 330 DCFC  The ports estimates assume each receives the maximum incentive allowed.





Electric Transit Se	Electric Transit Service (ETS) Rate			
Objective	The ETS rate will encourage customers to shift EV charging to off-peak times while better aligning the cost of charging electric transit vehicles with the cost causation from the grid. The rate offers customers potentially lower and more predictable fuel costs for their electrified transit fleets, which will help transit agencies justify an electric fleet conversion. The rate will also allow Evergy to better understand where EV charging is occurring on the system, which will enable further load analysis and customer targeting at a time when transit fleet electrification is expected to grow. Additionally, the rate mitigates adverse grid impacts from EV charging, increases grid utilization, and creates downward pressure on rates.			
Target Market	Public transit fleets			
Description & Eligibility	The ETS tariff is a TOU rate with a 12-hour peak that aligns with most fleet depot charging patterns. The rate does not include a demand charge but does include a facility demand charge in order to incentivize managed charging. Customers must separately meter their EVSE to participate in the tariff.			
Implementation Strategy	Evergy will conduct targeted outreach to eligible transit customers to engage in rate-specific consultation and make the customer aware of other incentives including the commercial charging infrastructure rebate. Customers will work with their Evergy account manager or the Business Solutions Call Center to determine eligibility and enroll in the rate.			
Risk Management	Evergy seeks to offer technical assistance to help the customer navigate the rate selection process in addition to fleet and infrastructure planning.			
Estimated Participation	Participation is limited to transit customers and is expected to be low, particularly in initial years of rate availability.			
Estimated Budget	Customer education and administration budgets are outlined separately.			





	g Service (BEVCS) Rate
Objective	The BEVCS rate will encourage customers to shift EV charging to off-peak times while better aligning the cost of charging EV with
	the cost causation from the grid. The rate offers customers
	potentially lower and more predictable fuel costs, which will help
	customers maximize operational savings of EVs. The rate will also
	allow Evergy to better understand where EV charging is occurring
	on the system, which will enable further load analysis and
	customer targeting at a time when EV adoption is expected to
	grow. Additionally, the rate mitigates adverse grid impacts from EV
	charging, increases grid utilization, and creates downward
	pressure on rates.
Target Market	Commercial customers
Description &	The BEVCS tariff is a TOU rate with three peak periods designed
Eligibility	to align with actual costs and time periods for workplace and fleet
	charging. The rate does not include a demand charge but does include a facility demand charge in order to incentivize managed
	charging. Customers must separately meter their EVSE to
	participate in the tariff.
Implementation	Evergy will conduct targeted outreach to eligible commercial
Strategy	customers to engage in rate-specific consultation and make the
	customer aware of other incentives including the commercial
	charging infrastructure rebate. Customers will work with their
	Evergy account manager or the Business Solutions Call Center to
	determine eligibility and participate in the rate.
Risk Management	Evergy seeks to offer technical assistance to help the customer
	navigate the rate selection process in addition to fleet and
Estimated	infrastructure planning.  Participation is limited to commercial customers with electrified
Participation	fleets and is expected to be low, particularly in initial years of rate
	availability.
Estimated Budget	Customer education and administration budgets are outlined
	separately.





<b>Customer Education and Progra</b>	am Administration	
Objective	The proposed portfolio will include customer education, outreach, and support to encourage EV adoption and participation in Evergy's TE programs. This component will ensure that customers have the latest information regarding Evergy's EV rebates and rates, as well as the benefits of EVs. Evergy will offer technical assistance to help customers navigate EV-related decisions and to maximize the benefits of EV adoption.	
Target Market	Customer education and outreach efforts will target all Evergy customers and TE program participants (rebate recipients, fleets, rate enrollees, etc.)	
Description – Customer Education & Outreach	<ul> <li>Evergy intends to include, at a minimum, the following functions:         <ul> <li>Internal staff training focused on customer-facing roles</li> <li>Material/collateral development and production</li> <li>Website content specific to new programs</li> <li>Customer education and outreach related to new programs</li> <li>Technical assistance to support infrastructure planning and rate assessment</li> </ul> </li> </ul>	
Description – Program Administration	<ul> <li>Evergy intends to include the following functions:</li> <li>Rebate application set-up, intake, and processing (including customer care)</li> <li>Data collection, including customer surveys</li> <li>Annual reporting</li> <li>Overall program management and coordination</li> </ul>	
Estimated Budget	Estimated as 15% of the total five-year pilot program budget, totaling: MO Metro: \$1.1M MO West: \$586,000 MO Total: \$1.6M	





### **Appendix B. Program Tariff Sheets**

### Missouri Metro

- Transportation Electrification Program Rebates
- Electric Transit Service (ETS) Rate
- Business EV Charging Service (BEVCS) Rate
- Schedule CCN Redlines

### Missouri West

- Transportation Electrification Program Rebates
- Electric Transit Service (ETS) Rate
- Business EV Charging Service (BEVCS) Rate
- Schedule CCN Redlines



## EVERGY METRO, INC. d/b/a EVERGY MISSOURI METRO P.S.C. MO. No. \_\_\_\_\_\_7 Original Sheet No. Canceling P.S.C. MO. No. \_\_\_\_\_7 Sheet No.\_\_\_\_ For Missouri Retail Service Area TRANSPORTATION ELECTRIFICATION PILOT PROGRAM **PURPOSE:** The purpose of the Transportation Electrification Pilot Program (Program) is to stimulate and support the development of infrastructure within the Company's service territory needed to accommodate widespread adoption of electric vehicles (EVs). This will be accomplished by providing targeted incentive offerings intended to overcome market barriers to deploying charging infrastructure in residential and commercial settings. PROGRAM INCENTIVES: The Program is comprised of three incentives: Residential Customer EV Outlet Rebate, Residential Developer EV Outlet Rebate, and • Commercial EV Charger Rebate. **AVAILABILITY:**

Except as otherwise provided in the terms governing a specific incentive, the Program is available to all existing or potential Evergy customers that commit to installing, owning, and operating qualifying EV charging infrastructure and that are not in collections or have an active payment agreement with Company.

### **DEFINITIONS:**

BUILDER – A business entity that constructs residential dwellings.

DEVELOPER – A business entity that develops land through construction of residential dwellings.

DIRECT CURRENT FAST CHARGING (DCFC) – A level of electric vehicle charging that supplies power (50-350 kW) at DC voltage (0-500 or 1,000 V) through CCS Combo and/or CHAdeMO connectors. DCFC is commonly provided by an EVSE with three phase 480 V (AC) input.

ELECTRIC VEHICLE SUPPLY EQUIPMENT (EVSE) – Equipment that communicates with and supplies electric power to the electric vehicle. EVSE is often referred to as the 'charger.' The EVSE may be a permanently mounted device or a plug-connected cord-set provided by the vehicle manufacturer.

ELECTRIC VEHICLE (EV) – The collective term used for battery electric vehicles and plug-in hybrid electric vehicles.

EV SERVICE PROVIDER (EVSP) – A company that produces and operates EV charging networks.

EV OUTLET – A dedicated 240V, 40 amp or greater, circuit, including a NEMA 14-50 outlet intended for Level 2 charging.

ssued:	Effective:
ssued by: Darrin R. Ives, Vice President	1200 Main, Kansas City, MO 64105

### **EVERGY METRO, INC. d/b/a EVERGY MISSOURI METRO P.S.C. MO. No.** 7 Original Sheet No. Canceling P.S.C. MO. No. \_\_\_\_ 7 Sheet No. For Missouri Retail Service Area TRANSPORTATION ELECTRIFICATION PILOT PROGRAM

FLEET – A non-residential site intended to provide vehicle charging service to fleet vehicles of the business that occupies the site, but not to employees or the general public.

HIGHWAY CORRIDOR – A non-residential site intended to provide EV charging service along interstate highways, state highways or other thoroughfares that connect and provide long-distance travel between population centers.

HOME CHARGING – EVSE that is located at a residential dwelling, typically mounted in a garage, intended to provide EV charging service for the homeowner or renter.

LEVEL 2 (L2) – A level of electric vehicle charging that supplies charging power (3.8-19.2 kW) at 208 or 240 V alternating current (AC) through a SAE Standard J1772 connector. L2 charging is commonly accomplished with a permanently mounted EVSE, though some manufacturer-provided cord-sets are 240V compatible.

MAKE-READY INFRASTRUCTURE – Customer-side facilities between the utility meter and EVSE required to install new EV charging equipment.

MULTIFAMILY – A residential development with multiple leased or owned dwelling units intended to provide charging service to tenants and visitors, but not to the general public.

PORT – EVSE cables and connector that connect to the standard charging inlet in a car. When an EVSE has two sets of cables and can charge two EVs simultaneously, it is referred to as a dualport EVSE

PUBLIC – A site that is available to the general public or the customers of an establishment that is open to the general public, including but not limited to government facilities, libraries, parks, retail establishments, and restaurants.

QUALIFIED EVSE – EVSE that meet Evergy requirements and have been approved by Evergy.

SITE – The property owned or occupied by the Customer where the EVSE will be installed.

SITE HOST – The business entity participating in the TE Rebate Program that owns, operates, and maintains the EVSE and the customer of record for Evergy that will be responsible for paying the corresponding electric bill.

WORKPLACE – A non-residential site intended to provide vehicle charging service to employees or visitors of the business that occupies the site, but typically not to the general public.

Issued: Effective: 1200 Main, Kansas City, MO 64105

# P.S.C. MO. No. \_\_\_\_\_\_\_ Original Sheet No.\_\_\_\_\_\_ Canceling P.S.C. MO. No. \_\_\_\_\_\_ Sheet No.\_\_\_\_\_ For Missouri Retail Service Area TRANSPORTATION ELECTRIFICATION PILOT PROGRAM

### TERM:

The Program will begin February 1, 2022, and shall continue for a period of five years, terminating on January 31, 2027. The Company may begin accepting applications prior to February 1, 2022, to the extent that it is able to do so. Applications for incentives under each category will be accepted until the earlier of the date that funding is exhausted for the incentive or January 31, 2027.

### **PROGRAM FUNDING:**

Total Company-supplied budget for the Program shall not exceed \$8.3 million including approximately \$1.1 million allocated for customer education and program administrative expenses but not including funds made available from other sources such as private, federal or state grants or programs. Each incentive is also subject to an individual budget estimated as follows:

Category	<u>Budget</u>
Residential Customer EV Outlet Rebate	\$ 650,000
Residential Developer EV Outlet Rebate	\$ 31,250
Commercial EV Charger Rebate	\$ 6,500,000
Customer Education & Program Administration	\$ 1,078,000
Total	\$ 8.260.000

### **REGULATIONS:**

Subject to Rules and Regulations filed with the State Regulatory Commission.

Issued: Effective:

### **EVERGY METRO, INC. d/b/a EVERGY MISSOURI METRO** P.S.C. MO. No. \_\_\_\_\_\_7 Original Sheet No. Canceling P.S.C. MO. No. \_\_\_\_ 7 Sheet No.\_\_\_\_ For Missouri Retail Service Area TRANSPORTATION ELECTRIFICATION PILOT PROGRAM

### **RESIDENTIAL CUSTOMER EV OUTLET REBATE**

### **PURPOSE:**

The Residential Customer EV Outlet Rebate is designed to enable the residential customer's use of L2 home charging to charge their personal EV. The primary objectives of this rebate are to provide incentives to residential customers to reduce the cost of installing a 240 volt (V) outlet needed to accommodate faster and more energy-efficient L2 charging.

### **AVAILABILITY:**

This incentive is available, while funds remain, to residential customers being served under any residential rate schedule owning or renting an EV.

### **ELIGIBLE MEASURES AND INCENTIVES:**

The Program provides a rebate for the installation of a dedicated 240V, 40 amp or greater, circuit, including a NEMA 14-50 outlet for EV charging.

Residential customers are eligible to receive a rebate for the lesser of 50% of eligible installation costs or \$500 per outlet with a maximum incentive of (1) one per premise.

### **PROGRAM PROVISIONS:**

Customers must request a rebate by submitting an application through the Evergy website (www.evergy.com/). Rebates will be distributed on a first-come basis according to the date of the application. Eligible customers must comply with the application instructions and agree to the Terms and Conditions to receive the rebate. By applying for the rebate, the applicant agrees that the project may be subject to on-site inspections by Evergy. A maximum of one (1) rebate is available per residence.

The rebate will be issued upon completion of the application process, which will require the applicant to provide proof of outlet installation by a certified electrician, costs, and date as well as proof of ownership or lease of an EV registered at the address in which the outlet was installed. Rebates must be claimed within six (6) months of date of installation. Residential customers must agree to participate in Evergy surveys related to their experience with the rebate and other relevant topics.

Issued: Effective: 1200 Main, Kansas City, MO 64105

### **EVERGY METRO, INC. d/b/a EVERGY MISSOURI METRO** P.S.C. MO. No. \_\_\_\_\_\_7 Original Sheet No. Canceling P.S.C. MO. No. \_\_\_\_\_ 7 Sheet No. For Missouri Retail Service Area TRANSPORTATION ELECTRIFICATION PILOT PROGRAM

### RESIDENTIAL DEVELOPER EV OUTLET REBATE

### **PURPOSE:**

The Residential Developer EV Outlet Rebate is designed to enable future residential customer use of L2 home charging to charge their personal EV. The primary objectives of this rebate are to provide incentives to builders and developers to install a EV outlet during construction.

### **AVAILABILITY:**

This incentive is available to builders and developers for new residential construction projects while funds remain.

Third-party EVSE vendors or EVSPs are not eligible to apply for a Residential Developer EV Outlet Rebate.

### **ELIGIBLE MEASURES AND INCENTIVES:**

The Program provides a rebate for the installation of a dedicated 240V, 40 amp or greater, circuit, including a NEMA 14-50 outlet during new residential construction.

Builders and developers are eligible to receive \$250 per outlet with a maximum incentive of (1) per premise.

### **PROGRAM PROVISIONS:**

Builders and developers must request a rebate for a project by submitting an application through the Evergy website (www.evergy.com). Rebates will be distributed on a first-come basis according to the date of the application. Eligible applicants must comply with the application instructions and agree to the Terms and Conditions to receive the rebate. By applying for the rebate, the applicant agrees that the project may be subject to on-site inspections by Evergy. A maximum of one (1) rebate is available per residence.

The rebate will be issued upon completion of the application process, which will require the applicant to provide proof of outlet installation by a certified electrician, costs, and date. Rebates must be claimed within six (6) months of date of installation. Rebate recipients must agree to participate in Evergy surveys related to their experience with the rebate and other relevant topics.

Issued: Effective: 1200 Main, Kansas City, MO 64105

# P.S.C. MO. No. \_\_\_\_\_\_ 7 \_\_\_\_ Original Sheet No.\_\_\_\_\_ Canceling P.S.C. MO. No. \_\_\_\_\_ 7 \_\_\_\_ Sheet No.\_\_\_\_ For Missouri Retail Service Area

### **COMMERCIAL EV CHARGING REBATE**

### **PURPOSE:**

The Commercial EV Charging Rebate is designed to encourage development of EVSE at commercial customer sites. The primary objective of this rebate is to provide incentives to EV charging station site hosts to reduce the cost of make-ready infrastructure and EVSE.

### **AVAILABILITY:**

This incentive is available to commercial customers being served under any commercial rate schedule while funds remain.

### **ELIGIBLE MEASURES AND INCENTIVES:**

The Program provides a rebate to existing or potential commercial customers that commit to installing, owning, and operating qualifying EVSE at highway corridor, public, workplace, fleet, or multifamily sites. Both new construction projects and retrofit projects are eligible to apply.

Qualified L2 EVSE are eligible for a flat rebate of \$2,500 per port. Qualified DCFC EVSE are eligible for a rebate of \$20,000 per unit.

The maximum number of qualified EVSE ports at each site are as follows:

<u>Category</u>	Level 2 Ports	DCFC Units	Maximum per Site
Commercial Highway Corridor	2	2	\$45,000
Commercial Public	6	2	\$55,000
Commercial Workplace or Fleet	10	2 (1)	\$65,000
Commercial Multifamily	10	0	\$25,000

<sup>(1)</sup> Only available where EVSE will serve fleet operations

Notwithstanding the limits on incentives at each individual site, business entities who install at public, workplace, fleet or multifamily locations may not receive total incentives under the program of more than \$500,000.

### **PROGRAM PROVISIONS:**

Evergy will develop and maintain a list of qualified EVSE eligible for rebates and will make the list available on the Evergy website (<a href="www.evergy.com">www.evergy.com</a>). Evergy will also develop and publish criteria for the individual site types: highway corridor, public, workplace, fleet, and multifamily.

Issued:	Effective:

#### **EVERGY METRO, INC. d/b/a EVERGY MISSOURI METRO** P.S.C. MO. No. \_\_\_\_\_\_7 Original Sheet No. Canceling P.S.C. MO. No. \_\_\_\_ 7 Sheet No.\_\_\_\_ For Missouri Retail Service Area TRANSPORTATION ELECTRIFICATION PILOT PROGRAM

# **COMMERCIAL EV CHARGING REBATE**

Customers must request a rebate for a project by submitting an application through the Evergy website (www.evergy.com). Projects must be pre-approved by the Company before the project start date to be eligible for a rebate. Applications will be evaluated based on site suitability and the rebates will be distributed on a first-come basis according to the date of the customer's application. Eligible customers must comply with the application instructions and agree to the Terms and Conditions to receive the rebate. By applying for the rebate, the applicant agrees that the project may be subject to on-site inspections by Evergy.

A business entity with multiple sites may participate by submitting an application for each site. The maximum amount of each rebate will be calculated based on the number of L2 and/or DCFC EVSE installed up to the maximum allowable amount per site.

The rebate will be issued upon completion of the project's final application process, which will require the customer to provide proof of equipment purchase, installation, costs, and dates. Rebates must be claimed within six (6) months of date of installation. Customers must agree to provide the Company access to charger utilization data, install stations in dedicated EV parking spaces, and agree to participate in potential future demand response events, if deemed necessary. Additionally, rebate recipients must agree to participate in Evergy surveys related to their experience with the rebate and other relevant topics.

Payment will be made within sixty (60) days of completion of project and validation of customer's W-9 information.

Issued: Effective: 1200 Main, Kansas City, MO 64105

#### 

#### **AVAILABILTY:**

Electric service is available under this schedule through one (1) meter point on the Company's existing distribution facilities. Single phase or if present at the location, three phase service is available at the secondary voltage of transformation facilities supplied from the Company's distribution system. At the Company's discretion, service may be provided through more than one metering point where it is economical for the Company to do so.

#### **APPLICABILITY:**

To any non-residential customer using electric service for the exclusive use of charging electric public transit vehicles. The load served under this Schedule will be separately metered from all other commercial electrical loads and will be used exclusively for the purpose of charging electric transit vehicles. This Schedule allows other ancillary uses, limited to no more than 5 kW, that are specifically related to the provision of electric transit vehicle charging, such as area lighting.

#### **TERM OF SERVICE:**

Service shall be provided for a fixed term of not less than one (1) year.

#### **CARBON FREE ENERGY OPTION:**

A. Customer Charge (Per Month)

Customers have the option to elect that all of the electricity under this schedule to be from carbon free resources. The Company, at its sole discretion, agrees to generate or purchase energy from carbon free sources and/or purchase and retire renewable energy credits in an amount at least equal to the level of service purchased under this tariff. The amount of carbon free energy available under this tariff shall be determined by the Company based on the amount of carbon free energy sources and renewable energy credits available to the Company.

\$ 118.82

#### **RATE FOR SERVICE:**

	5 ( )		•
В.	Facility Charge (Per kW of Billing Demand per month)		\$ 3.399
C.	Energy Charge per Pricing Period (Per kWh)		
		Summer	Winter
		<u>Season</u>	<u>Season</u>
	On-Peak Period	\$ 0.23576	\$ 0.18386
	Off-Peak Period	\$ 0.04248	\$ 0.03570
D.	Carbon Free Energy Option Charge (Per kWh)		\$ 0.00250

Issued: Effective:

Issued by: Darrin R. Ives, Vice President 1200 Main, Kansas City, MO 64105

### EVERGY METRO, INC. d/b/a EVERGY MISSOURI METRO 7 \_\_\_\_ P.S.C. MO. No. Original Sheet No. Canceling P.S.C. MO. No. 7 Sheet No. For Missouri Retail Service Area **ELECTRIC TRANSIT SERVICE Schedule ETS** MINIMUM MONTHLY BILL: The Minimum Monthly Bill shall be equal to the sum of the Customer Charge and Facilities Charge. **SEASONS:** The Summer Season is four consecutive months, beginning and effective June 1 and ending September 30 inclusive. The Winter Season is eight consecutive months, beginning and effective October 1 and ending May 31. Customer bills for meter reading periods including one or more days in both seasons will reflect the usage in each season.

#### **PRICING PERIODS:**

Pricing periods are established in Central Time year-round. The hours for each pricing period are as follows:

On-Peak: 6 a.m. - 6 p.m., Monday through Friday, excluding Holidays

Off- Peak Period: All other hours

#### **HOLIDAYS:**

Holidays are New Year's Day, Memorial Day, Independence Day, Labor Day, Thanksgiving Day, and Christmas Day.

#### **MONTHLY MAXIMIM DEMAND:**

The Monthly Maximum Demand shall be the customer's maximum fifteen (15) minute integrated demand measured in kW during the current billing period.

#### **FACILITIES DEMAND:**

Facilities Demand shall be equal to the highest Monthly Maximum Demands recorded in the last twelve (12) months including the current month. If there are less than eleven (11) previous billing periods, the determination will be made using all available previous billing periods.

#### **DEMAND SIDE INVESTMENT MECHANISM RIDER:**

Subject to Schedule DSIM filed with the State Regulatory Commission.

#### **FUEL ADJUSTMENT:**

Fuel Adjustment Clause, Schedule FAC, shall be applicable to all customer billings under this schedule.

#### **TAX ADJUSTMENT:**

Tax Adjustment Schedule TA shall be applicable to all customer billings under this schedule.

#### **REGULATIONS:**

Subject to Rules and Regulations filed with the State Regulatory Commission.

Issued: Effective: Issued by: Darrin R. Ives, Vice President 1200 Main, Kansas City, MO 64105

# EVERGY METRO, INC. d/b/a EVERGY MISSOURI METRO P.S.C. MO. No. 7 Original Sheet No. \_\_\_\_\_ Canceling P.S.C. MO. No. 7 Sheet No. \_\_\_\_\_ For Missouri Retail Service Area BUSINESS EV CHARGING SERVICE Schedule BEVCS

#### **AVAILABILTY:**

Electric service is available under this schedule through one meter at point on the Company's existing distribution facilities. Single phase or if present at the location, three phase service is available at the secondary voltage of transformation facilities supplied from the Company's distribution system. At the Company's discretion, service may be provided through more than one metering point where it is economical for the Company to do so.

#### **APPLICABILITY:**

To any non-residential customer using electric service for the exclusive use of charging electric vehicles. The load served under this Schedule will be separately metered from all other commercial electrical loads and will be used exclusively for the purpose of charging electric vehicles. This Schedule allows other ancillary uses, limited to no more than 5 kW, that are specifically related to the provision of electric vehicle charging, such as area lighting.

#### **TERM OF SERVICE:**

Service shall be provided for a fixed term of not less than one (1) year.

#### **CARBON FREE ENERGY OPTION:**

Customers have the option to elect that all of the electricity under this schedule to be from carbon free resources. The Company, at its sole discretion, agrees to generate or purchase energy from carbon free sources and/or purchase and retire renewable energy credits in an amount at least equal to the level of service purchased under this tariff. The amount of carbon free energy available under this tariff shall be determined by the Company based on the amount of carbon free energy sources and renewable energy credits available to the Company.

#### RATE FOR SERVICE:

A. Customer Charge (Per Month)		\$ 118.82
B. Facility Charge (Per kW of Billing Demand per month)		\$ 3.399
C. Energy Charge per Pricing Period (Per kWh)	Summer Season	Winter Season
On-Peak Period	\$ 0.25590	\$ 0.18817
Off-Peak Period	\$ 0.10023	\$ 0.08423
Super Off-Peak Period	\$ 0.04248	\$ 0.03570
D. Carbon Free Energy Option Charge (Per kWh)		\$ 0.00250

Issued: Effective:

Issued by: Darrin R. Ives, Vice President 1200 Main, Kansas City, MO 64105

## EVERGY METRO, INC. d/b/a EVERGY MISSOURI METRO P.S.C. MO. No. \_\_\_\_\_7\_\_\_\_ Original Sheet No. Canceling P.S.C. MO. No. \_\_\_\_ 7 Sheet No. For Missouri Retail Service Area **BUSINESS EV CHARGING SERVICE Schedule BEVCS** MINIMUM MONTHLY BILL: The Minimum Monthly Bill shall be equal to the sum of the Customer Charge and Facilities Charge. **SEASONS:** The Summer Season is four consecutive months, beginning and effective June 1 and ending September 30 inclusive. The Winter Season is eight consecutive months, beginning and effective October 1 and ending May 31. Customer bills for meter reading periods including one or more days in both seasons will reflect the usage in each season. **PRICING PERIODS:** Pricing periods are established in Central Time year-round. The hours for each pricing period are as follows: On-Peak: 2 p.m. – 8 p.m., Monday through Friday, excluding Holidays Super Off-Peak 12 a.m. - 6 a.m. every day Off- Peak Period: All other hours **HOLIDAYS:** Holidays are New Year's Day, Memorial Day, Independence Day, Labor Day, Thanksgiving Day, and Christmas Day. **MONTHLY MAXIMIM DEMAND:** The Monthly Maximum Demand shall be the customer's maximum fifteen (15) minute integrated demand measured in kW during the current billing period. **FACILITIES DEMAND:** Facilities Demand shall be equal to the highest Monthly Maximum Demand recorded in the last twelve (12) months including the current month. If there are less than eleven (11) previous billing periods, the determination will be made using all available previous billing periods. **DEMAND SIDE INVESTMENT MECHANISM RIDER & NON-MEEIA OPT-OUT PROVISIONS:** Subject to Schedule DSIM and Rules and Regulations filed with the State Regulatory Commission (Section 8.09, Sheet 1.28). **FUEL ADJUSTMENT:**

Fuel Adjustment Clause, Schedule FAC, shall be applicable to all customer billings under this schedule.

#### **TAX ADJUSTMENT:**

Tax Adjustment Schedule TA shall be applicable to all customer billings under this schedule.

#### **REGULATIONS:**

Subject to Rules and Regulations filed with the State Regulatory Commission

Issued:	Effective:
Issued by: Darrin R. Ives, Vice President	1200 Main, Kansas City, MO 64105

EVERGY MISSOURI WEST, INC. d/b/a EVERGY MISSOURI WEST				
P.S.C. MO. No1		Original Sheet No		
Canceling P.S.C. MO. No.		Sheet No		
		For Missouri Retail Service Area		
TRANSPORTATION ELECTRIFICATION PILOT PROGRAM				

#### **PURPOSE:**

The purpose of the Transportation Electrification Pilot Program (Program) is to stimulate and support the development of infrastructure within the Company's service territory needed to accommodate widespread adoption of electric vehicles (EVs). This will be accomplished by providing targeted incentive offerings intended to overcome market barriers to deploying charging infrastructure in residential and commercial settings.

#### **PROGRAM INCENTIVES:**

The Program is comprised of three incentives:

- Residential Customer EV Outlet Rebate,
- Residential Developer EV Outlet Rebate, and
- Commercial EV Charger Rebate.

#### **AVAILABILITY:**

Except as otherwise provided in the terms governing a specific incentive, the Program is available to all existing or potential Evergy customers that commit to installing, owning, and operating qualifying EV charging infrastructure and that are not in collections or have an active payment agreement with Company.

#### **DEFINITIONS:**

BUILDER – A business entity that constructs residential dwellings.

DEVELOPER – A business entity that develops land through construction of residential dwellings.

DIRECT CURRENT FAST CHARGING (DCFC) – A level of electric vehicle charging that supplies power (50-350 kW) at DC voltage (0-500 or 1,000 V) through CCS Combo and/or CHAdeMO connectors. DCFC is commonly provided by an EVSE with three phase 480 V (AC) input.

ELECTRIC VEHICLE SUPPLY EQUIPMENT (EVSE) – Equipment that communicates with and supplies electric power to the electric vehicle. EVSE is often referred to as the 'charger.' The EVSE may be a permanently mounted device or a plug-connected cord-set provided by the vehicle manufacturer.

ELECTRIC VEHICLE (EV) – The collective term used for battery electric vehicles and plug-in hybrid electric vehicles.

EV SERVICE PROVIDER (EVSP) – A company that produces and operates EV charging networks.

EV OUTLET – A dedicated 240V, 40 amp or greater, circuit, including a NEMA 14-50 outlet intended for Level 2 charging.

Issued:	Effective:
Issued by: Darrin R. Ives, Vice President	1200 Main, Kansas City, MO 64105

# P.S.C. MO. No. \_\_\_\_\_\_ 1 Original Sheet No.\_\_\_\_\_ Canceling P.S.C. MO. No. \_\_\_\_\_ 1 Sheet No.\_\_\_\_\_ For Missouri Retail Service Area

FLEET – A non-residential site intended to provide vehicle charging service to fleet vehicles of the business that occupies the site, but not to employees or the general public.

HIGHWAY CORRIDOR – A non-residential site intended to provide EV charging service along interstate highways, state highways or other thoroughfares that connect and provide long-distance travel between population centers.

HOME CHARGING – EVSE that is located at a residential dwelling, typically mounted in a garage, intended to provide EV charging service for the homeowner or renter.

LEVEL 2 (L2) – A level of electric vehicle charging that supplies charging power (3.8-19.2 kW) at 208 or 240 V alternating current (AC) through a SAE Standard J1772 connector. L2 charging is commonly accomplished with a permanently mounted EVSE, though some manufacturer-provided cord-sets are 240V compatible.

MAKE-READY INFRASTRUCTURE – Customer-side facilities between the utility meter and EVSE required to install new EV charging equipment.

MULTIFAMILY – A residential development with multiple leased or owned dwelling units intended to provide charging service to tenants and visitors, but not to the general public.

PORT – EVSE cables and connector that connect to the standard charging inlet in a car. When an EVSE has two sets of cables and can charge two EVs simultaneously, it is referred to as a dual-port EVSE

PUBLIC – A site that is available to the general public or the customers of an establishment that is open to the general public, including but not limited to government facilities, libraries, parks, retail establishments, and restaurants.

QUALIFIED EVSE – EVSE that meet Evergy requirements and have been approved by Evergy.

SITE – The property owned or occupied by the Customer where the EVSE will be installed.

SITE HOST – The business entity participating in the TE Rebate Program that owns, operates, and maintains the EVSE and the customer of record for Evergy that will be responsible for paying the corresponding electric bill.

WORKPLACE – A non-residential site intended to provide vehicle charging service to employees or visitors of the business that occupies the site, but typically not to the general public.

Issued: Effective:

EVERGY MISSOURI WEST, INC. d/b/a EVERGY MISSOURI WEST				
P.S.C. MO. No1	Original Sheet No			
Canceling P.S.C. MO. No1	Sheet No			
	For Missouri Retail Service Area			
TRANSPORTATION ELE	ECTRIFICATION PILOT PROGRAM			
T-014				

#### TERM:

The Program will begin February 1, 2022, and shall continue for a period of five years, terminating on January 31, 2027. The Company may begin accepting applications prior to February 1, 2022, to the extent that it is able to do so. Applications for incentives under each category will be accepted until the earlier of the date that funding is exhausted for the incentive or January 31, 2027.

#### **PROGRAM FUNDING:**

Total Company-supplied budget for the Program shall not exceed \$4.5 million including approximately \$600,000 allocated for customer education and program administrative expenses but not including funds made available from other sources such as private, federal or state grants or programs. Each incentive is also subject to an individual budget estimated as follows:

Category	<u>Budget</u>
Residential Customer EV Outlet Rebate	\$ 350,000
Residential Developer EV Outlet Rebate	\$ 56,250
Commercial EV Charger Rebate	\$ 3,500,000
Customer Education & Program Administration	\$ 586,000
Total	\$ 4,493,000

#### **REGULATIONS:**

Subject to Rules and Regulations filed with the State Regulatory Commission.

Issued: Effective:

P.S.C. MO. No.	1	Original Sheet No		
Canceling P.S.C. MO. No.	1	Sheet No		
		For Missouri Retail Service Area		
TRANSPORTATION FLECTRIFICATION PILOT PROGRAM				

EVERGY MISSOURI WEST INC. d/b/a EVERGY MISSOURI WEST

#### RESIDENTIAL CUSTOMER EV OUTLET REBATE

#### **PURPOSE:**

The Residential Customer EV Outlet Rebate is designed to enable the residential customer's use of L2 home charging to charge their personal EV. The primary objectives of this rebate are to provide incentives to residential customers to reduce the cost of installing a 240 volt (V) outlet needed to accommodate faster and more energy-efficient L2 charging.

#### **AVAILABILITY:**

This incentive is available, while funds remain, to residential customers being served under any residential rate schedule owning or renting an EV.

#### **ELIGIBLE MEASURES AND INCENTIVES:**

The Program provides a rebate for the installation of a dedicated 240V, 40 amp or greater, circuit, including a NEMA 14-50 outlet for EV charging.

Residential customers are eligible to receive a rebate for the lesser of 50% of eligible installation costs or \$500 per outlet with a maximum incentive of (1) one per premise.

#### **PROGRAM PROVISIONS:**

Customers must request a rebate by submitting an application through the Evergy website (<a href="www.evergy.com/">www.evergy.com/</a>). Rebates will be distributed on a first-come basis according to the date of the application. Eligible customers must comply with the application instructions and agree to the Terms and Conditions to receive the rebate. By applying for the rebate, the applicant agrees that the project may be subject to on-site inspections by Evergy. A maximum of one (1) rebate is available per residence.

The rebate will be issued upon completion of the application process, which will require the applicant to provide proof of outlet installation by a certified electrician, costs, and date as well as proof of ownership or lease of an EV registered at the address in which the outlet was installed. Rebates must be claimed within six (6) months of date of installation. Residential customers must agree to participate in Evergy surveys related to their experience with the rebate and other relevant topics.

Issued: Effective:

#### EVERGY MISSOURI WEST, INC. d/b/a EVERGY MISSOURI WEST P.S.C. MO. No. \_\_\_\_\_1 Original Sheet No. Canceling P.S.C. MO. No. \_\_\_\_ 1 Sheet No.\_\_\_\_ For Missouri Retail Service Area TRANSPORTATION ELECTRIFICATION PILOT PROGRAM

#### RESIDENTIAL DEVELOPER EV OUTLET REBATE

#### **PURPOSE:**

The Residential Developer EV Outlet Rebate is designed to enable future residential customer use of L2 home charging to charge their personal EV. The primary objectives of this rebate are to provide incentives to builders and developers to install a EV outlet during construction.

#### **AVAILABILITY:**

This incentive is available to builders and developers for new residential construction projects while funds remain

Third-party EVSE vendors or EVSPs are not eligible to apply for a Residential Developer EV Outlet Rebate.

#### **ELIGIBLE MEASURES AND INCENTIVES:**

The Program provides a rebate for the installation of a dedicated 240V, 40 amp or greater, circuit, including a NEMA 14-50 outlet during new residential construction.

Builders and developers are eligible to receive \$250 per outlet with a maximum incentive of (1) per premise.

#### **PROGRAM PROVISIONS:**

Builders and developers must request a rebate for a project by submitting an application through the Evergy website (www.evergy.com). Rebates will be distributed on a first-come basis according to the date of the application. Eligible applicants must comply with the application instructions and agree to the Terms and Conditions to receive the rebate. By applying for the rebate, the applicant agrees that the project may be subject to on-site inspections by Evergy. A maximum of one (1) rebate is available per residence.

The rebate will be issued upon completion of the application process, which will require the applicant to provide proof of outlet installation by a certified electrician, costs, and date. Rebates must be claimed within six (6) months of date of installation. Rebate recipients must agree to participate in Evergy surveys related to their experience with the rebate and other relevant topics.

Issued: Effective: 1200 Main, Kansas City, MO 64105

# P.S.C. MO. No. \_\_\_\_\_\_ Original Sheet No.\_\_\_\_\_ Canceling P.S.C. MO. No. \_\_\_\_\_ 1 Sheet No.\_\_\_\_\_ For Missouri Retail Service Area TRANSPORTATION ELECTRIFICATION PILOT PROGRAM

#### **COMMERCIAL EV CHARGING REBATE**

#### **PURPOSE:**

The Commercial EV Charging Rebate is designed to encourage development of EVSE at commercial customer sites. The primary objective of this rebate is to provide incentives to EV charging station site hosts to reduce the cost of make-ready infrastructure and EVSE.

#### **AVAILABILITY:**

This incentive is available to commercial customers being served under any commercial rate schedule while funds remain.

#### **ELIGIBLE MEASURES AND INCENTIVES:**

The Program provides a rebate to existing or potential commercial customers that commit to installing, owning, and operating qualifying EVSE at highway corridor, public, workplace, fleet, or multifamily sites. Both new construction projects and retrofit projects are eligible to apply.

Qualified L2 EVSE are eligible for a flat rebate of \$2,500 per port. Qualified DCFC EVSE are eligible for a rebate of \$20,000 per unit.

The maximum number of qualified EVSE ports at each site are as follows:

<u>Category</u>	Level 2 Ports	DCFC Units	Maximum per Site
Commercial Highway Corridor	2	2	\$45,000
Commercial Public	6	2	\$55,000
Commercial Workplace or Fleet	10	2 (1)	\$65,000
Commercial Multifamily	10	0	\$25,000

<sup>(1)</sup> Only available where EVSE will serve fleet operations

Notwithstanding the limits on incentives at each individual site, business entities who install at public, workplace, fleet or multifamily locations may not receive total incentives under the program of more than \$500,000.

#### **PROGRAM PROVISIONS:**

Evergy will develop and maintain a list of qualified EVSE eligible for rebates and will make the list available on the Evergy website (<a href="www.evergy.com">www.evergy.com</a>). Evergy will also develop and publish criteria for the individual site types: highway corridor, public, workplace, fleet, and multifamily.

Issued:	Effective:

EVERGY MISSOURI WEST, INC. d/b/a EVERGY MISSOURI WEST					
P.S.C. MO. No.	1	Original Sheet No			
Canceling P.S.C. MO. No.	1	Sheet No			
For Missouri Retail Service Area					
TRANSPORTATION ELECTRIFICATION DIL OT PROGRAM					

#### **COMMERCIAL EV CHARGING REBATE**

Customers must request a rebate for a project by submitting an application through the Evergy website (www.evergy.com). Projects must be pre-approved by the Company before the project start date to be eligible for a rebate. Applications will be evaluated based on site suitability and the rebates will be distributed on a first-come basis according to the date of the customer's application. Eligible customers must comply with the application instructions and agree to the Terms and Conditions to receive the rebate. By applying for the rebate, the applicant agrees that the project may be subject to on-site inspections by Evergy.

A business entity with multiple sites may participate by submitting an application for each site. The maximum amount of each rebate will be calculated based on the number of L2 and/or DCFC EVSE installed up to the maximum allowable amount per site.

The rebate will be issued upon completion of the project's final application process, which will require the customer to provide proof of equipment purchase, installation, costs, and dates. Rebates must be claimed within six (6) months of date of installation. Customers must agree to provide the Company access to charger utilization data, install stations in dedicated EV parking spaces, and agree to participate in potential future demand response events, if deemed necessary. Additionally, rebate recipients must agree to participate in Evergy surveys related to their experience with the rebate and other relevant topics.

Payment will be made within sixty (60) days of completion of project and validation of customer's W-9 information.

Issued: Effective: 1200 Main, Kansas City, MO 64105

# P.S.C. MO. No. \_\_\_\_\_\_ 1 \_\_\_\_ Original Sheet No.\_\_\_\_\_ Canceling P.S.C. MO. No. \_\_\_\_\_ 1 \_\_\_\_ Sheet No.\_\_\_\_\_ For Missouri Retail Service Area ELECTRIC TRANSIT SERVICE Schedule ETS

#### **AVAILABILTY:**

Electric service is available under this schedule through one (1) meter point on the Company's existing distribution facilities. Single phase or if present at the location, three phase service is available at the secondary voltage of transformation facilities supplied from the Company's distribution system. At the Company's discretion, service may be provided through more than one metering point where it is economical for the Company to do so.

#### **APPLICABILITY:**

To any non-residential customer using electric service for the exclusive use of charging electric public transit vehicles. The load served under this Schedule will be separately metered from all other commercial electrical loads and will be used exclusively for the purpose of charging electric transit vehicles. This Schedule allows other ancillary uses, limited to no more than 5 kW, that are specifically related to the provision of electric transit vehicle charging, such as area lighting.

#### **TERM OF SERVICE:**

Service shall be provided for a fixed term of not less than one (1) year.

#### **CARBON FREE ENERGY OPTION:**

A. Customer Charge (Per Month)

Customers have the option to elect that all of the electricity under this schedule to be from carbon free resources. The Company, at its sole discretion, agrees to generate or purchase energy from carbon free sources and/or purchase and retire renewable energy credits in an amount at least equal to the level of service purchased under this tariff. The amount of carbon free energy available under this tariff shall be determined by the Company based on the amount of carbon free energy sources and renewable energy credits available to the Company.

\$ 72.26

#### **RATE FOR SERVICE:**

		*
B. Facility Charge (Per kW of Billing Demand per month	)	\$ 2.211
C. Energy Charge per Pricing Period (Per kWh)		
	Summer	Winter
	<u>Season</u>	<u>Season</u>
On-Peak Period	\$ 0.14612	\$ 0.10683
Off-Peak Period	\$ 0.04625	\$ 0.04177
D. Carbon Free Energy Option Charge (Per kWh)		\$ 0.00250

Issued: Effective:

Issued by: Darrin R. Ives, Vice President 1200 Main, Kansas City, MO 64105

## EVERGY MISSOURI WEST, INC. d/b/a EVERGY MISSOURI WEST 1 \_\_\_\_ P.S.C. MO. No. Original Sheet No. Canceling P.S.C. MO. No. \_\_\_\_ 1 Sheet No. For Missouri Retail Service Area **ELECTRIC TRANSIT SERVICE Schedule ETS** MINIMUM MONTHLY BILL: The Minimum Monthly Bill shall be equal to the sum of the Customer Charge and Facilities Charge. **SEASONS:** The Summer Season is four consecutive months, beginning and effective June 1 and ending September 30 inclusive. The Winter Season is eight consecutive months, beginning and effective October 1 and ending May 31. Customer bills for meter reading periods including one or more days in both seasons will reflect the usage in each season. **PRICING PERIODS:** Pricing periods are established in Central Time year-round. The hours for each pricing period are as follows: 6 a.m. - 6 p.m., Monday through Friday, excluding Holidays On-Peak: Off- Peak Period: All other hours **HOLIDAYS:** Holidays are New Year's Day, Memorial Day, Independence Day, Labor Day, Thanksgiving Day, and Christmas Day. **MONTHLY MAXIMIM DEMAND:** The Monthly Maximum Demand shall be the customer's maximum fifteen (15) minute integrated demand measured in kW during the current billing period. **FACILITIES DEMAND:** Facilities Demand shall be equal to the highest Monthly Maximum Demand recorded in the last twelve (12) months including the current month. If there are less than eleven (11) previous billing periods, the determination will be made using all available previous billing periods. MEEIA TRUE-UP, PRUDENCE REVIEW, AND MEEIA & PRE-MEEIA OPT-OUT PROVISIONS:

See Company Rules and Regulations (Sheet Nos. R-63.01.1 and R-63.01.2).

#### **ADJUSTMENTS AND SURCHARGES:**

The rates hereunder are subject to adjustment as provided in the following schedules:

- Fuel Adjustment Clause (FAC)
- Renewable Energy Standard Rate Adjustment Mechanism Rider (RESRAM)
- Demand-Side Investment Mechanism Rider (DSIM)
- Tax and License Rider

#### **REGULATIONS:**

Subject to Rules and Regulations filed with the State Regulatory Commission.

Issued:	Effective:
Issued by: Darrin R. Ives, Vice President	1200 Main Kansas City MO 64105

# P.S.C. MO. No. \_\_\_\_\_\_1 Original Sheet No.\_\_\_\_\_ Canceling P.S.C. MO. No. \_\_\_\_\_1 Sheet No.\_\_\_\_\_ For Missouri Retail Service Area BUSINESS EV CHARGING SERVICE

Schedule BEVCS

#### AVAILABILTY:

Electric service is available under this schedule through one meter at point on the Company's existing distribution facilities. Single phase or if present at the location, three phase service is available at the secondary voltage of transformation facilities supplied from the Company's distribution system. At the Company's discretion, service may be provided through more than one metering point where it is economical for the Company to do so.

#### **APPLICABILITY:**

To any non-residential customer using electric service for the exclusive use of charging electric vehicles. The load served under this Schedule will be separately metered from all other commercial electrical loads and will be used exclusively for the purpose of charging electric vehicles. This Schedule allows other ancillary uses, limited to no more than 5 kW, that are specifically related to the provision of electric vehicle charging, such as area lighting.

#### **TERM OF SERVICE:**

Service shall be provided for a fixed term of not less than one (1) year.

#### **CARBON FREE ENERGY OPTION:**

A. Customer Charge (Per Month)

Customers have the option to elect that all of the electricity under this schedule to be from carbon free resources. The Company, at its sole discretion, agrees to generate or purchase energy from carbon free sources and/or purchase and retire renewable energy credits in an amount at least equal to the level of service purchased under this tariff. The amount of carbon free energy available under this tariff shall be determined by the Company based on the amount of carbon free energy sources and renewable energy credits available to the Company.

\$ 72.26

#### RATE FOR SERVICE:

B. Facility Charge (Per kW of Billing Demand per month	)	\$ 2.211
C. Energy Charge per Pricing Period (Per kWh)	Summer Season	Winter Season
On-Peak Period	\$ 0.17422	\$ 0.10699
Off-Peak Period	\$ 0.06969	\$ 0.06294
Super Off-Peak Period	\$ 0.04625	\$ 0.04177
D. Carbon Free Energy Option Charge (Per kWh)		\$ 0.00250

Issued: Effective:

Issued by: Darrin R. Ives, Vice President 1200 Main, Kansas City, MO 64105

# P.S.C. MO. No. 1 Original Sheet No. Canceling P.S.C. MO. No. 1 Sheet No. For Missouri Retail Service Area BUSINESS EV CHARGING SERVICE Schedule BEVCS

#### MINIMUM MONTHLY BILL:

The Minimum Monthly Bill shall be equal to the sum of the Customer Charge and Facilities Charge.

#### **SEASONS:**

The Summer Season is four consecutive months, beginning and effective June 1 and ending September 30 inclusive. The Winter Season is eight consecutive months, beginning and effective October 1 and ending May 31. Customer bills for meter reading periods including one or more days in both seasons will reflect the usage in each season.

#### **PRICING PERIODS:**

Pricing periods are established in Central Time year-round. The hours for each pricing period are as follows:

On-Peak: 2 p.m. – 8 p.m., Monday through Friday, excluding Holidays

Super Off-Peak 12 a.m. – 6 a.m. every day

Off- Peak Period: All other hours

#### **HOLIDAYS:**

Holidays are New Year's Day, Memorial Day, Independence Day, Labor Day, Thanksgiving Day, and Christmas Day.

#### **MONTHLY MAXIMIM DEMAND:**

The Monthly Maximum Demand shall be the customer's maximum fifteen (15) minute integrated demand measured in kW during the current billing period.

#### **FACILITIES DEMAND:**

Facilities Demand shall be equal to the highest Monthly Maximum Demand recorded in the last twelve (12) months including the current month. If there are less than eleven (11) previous billing periods, the determination will be made using all available previous billing periods.

#### MEEIA TRUE-UP, PRUDENCE REVIEW, AND MEEIA & PRE-MEEIA OPT-OUT PROVISIONS:

See Company Rules and Regulations (Sheet Nos. R-63.01.1 and R-63.01.2).

#### ADJUSTMENTS AND SURCHARGES:

The rates hereunder are subject to adjustment as provided in the following schedules:

- Fuel Adjustment Clause (FAC)
- Renewable Energy Standard Rate Adjustment Mechanism Rider (RESRAM)
- Demand-Side Investment Mechanism Rider (DSIM)
- Tax and License Rider

#### **REGULATIONS:**

Subject to Rules and Regulations filed with the State Regulatory Commission.

Issued: Effective: Issued by: Darrin R. Ives, Vice President 1200 Main, Kansas City, MO 64105



# **Appendix C. Cost Effectiveness Evaluation**

- Missouri Metro
- Missouri West





# Cost Effectiveness Evaluation of On-Road Transportation Electrification

**Evergy, Missouri Metro** 

February 2021

Prepared for:

Evergy

Prepared by:

ICF

# **Table of Contents**

Ex	ecutive Summary	. 1
1.	Introduction	. 2
2.	Data & Assumptions	3
	Electric Vehicles	. 3
	EV Pricing	. 3
	EV Purchase Incentives	. 4
	EV Operations and Maintenance Costs	. 4
	EV Adoption	. 5
	Fuel Pricing	. 6
	Electric Rates for EV Charging	. 6
	Energy Supply Costs	. 6
	Gasoline Pricing	. 6
	EV Charging Infrastructure	. 7
	Charging Infrastructure Deployment	7
	Charging Infrastructure Costs	. 8
3.	Summary Results	. 9
	Variation in EV Pricing	9
	Variation by EV Adoption Scenarios	11
	Conclusion	12



# **List of Figures**

Figure 1. EV Incremental Pricing in ICF Modeling	3
Figure 2. EPRI Evergy Missouri Metro EV Adoption Scenarios Used in ICF Modeling	5
Figure 3. Level 2 Ports as a Function of EVs in Evergy's Missouri Metro Service Territory	7
Figure 4. DC Fast Chargers as a Function of BEVs in Evergy's Missouri Metro Service Territory	8
Figure 5. Impacts of Medium EV Adoption Scenario with Low Incremental EV Pricing	12
List of Tables	
	_
Table 1. Summary of Costs and Benefits	
Table 2. Gasoline Pricing Components used in ICF Modeling	6
Table 3. Charging Infrastructure Costs used in ICF Modeling	8



### **Executive Summary**

Evergy has identified critical investments in transportation electrification that will further enable electric vehicle (EV) adoption in its Missouri Metro service territory, including innovative programs focused on supporting charging infrastructure build-out across a variety of customer applications. This cost effectiveness evaluation (also referred to as a cost-benefit analysis) serves as an important background document supporting Evergy's investments. ICF's analysis shows that increased EV adoption can yield net societal and customer benefits, while also benefiting EV drivers—and that these benefits have the potential to increase with more rapid EV adoption. Evergy's proposed transportation electrification programs are important steps to realizing the broader benefits characterized in ICF's analysis.

**ICF's analysis concludes that all utility customers benefit from EV adoption.** Specifically, ICF estimates a net present value (NPV) of approximately \$22.9 million in customer benefits through 2040 under a medium EV adoption scenario, which is equivalent to customer benefits of \$599 per EV adopted. Utility customers include all that pay Evergy for electrical service, including residential, commercial, and industrial sectors. This analysis employs the conservative assumption that all Evergy customers bear commercial charging infrastructure costs required to support the projected level of EV adoption.

In addition to the Evergy customer perspective, ICF considered the impact of EV adoption from participant and societal perspectives. For this analysis, a "participant" is defined as an EV driver in Evergy's service territory and "society" is defined as the general society within the Missouri Metro service territory. The societal benefits are primarily economic, though there are environmental benefits that are not financially quantified in this analysis.

ICF's analysis demonstrates a *societal* net benefit ranging from approximately \$1,886 per EV to \$5,363 per EV with a low incremental vehicle pricing scenario depending on the EV adoption scenario (i.e., low, medium, high).

Also with a low incremental vehicle pricing scenario, ICF's analysis demonstrates a *participant* net benefit ranging from approximately \$1,339 per EV to \$4,082 per EV depending on the EV adoption scenario. The benefit level is also dependent on whether participants can take advantage of federal tax incentives or lower cost non-residential charging (e.g., when a charging facility can reduce the fees it collects from EV drivers).

ICF's analysis does not include the potential benefits of improved utility load factor and avoided distribution costs through improved asset management associated with managed charging and other efforts to shift EV charging activity to off-peak periods. Even modest benefits from improved utility load factor and distribution asset management will likely offset any cost increases presented by ICF in this evaluation. Actively managing charging may also help decrease net societal costs by reducing the increased demand through better utilization of charging infrastructure. While it was not assessed as part of this cost effectiveness evaluation, multiple studies conducted by ICF and others demonstrate the

<sup>&</sup>lt;sup>1</sup> Across different assumptions, these benefits range from \$7.6 million to \$59.5 million. On a per vehicle basis, this benefit translates to between approximately \$547 and \$1,281 per EV adopted.



beneficial impact of managed charging. A comparison between the costs of charging that increases peak demand compared to no impacts on peak demand provides a proxy for potential benefits from managed charging.

#### 1. Introduction

Evergy has identified multiple investments in transportation electrification that will further encourage EV adoption in Missouri. With the help of Evergy's Clean Charge Network, the EV market in Evergy's Missouri Metro service territory has grown over the past five years, with EVs on the road increasing by 431% from 384 EVs in 2015 to 2,041 EVs in September, 2020.<sup>2</sup> Roughly 55% of those light-duty EVs are battery electric vehicles (BEVs) and 45% of EVs are plug-in hybrid electric vehicles (PHEVs).

This cost effectiveness evaluation serves as an important background document supporting Evergy's development of innovative programs and infrastructure investments to encourage EV adoption in its Missouri Metro service territory. This analysis focuses on light-duty vehicles, currently the industry sector with the greatest opportunity to electrify, though medium-duty and heavy-duty vehicle electrification opportunities are emerging.

Table 1 below summarizes the costs and benefits for each of the three perspectives—societal, participant (or EV driver), and customer—considered in this analysis, with costs listed in red (C) and benefits listed in green (B). It is important to note that non-monetized benefits that are sometimes considered in the societal cost test, such as emission reductions, were not incorporated into this cost effectiveness evaluation. The analysis considers the impacts of increased EV adoption from 2021 through 2031, and across the added vehicles' lifespans through 2041. The ongoing costs and benefits are indicated in Table 1 with asterisks.

Table 1. Summary of Costs and Benefits

		Costs			Benefits	
<b>Energy Costs</b>	Societal	Participant	Customer	Societal	Participant	Customer
Energy Supply*	С		С			
Capacity Supply*	С		С			
Retail Electricity Bills*		С				В
Vehicle Costs						
Incremental Vehicle Price	С	С				
Federal Tax Credit				В	В	
O&M Costs*				В	В	
Avoided Gasoline Costs*				В	В	
Charging Infrastructure						
Costs						
Level 2 Residential	С	С				
Level 2 Nonresidential	С		С			
DC Fast Charging (DCFC)	С		С			

<sup>&</sup>lt;sup>2</sup> EPRI provided Evergy historical data and projection estimates data for EV populations, sales, and emission reductions in September 2020.



There are additional climate and public health benefits associated with EVs that are not financially quantified in this analysis. For example, the Electric Power Research Institute, Inc. (EPRI) estimates between 5,061 and 160,248 metric tons of greenhouse gases could be reduced annually through increased EV adoption within Evergy's Missouri Metro service territory.<sup>3</sup>

Section 2 of this report provides an overview of data and assumptions employed in the analysis and Section 3 summarizes ICF's findings.

### 2. Data & Assumptions

#### **Electric Vehicles**

#### **EV Pricing**

The rate of anticipated decline of EV pricing has become a subject of considerable debate, particularly because of recent market research conducted by analysts such as Bloomberg New Energy Finance (BNEF). BNEF continues to forecast rapidly declining battery prices, which contrasts sharply with more conservative estimates from the U.S. Energy Information Administration (EIA), as outlined in the Annual Energy Outlook (AEO). The range of EV pricing assumptions makes for difficult choices in cost-benefit analyses; in this analysis, ICF used three different pricing outlooks. Figure 1 shows the assumed low, medium, and high EV incremental price trajectories employed in this analysis.

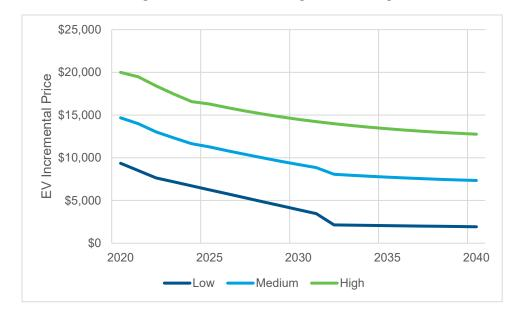


Figure 1. EV Incremental Pricing in ICF Modeling

<sup>&</sup>lt;sup>3</sup> EPRI provided Evergy historical data and projection estimates data for EV populations, sales, and emission reductions in September 2020.



The low EV incremental pricing (see dark blue line in Figure 1) is consistent with a methodology that ICF developed in partnership with E3 and MJ Bradley as part of a cost-benefit analysis of EV adoption in New York State.<sup>4</sup> In that case, the project team modeled incremental EV pricing based on the cost of the "glider" (a simple vehicle chassis and body) and the cost of batteries (\$/kWh), electric drive train (\$/kW), and gasoline drivetrain (for PHEVs, in units of \$/kW). The incremental vehicle pricing of the Ford Fusion was used as a baseline.

The high EV incremental pricing is consistent with 2020 AEO projections (see green line in Figure 1) across the various light-duty vehicle segments included in EIA's modeling.

The medium EV incremental pricing is an average of the low and high projections.

#### **EV Purchase Incentives**

ICF assumed that the federal EV tax credit (i.e., the Qualified Plug-in Electric Drive Motor Vehicle Credit) will be available until 2025. Note, however, that the federal tax credit has a nuanced sunset provision—the tax credit is phased out for each manufacturer based on total vehicle sales. The phase-out is described here:

The qualified plug-in electric drive motor vehicle credit phases out for a manufacturer's vehicles over the one-year period beginning with the second calendar quarter after the calendar quarter in which at least 200,000 qualifying vehicles manufactured by that manufacturer have been sold for use in the United States (determined on a cumulative basis for sales after December 31, 2009) ("phase-out period"). Qualifying vehicles manufactured by that manufacturer are eligible for 50 percent of the credit if acquired in the first two quarters of the phase-out period and 25 percent of the credit if acquired in the third or fourth quarter of the phase-out period. Vehicles manufactured by that manufacturer are not eligible for a credit if acquired after the phase-out period.<sup>5</sup>

Tesla and General Motors have already passed the 200,000-vehicle threshold. Given that there is no specific date for a phase out of the federal tax credit, ICF assumed that it would be available through 2025.

#### **EV Operations and Maintenance Costs**

Market research indicates that EVs have lower operations and maintenance (O&M) costs than conventional vehicles because of fewer oil changes, less wear and tear on brakes, and other factors. These cost savings are in addition to those related to avoided gasoline fuel costs. For the purposes of this analysis ICF used maintenance cost assumptions from the Argonne National Laboratory's Alternative

<sup>&</sup>lt;sup>5</sup> Internal Revenue Service. Plug-In Electric Drive Vehicle Credit (IRC 30D), Accessed January 2021 online via <a href="https://www.irs.gov/businesses/plug-in-electric-vehicle-credit-irc-30-and-irc-30d">https://www.irs.gov/businesses/plug-in-electric-vehicle-credit-irc-30-and-irc-30d</a>.



<sup>&</sup>lt;sup>4</sup> See Benefit-Cost Analysis of Electric Vehicle Deployment in New York State, February 2019, https://www.nyserda.ny.gov/-/media/Files/Publications/Research/Transportation/19-07-Benefit-Cost-Analysis-EV-Deployment-NYS.pdf

Fuel Life-Cycle Environmental and Economic Transportation (AFLEET) tool. ICF assumed a 1.7 cents per mile difference between EVs and conventional vehicles; assuming 13,000 annual vehicles miles traveled (VMT), which results in \$221 O&M savings per vehicle per year.

#### **EV Adoption**

Like forecasting battery EV pricing trajectories, EV adoption trajectories can stir considerable debate among stakeholders—including advocates and detractors of electrification alike. EPRI provided low, medium, and high EV population projections with their associated energy (MWh) impacts for each Evergy jurisdiction past 2019. ICF used these projections to estimate year-by-year EV adoption out to 2040 within the Evergy Missouri Metro service territory for this analysis. Figure 2 shows EPRI's low, medium, and high EV adoption scenarios.

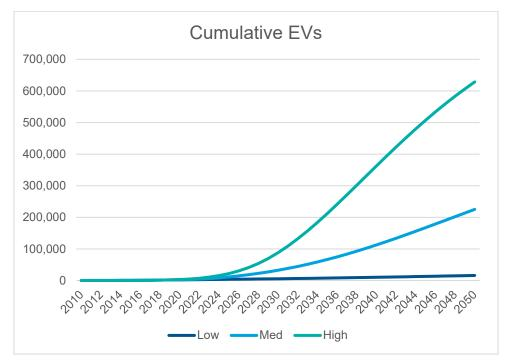


Figure 2. EPRI Evergy Missouri Metro EV Adoption Scenarios Used in ICF Modeling

ICF explored potential market impacts of the Coronavirus pandemic on these EV projections, and while there may be short-term impacts, the long-term impacts were not significant enough to warrant adjusting the original EPRI projections. It is also anticipated that the pandemic may not impact electric car sales as much as the overall passenger car market.<sup>7</sup>

<sup>&</sup>lt;sup>7</sup> As shown in IEA's Global EV Outlook 2020, <a href="https://www.iea.org/reports/global-ev-outlook-2020">https://www.iea.org/reports/global-ev-outlook-2020</a>



7.

<sup>&</sup>lt;sup>6</sup> EPRI EV projections use the methodology outlined in "Plug-in Electric Vehicle Market Projections: Scenarios and Impacts," Report 3002011613 (December 2017). EPRI calibrates projections based on county-level EV registration data

#### **Fuel Pricing**

#### **Electric Rates for EV Charging**

ICF's modeling uses a weighted mix of residential and commercial rates to reflect the distribution of a typical EV's charging load profile. EPRI and Evergy provided the charging load profiles used in this analysis, which estimate that typical EVs use 70% residential charging, 20% workplace charging, and 10% public charging. ICF used Evergy's Missouri Metro Residential, Small General Service, Medium General Service, and Public Charging rates, which resulted in an average rate of \$0.09/kWh. Further, ICF escalated residential rates in line with electric supply cost escalation rates at an average annual rate of 3%. This is intended to be a conservative assumption and does not reflect Evergy's expectations for future retail rates.

#### **Energy Supply Costs**

To calculate the incremental dollar costs to society and the utility customer resulting from the changes in electrical loads, ICF used energy supply costs—including the energy costs and capacity costs. Evergy provided the energy supply costs and projections used in this analysis. Evergy's energy costs are sourced from the Integrated Resource Plan 2020 Annual Update, which developed a Southwest Power Pool Locational Marginal Prices forecast. 8 Capacity costs are sourced from the Missouri Energy Efficiency Investment Act (MEEIA) Cycle 3 plan, which was approved in December 2019.9

#### **Gasoline Pricing**

Gasoline pricing assumptions were developed using a combination of wholesale gasoline pricing, EIA projects for the 2020 AEO, and applicable state and federal taxes. Table 2 below summarizes the gasoline pricing assumptions applied in the modeling.

Table 2. Gasoline Pricing Components used in ICF Modeling

Parameter	Description
Wholesale price of gasoline	ICF used 2020 national average for wholesale gasoline prices and forecasted based on energy prices reported for the Transportation sector from the AEO 2020 Reference Case. Inclusive of Distribution & Marketing Costs.
Federal excise tax	Held constant at 18.4 ¢/gallon.
State (MO) gasoline taxes	Held constant at 17.0 ¢/gallon.

<sup>&</sup>lt;sup>9</sup> Missouri Public Service Commission Case No. EO-2019-0132.



<sup>&</sup>lt;sup>8</sup> Missouri Public Service Commission Case No. EO-2020-0280.

### **EV Charging Infrastructure**

#### **Charging Infrastructure Deployment**

ICF developed assumptions for the quantity of chargers needed to support the EPRI EV adoption scenarios based on outputs from the National Renewable Energy Laboratory's EVI-Pro Lite tool. <sup>10</sup> These projections vary by level of charging (Level 2 and DCFC) and by charging location (residential and non-residential).

- For residential charging, ICF assumed 20% of single-family homes and 10% of multi-family homes with EVs will upgrade to Level 2 charging through 2035. Past 2035 this factor increases to 40% for single-family homes and 25% of multi-family homes. These estimates are based on feedback and territory insights from Evergy.
- For non-residential Level 2 charging, ICF fit a curve to outputs from the EVI-Pro Lite tool across different EV adoption rates for the Kansas City area to estimate the amount of public and workplace charging that would be needed (see Figure 3).

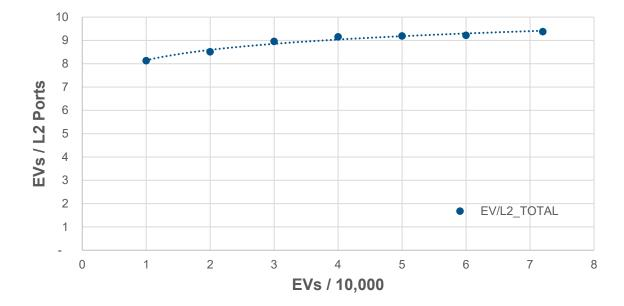


Figure 3. Level 2 Ports as a Function of EVs in Evergy's Missouri Metro Service Territory

<sup>&</sup>lt;sup>10</sup> Electric Vehicle Infrastructure Projection Tool (EVI-Pro) Lite, via the Alternative Fuels Data Center, accessible online at <a href="https://afdc.energy.gov/evi-pro-lite">https://afdc.energy.gov/evi-pro-lite</a>.



• For DCFC (assumed to be units providing at least 50 kW), ICF fit a curve to outputs from the EVI-Pro Lite tool across different BEV adoption rates for the Kansas City area to estimate the amount of DCFCs that would be needed (see Figure 4).

DD 100

BEV/DCFC

0 1 2 3 BEVs (10,000 5 6 7 8

Figure 4. DC Fast Chargers as a Function of BEVs in Evergy's Missouri Metro Service Territory

These relationships were used to estimate the quantity of Level 2 ports and DCFCs that would need to be installed to support the project EV adoption in Evergy's Missouri Metro service territory.

#### **Charging Infrastructure Costs**

ICF's analysis applied the following cost assumptions for residential charging, commercial (non-residential) charging, and DC fast charging infrastructure.

Charger Type	Ports per EVSE	Cost Assumption
Residential L1	N/A	\$0
Residential L2	1	\$1,200
Commercial L2	2	\$14,000
DCFC	1	\$75,000

Table 3. Charging Infrastructure Costs used in ICF Modeling

- For residential charging installations, ICF assumed a total cost to the EV driver of \$1,200, including \$500 for the charger and total installation costs of \$700 per Level 2 charger. ICF assumed Level 1 infrastructure would utilize existing outlets at no cost.
- For commercial charging installations, ICF used data provided by various stakeholders across multiple jurisdictions, including actuals from Evergy installations to date, concluding that the average cost for Level 2 dual port installations was around \$14,000. This cost is inclusive of the EV charger, necessary make-ready, and installation.
- For DCFC, ICF assumed that equipment would be able to deliver up to 150 kW, with a total cost of \$75,000 per unit. This estimate is informed by actual costs from Evergy installations to date, as well as data provided by various stakeholders across multiple jurisdictions, and includes the charging station, site make-ready, and installation costs.



In this analysis, ICF assumed the participants (EV drivers) would bear the burden of the residential charging infrastructure costs. To conservatively represent the impacts of the utility involvement in the market, ICF applied the commercial L2 and DCFC infrastructure costs as a cost to all Evergy customers. The estimated infrastructure costs include the EV charging equipment, make-ready (both customer-side and utility-side facilities), and equipment installation. It is important to note that actual infrastructure costs can vary significantly based on the project and site. Utility-side facilities may not be required in all applications. ICF leveraged actual cost data and insight from Evergy's charging station installation experience in addition to available cost figures from other sources to derive cost assumptions.

# 3. Summary Results

ICF's analysis demonstrates that there are net customer benefits associated with EV adoption within Evergy's Missouri Metro service territory. There is a net present value (NPV) of approximately \$22.9 million in customer benefits from 2021 through 2040 under the medium EV adoption scenario, which is equivalent to customer benefits of \$599 per EV deployed. It is important to note that this analysis does not include ancillary benefits, such as health and environmental benefits, that would likely increase the estimated benefits of EVs to customers. Other benefits not included are those resulting from improving the utility load factor and better distribution asset management.

Participants (EV drivers within Evergy's Missouri Metro service territory) benefit the most when EV pricing is assumed to be low and when they can take advantage of lower electric rates relative to gasoline prices. ICF estimates a NPV participant benefit of \$72.5 million, or \$1,896 per EV deployed, when the low incremental EV pricing scenario is used with the medium EV adoption scenario. This becomes a maximum NPV cost of \$164.8 million for EV drivers or -\$4,308 per EV deployed when the high incremental EV pricing assumption is employed.

The societal impacts of EV adoption are most sensitive to EV pricing. Under the low incremental EV pricing scenario and medium EV adoption scenario, ICF reports a net benefit to society of \$95.5 million, valued at approximately \$2,495 per EV deployed. However, as EV pricing increases to the high incremental cost, ICF reports net societal costs of \$141.9 million or -\$3,709 per EV deployed.

The subsections below review the variations observed in ICF's analysis across low, medium, and high scenarios for incremental EV pricing and EV adoption.

### **Variation in EV Pricing**

ICF's modeling is most sensitive to EV pricing (the capital costs to purchase an EV). ICF views this as reinforcement of the concept that increased adoption is needed to help reduce EV pricing through increased demand. In addition to efforts by the utility to support increased adoption, as well as technology advancements (e.g., batteries), ICF expects that more EVs available from automakers and government initiatives have the potential to increase demand and drive down costs. Furthermore, lower incremental EV pricing will also reduce the impact as the federal tax credit is phased out with higher adoption.



The tables below summarize the net societal, participant, and customer impacts across the low, medium, and high incremental EV pricing scenarios. The other parameters, including EV adoption and electricity rates, are unchanged.

EV Adoption	Medium Scenario			
EV Pricing	Low Scenario			
Rate (Res / Comm)	Residential, Small General Service, Medium General Service, Public Charging			
	Societal Participant Customer			
Net, \$M, NPV	\$95.5	\$72.5	\$22.9	
Per EV Deployed	\$2,495	\$1,896	\$599	

EV Adoption	Medium Scenario			
EV Pricing	Medium Scenario			
Rate (Res / Comm)	Residential, Small General Service, Medium General Service, Public Charging			
	Societal Participant Customer			
Net, \$M, NPV	-\$23.2	-\$46.1	\$22.9	
Per EV Deployed	-\$607	-\$1,206	\$599	

EV Adoption	Medium Scenario			
EV Pricing	High Scenario			
Rate (Res / Comm)	Residential, Small General Service, Medium General Service, Public Charging			
	Societal Participant Customer			
Net, \$M, NPV	-\$141.9	-\$164.8	\$22.9	
Per EV Deployed	-\$3,709	-\$4,308	\$599	



# **Variation by EV Adoption Scenarios**

The tables below show the variation in societal, participant, and customer impacts as a function of changing the rate of EV adoption in Evergy's Missouri Metro service territory across the low, medium, and high adoption scenarios. Other parameters—including EV pricing and rates—are otherwise unchanged. As EV adoption increases, so do the societal, participant, and customer net benefits.

EV Adoption	Low Scenario			
EV Pricing	Low Scenario			
Rate (Res / Comm)	Residential, Small General Service, Medium General Service, Public Charging			
	Societal Participant Customer			
Net, \$M, NPV	\$31.9	\$24.3	\$7.6	
Per EV Deployed	\$5,363	\$4,082	\$1,281	

EV Adoption	Medium Scenario			
EV Pricing	Low Scenario			
Rate (Res / Comm)	Residential, Small General Service, Medium General Service, Public Charging			
	Societal Participant Customer			
Net, \$M, NPV	\$95.5	\$72.5	\$22.9	
Per EV Deployed	\$2,495	\$1,896	\$599	

EV Adoption	High Scenario			
EV Pricing	Low Scenario			
Rate (Res / Comm)	Residential, Small General Service, Medium General Service, Public Charging			
	Societal	Participant	Customer	
Net, \$M, NPV	\$205.3	\$145.8	\$59.5	
Per EV Deployed	\$1,886	\$1,339	\$547	



#### **Conclusion**

Increased EV adoption with low incremental EV pricing will benefit EV drivers, Evergy's customers, and society throughout the Missouri Metro service territory. Figure 5 below highlights how the NPV benefits outweigh the costs from the societal, participant, and customer perspectives under the medium EV adoption scenario and low incremental EV pricing scenario. It is important to note that this analysis does not include ancillary benefits that would likely increase the estimated benefits of EVs to customers, including improving the utility load factor and better distribution asset management.

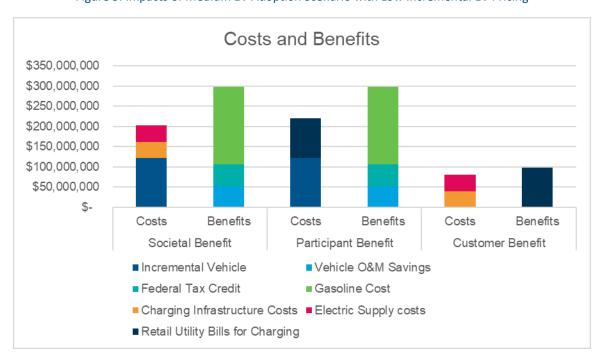


Figure 5. Impacts of Medium EV Adoption Scenario with Low Incremental EV Pricing





# Cost Effectiveness Evaluation of On-Road Transportation Electrification

**Evergy, Missouri West** 

February 2021

Prepared for:

Evergy

Prepared by:

ICF

# **Table of Contents**

Ex	ecutive Summaryecutive Summary	1
1.	Introduction	2
2.	Data & Assumptions	3
	Electric Vehicles	
	EV Pricing	3
	EV Purchase Incentives	4
	EV Operations and Maintenance Costs	4
	EV Adoption	5
	Fuel Pricing	6
	Electric Rates for EV Charging	6
	Energy Supply Costs	6
	Gasoline Pricing	6
	EV Charging Infrastructure	7
	Charging Infrastructure Deployment	7
	Charging Infrastructure Costs	8
3.	Summary Results	9
	Variation in EV Pricing	
	Variation by EV Adoption Scenarios	. 11
	Conclusion	. 12



# **List of Figures**

Figure 1. EV Incremental Pricing in ICF Modeling	3	
Figure 2. EPRI Evergy Missouri West EV Adoption Scenarios Used in ICF Modeling	5	
Figure 3. Level 2 Ports as a Function of EVs in Evergy's Missouri West Service Territory	7	
Figure 4. DC Fast Chargers as a Function of BEVs in Evergy's Missouri West Service Territory	8	
Figure 5. Impacts of Medium EV Adoption Scenario with Low Incremental EV Pricing		
List of Tobles		
List of Tables		
Table 1. Summary of Costs and Benefits	2	
Table 2. Gasoline Pricing Components used in ICF Modeling	6	
Table 3. Charging Infrastructure Costs used in ICF Modeling	8	



### **Executive Summary**

Evergy has identified critical investments in transportation electrification that will further enable electric vehicle (EV) adoption in its Missouri West service territory, including innovative programs focused on supporting charging infrastructure build-out across a variety of customer applications. This cost effectiveness evaluation (also referred to as a cost-benefit analysis) serves as an important background document supporting Evergy's investments. ICF's analysis shows that increased EV adoption can yield net societal and customer benefits, while also benefiting EV drivers—and that these benefits have the potential to increase with more rapid EV adoption. Evergy's proposed transportation electrification programs are important steps to realizing the broader benefits characterized in ICF's analysis.

**ICF's analysis concludes that all utility customers benefit from EV adoption.** Specifically, ICF estimates a net present value (NPV) of approximately \$8.4 million in customer benefits through 2040 under a medium EV adoption scenario, which is equivalent to customer benefits of \$335 per EV adopted.¹ Utility customers include all that pay Evergy for electrical service, including residential, commercial, and industrial sectors. This analysis employs the conservative assumption that all Evergy customers bear commercial charging infrastructure costs required to support the projected level of EV adoption.

In addition to the Evergy customer perspective, ICF considered the impact of EV adoption from participant and societal perspectives. For this analysis, a "participant" is defined as an EV driver in Evergy's service territory and "society" is defined as the general society within the Missouri West service territory. The societal benefits are primarily economic, though there are environmental benefits that are not financially quantified in this analysis.

ICF's analysis demonstrates a *societal* net benefit ranging from approximately \$1,582 per EV to \$5,305 per EV with a low incremental vehicle pricing scenario depending on the EV adoption scenario (i.e., low, medium, high).

Also with a low incremental vehicle pricing scenario, ICF's analysis demonstrates a *participant* net benefit ranging from approximately \$1,297 per EV to \$4,006 per EV depending on the EV adoption scenario. The benefit level is also dependent on whether participants can take advantage of federal tax incentives or lower cost non-residential charging (e.g., when a charging facility can reduce the fees it collects from EV drivers).

ICF's analysis does not include the potential benefits of improved utility load factor and avoided distribution costs through improved asset management associated with managed charging and other efforts to shift EV charging activity to off-peak periods. Even modest benefits from improved utility load factor and distribution asset management will likely offset any cost increases presented by ICF in this evaluation. Actively managing charging may also help decrease net societal costs by reducing the increased demand through better utilization of charging infrastructure. While it was not assessed as part of this cost effectiveness evaluation, multiple studies conducted by ICF and others demonstrate the

<sup>&</sup>lt;sup>1</sup> Across different assumptions, these benefits range from \$3.8 million to \$22.3 million. On a per vehicle basis, this benefit translates to between approximately \$285 and \$1,299 per EV adopted.



beneficial impact of managed charging. A comparison between the costs of charging that increases peak demand compared to no impacts on peak demand provides a proxy for potential benefits from managed charging.

# 1. Introduction

Evergy has identified multiple investments in transportation electrification that will further encourage EV adoption in Missouri. With the help of Evergy's Clean Charge Network, the EV market in Evergy's Missouri West service territory has grown over the past five years, with EVs on the road increasing by 377% from 203 EVs in 2015 to 969 EVs in September, 2020.<sup>2</sup> Roughly 55% of those light-duty EVs are battery electric vehicles (BEVs) and 45% of EVs are plug-in hybrid electric vehicles (PHEVs).

This cost effectiveness evaluation serves as an important background document supporting Evergy's development of innovative programs and infrastructure investments to encourage EV adoption in its Missouri West service territory. This analysis focuses on light-duty vehicles, currently the industry sector with the greatest opportunity to electrify, though medium-duty and heavy-duty vehicle electrification opportunities are emerging.

Table 1 below summarizes the costs and benefits for each of the three perspectives—societal, participant (or EV driver), and customer—considered in this analysis, with costs listed in red (C) and benefits listed in green (B). It is important to note that non-monetized benefits that are sometimes considered in the societal cost test, such as emission reductions, were not incorporated into this cost effectiveness evaluation. The analysis considers the impacts of increased EV adoption from 2021 through 2031, and across the added vehicles' lifespans through 2041. The ongoing costs and benefits are indicated in Table 1 with asterisks.

Table 1	I. Summar	y ot	Costs	and	Benefits

	Costs		Benefits			
<b>Energy Costs</b>	Societal	Participant	Customer	Societal	Participant	Customer
Energy Supply*	С		С			
Capacity Supply*	С		С			
Retail Electricity Bills*		С				В
Vehicle Costs						
Incremental Vehicle Price	С	С				
Federal Tax Credit				В	В	
O&M Costs*				В	В	
Avoided Gasoline Costs*				В	В	
Charging Infrastructure						
Costs						
Level 2 Residential	С	С				
Level 2 Nonresidential	С		С			
DC Fast Charging (DCFC)	С		С			

<sup>&</sup>lt;sup>2</sup> EPRI provided Evergy historical data and projection estimates data for EV populations, sales, and emission reductions in September 2020.



There are additional climate and public health benefits associated with EVs that are not financially quantified in this analysis. For example, the Electric Power Research Institute, Inc. (EPRI) estimates between 2,798 and 130,483 metric tons of greenhouse gases could be reduced annually through increased EV adoption within Evergy's Missouri West service territory.<sup>3</sup>

Section 2 of this report provides an overview of data and assumptions employed in the analysis and Section 3 summarizes ICF's findings.

# 2. Data & Assumptions

#### **Electric Vehicles**

# **EV Pricing**

The rate of anticipated decline of EV pricing has become a subject of considerable debate, particularly because of recent market research conducted by analysts such as Bloomberg New Energy Finance (BNEF). BNEF continues to forecast rapidly declining battery prices, which contrasts sharply with more conservative estimates from the U.S. Energy Information Administration (EIA), as outlined in the Annual Energy Outlook (AEO). The range of EV pricing assumptions makes for difficult choices in cost-benefit analyses; in this analysis, ICF used three different pricing outlooks. Figure 1 shows the assumed low, medium, and high EV incremental price trajectories employed in this analysis.

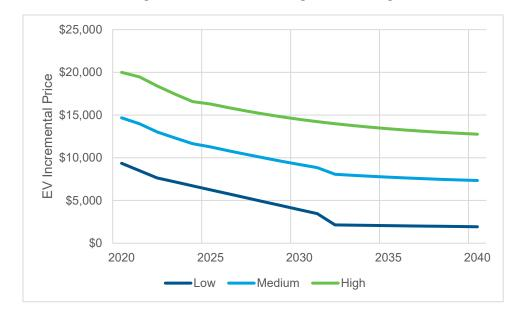


Figure 1. EV Incremental Pricing in ICF Modeling

<sup>&</sup>lt;sup>3</sup> EPRI provided Evergy historical data and projection estimates data for EV populations, sales, and emission reductions in September 2020.



The low EV incremental pricing (see dark blue line in Figure 1) is consistent with a methodology that ICF developed in partnership with E3 and MJ Bradley as part of a cost-benefit analysis of EV adoption in New York State.<sup>4</sup> In that case, the project team modeled incremental EV pricing based on the cost of the "glider" (a simple vehicle chassis and body) and the cost of batteries (\$/kWh), electric drive train (\$/kW), and gasoline drivetrain (for PHEVs, in units of \$/kW). The incremental vehicle pricing of the Ford Fusion was used as a baseline.

The high EV incremental pricing is consistent with 2020 AEO projections (see green line in Figure 1) across the various light-duty vehicle segments included in EIA's modeling.

The medium EV incremental pricing is an average of the low and high projections.

#### **EV Purchase Incentives**

ICF assumed that the federal EV tax credit (i.e., the Qualified Plug-in Electric Drive Motor Vehicle Credit) will be available until 2025. Note, however, that the federal tax credit has a nuanced sunset provision—the tax credit is phased out for each manufacturer based on total vehicle sales. The phase-out is described here:

The qualified plug-in electric drive motor vehicle credit phases out for a manufacturer's vehicles over the one-year period beginning with the second calendar quarter after the calendar quarter in which at least 200,000 qualifying vehicles manufactured by that manufacturer have been sold for use in the United States (determined on a cumulative basis for sales after December 31, 2009) ("phase-out period"). Qualifying vehicles manufactured by that manufacturer are eligible for 50 percent of the credit if acquired in the first two quarters of the phase-out period and 25 percent of the credit if acquired in the third or fourth quarter of the phase-out period. Vehicles manufactured by that manufacturer are not eligible for a credit if acquired after the phase-out period.<sup>5</sup>

Tesla and General Motors have already passed the 200,000-vehicle threshold. Given that there is no specific date for a phase out of the federal tax credit, ICF assumed that it would be available through 2025.

#### **EV Operations and Maintenance Costs**

Market research indicates that EVs have lower operations and maintenance (O&M) costs than conventional vehicles because of fewer oil changes, less wear and tear on brakes, and other factors. These cost savings are in addition to those related to avoided gasoline fuel costs. For the purposes of this analysis ICF used maintenance cost assumptions from the Argonne National Laboratory's Alternative Fuel Life-Cycle Environmental and Economic Transportation (AFLEET) tool. ICF assumed a 1.7 cents per

<sup>&</sup>lt;sup>5</sup> Internal Revenue Service. Plug-In Electric Drive Vehicle Credit (IRC 30D), Accessed January 2021 online via <a href="https://www.irs.gov/businesses/plug-in-electric-vehicle-credit-irc-30-and-irc-30d">https://www.irs.gov/businesses/plug-in-electric-vehicle-credit-irc-30-and-irc-30d</a>.



<sup>&</sup>lt;sup>4</sup> See Benefit-Cost Analysis of Electric Vehicle Deployment in New York State, February 2019, https://www.nyserda.ny.gov/-/media/Files/Publications/Research/Transportation/19-07-Benefit-Cost-Analysis-EV-Deployment-NYS.pdf

mile difference between EVs and conventional vehicles; assuming 13,000 annual vehicles miles traveled (VMT), which results in \$221 O&M savings per vehicle per year.

## **EV Adoption**

Like forecasting battery EV pricing trajectories, EV adoption trajectories can stir considerable debate among stakeholders—including advocates and detractors of electrification alike. EPRI provided low, medium, and high EV population projections with their associated energy (MWh) impacts for each Evergy jurisdiction past 2019. ICF used these projections to estimate year-by-year EV adoption out to 2040 within the Evergy Missouri West service territory for this analysis. Figure 2 shows EPRI's low, medium, and high EV adoption scenarios.

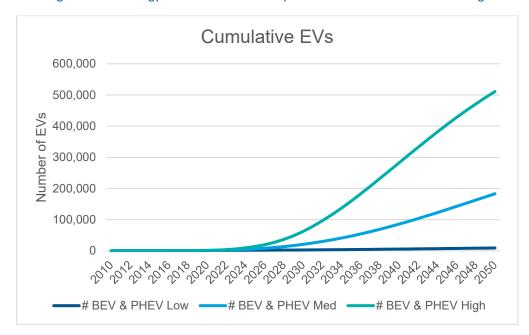


Figure 2. EPRI Evergy Missouri West EV Adoption Scenarios Used in ICF Modeling

ICF explored potential market impacts of the Coronavirus pandemic on these EV projections, and while there may be short-term impacts, the long-term impacts were not significant enough to warrant adjusting the original EPRI projections. It is also anticipated that the pandemic may not impact electric car sales as much as the overall passenger car market.<sup>7</sup>

<sup>&</sup>lt;sup>7</sup> As shown in IEA's Global EV Outlook 2020, <a href="https://www.iea.org/reports/global-ev-outlook-2020">https://www.iea.org/reports/global-ev-outlook-2020</a>



<sup>&</sup>lt;sup>6</sup> EPRI EV projections use the methodology outlined in "Plug-in Electric Vehicle Market Projections: Scenarios and Impacts," Report 3002011613 (December 2017). EPRI calibrates projections based on county-level EV registration data

# **Fuel Pricing**

# **Electric Rates for EV Charging**

ICF's modeling uses a weighted mix of residential and commercial rates to reflect the distribution of a typical EV's charging load profile. EPRI and Evergy provided the charging load profiles used in this analysis, which estimate that typical EVs use 70% residential charging, 20% workplace charging, and 10% public charging. ICF used Evergy's Missouri West Residential, Small General Service, and Public Charging rates, which resulted in an average rate of \$0.09/kWh. Further, ICF escalated residential rates in line with electric supply cost escalation rates at an average annual rate of 3%. This is intended to be a conservative assumption and does not reflect Evergy's expectations for future retail rates.

# **Energy Supply Costs**

To calculate the incremental dollar costs to society and the utility customer resulting from the changes in electrical loads, ICF used energy supply costs—including the energy costs and capacity costs. Evergy provided the energy supply costs and projections used in this analysis. Evergy's energy costs are sourced from the Integrated Resource Plan 2020 Annual Update, which developed a Southwest Power Pool Locational Marginal Prices forecast.8 Capacity costs are sourced from the Missouri Energy Efficiency Investment Act (MEEIA) Cycle 3 plan, which was approved in December 2019.9

#### **Gasoline Pricing**

Gasoline pricing assumptions were developed using a combination of wholesale gasoline pricing, EIA projections for the 2020 AEO, and applicable state and federal taxes. Table 2 below summarizes the gasoline pricing assumptions applied in the modeling.

Table 2. Gasoline Pricing Components used in ICF Modeling

Parameter	Description
Wholesale price of gasoline	ICF used 2020 national average for wholesale gasoline prices and projected based on energy prices reported for the Transportation sector from the AEO 2020 Reference Case. Inclusive of Distribution & Marketing Costs.
Federal excise tax	Held constant at 18.4 ¢/gallon.
State (MO) gasoline taxes	Held constant at 17.0 ¢/gallon.

<sup>&</sup>lt;sup>9</sup> Missouri Public Service Commission Case No. EO-2019-0133.



<sup>&</sup>lt;sup>8</sup> Missouri Public Service Commission Case No. EO-2020-0281.

# **EV Charging Infrastructure**

# **Charging Infrastructure Deployment**

ICF developed assumptions for the quantity of chargers needed to support the EPRI EV adoption scenarios based on outputs from the National Renewable Energy Laboratory's EVI-Pro Lite tool. <sup>10</sup> These projections vary by level of charging (Level 2 and DCFC) and by charging location (residential and non-residential).

- For residential charging, ICF assumed 20% of single-family homes and 10% of multi-family homes with EVs will upgrade to Level 2 charging through 2035. Past 2035 this factor increases to 40% for single-family homes and 25% of multi-family homes. These estimates are based on feedback and territory insights from Evergy.
- For non-residential Level 2 charging, ICF fit a curve to outputs from the EVI-Pro Lite tool across different EV adoption rates for the city of St. Joseph to estimate the amount of public and workplace charging that would be needed (see Figure 3).

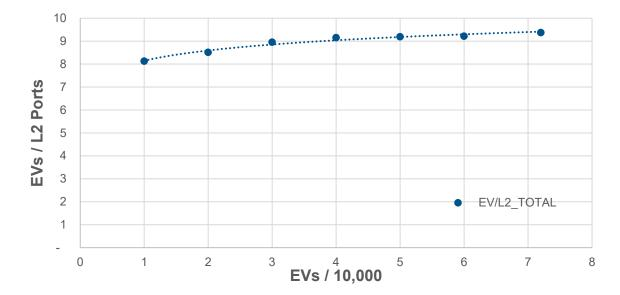


Figure 3. Level 2 Ports as a Function of EVs in Evergy's Missouri West Service Territory

<sup>&</sup>lt;sup>10</sup> Electric Vehicle Infrastructure Projection Tool (EVI-Pro) Lite, via the Alternative Fuels Data Center, accessible online at <a href="https://afdc.energy.gov/evi-pro-lite">https://afdc.energy.gov/evi-pro-lite</a>.



• For DCFC (assumed to be units providing at least 50 kW), ICF fit a curve to outputs from the EVI-Pro Lite tool across different BEV adoption rates for St. Joseph to estimate the amount of DCFCs that would be needed (see Figure 4).

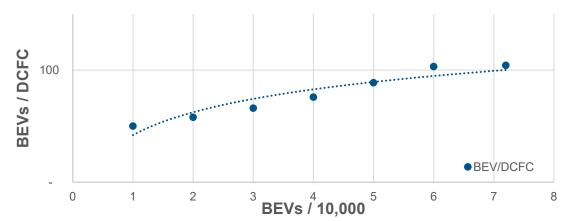


Figure 4. DC Fast Chargers as a Function of BEVs in Evergy's Missouri West Service Territory

These relationships were used to estimate the quantity of Level 2 ports and DCFCs that would need to be installed to support the projected EV adoption in Evergy's Missouri West service territory.

# **Charging Infrastructure Costs**

ICF's analysis applied the following cost assumptions for residential charging, commercial (non-residential) charging, and DC fast charging infrastructure.

Charger Type	Ports per EVSE	Cost Assumption
Residential L1	N/A	\$0
Residential L2	1	\$1,200
Commercial L2	2	\$14,000
DCFC	1	\$75,000

Table 3. Charging Infrastructure Costs used in ICF Modeling

- For residential charging installations, ICF assumed a total cost to the EV driver of \$1,200, including \$500 for the charger and total installation costs of \$700 per Level 2 charger. ICF assumed Level 1 infrastructure would utilize existing outlets at no cost.
- For commercial charging installations, ICF used data provided by various stakeholders across multiple jurisdictions, including actuals from Evergy installations to date, concluding that the average cost for Level 2 dual-port installations was around \$14,000. This cost is inclusive of the EV charger, necessary make-ready, and installation.
- For DCFC, ICF assumed that equipment would be able to deliver up to 150 kW, with a total cost of \$75,000. This estimate is informed by actual costs from Evergy installations to date, as well as data provided by various stakeholders across multiple jurisdictions, and includes the charging station, site make-ready, and installation costs.



In this analysis, ICF assumed the participants (EV drivers) would bear the burden of the residential charging infrastructure costs. To conservatively represent the impacts of the utility involvement in the market, ICF applied the commercial L2 and DCFC infrastructure costs as a cost to all Evergy customers. The estimated infrastructure costs include the EV charging equipment, make-ready (both customer-side and utility-side facilities), and equipment installation. It is important to note that actual infrastructure costs can vary significantly based on the project and site. Utility-side facilities may not be required in all applications. ICF leveraged actual cost data and insight from Evergy's charging station installation experience in addition to available cost figures from other sources to derive cost assumptions.

# 3. Summary Results

ICF's analysis demonstrates that there are net customer benefits associated with EV adoption within Evergy's Missouri West service territory. There is a net present value (NPV) of approximately \$8.4 million in customer benefits from 2021 through 2040 under the medium EV adoption scenario, which is equivalent to customer benefits of \$335 per EV deployed. It is important to note that this analysis does not include ancillary benefits, such as health and environmental benefits, that would likely increase the estimated benefits of EVs to customers. Other benefits not included are those resulting from improving the utility load factor and better distribution asset management.

Participants (EV drivers within Evergy's Missouri West service territory) benefit the most when EV pricing is assumed to be low and when they can take advantage of lower electric rates relative to gasoline prices. ICF estimates a NPV participant benefit of \$42 million, or \$1,675 per EV deployed, when the low incremental EV pricing scenario is used with the medium EV adoption scenario. This becomes a maximum NPV cost of \$109 million for EV drivers or -\$4,366 per EV deployed when the high incremental EV pricing assumption is employed.

The societal impacts of EV adoption are most sensitive to EV pricing. Under the low incremental EV pricing scenario and medium EV adoption scenario, ICF reports a net benefit to society of \$50.4 million, valued at approximately \$2,010 per EV deployed. However, as EV pricing increases to the high incremental cost, ICF reports net societal costs of \$101.1 million or nearly -\$4,031 per EV deployed.

The subsections below review the variations observed in ICF's analysis across low, medium, and high scenarios for incremental EV pricing and EV adoption.

# **Variation in EV Pricing**

ICF's modeling is most sensitive to EV pricing (the capital costs to purchase an EV). ICF views this as reinforcement of the concept that increased adoption is needed to help reduce EV pricing through increased demand. In addition to efforts by the utility to support increased adoption, as well as technology advancements (e.g., batteries), ICF expects that more EVs available from automakers and government initiatives have the potential to increase demand and drive down costs. Furthermore, lower incremental EV pricing will also reduce the impact as the federal tax credit is phased out with higher adoption.



The tables below summarize the net societal, participant, and customer impacts across the low, medium, and high incremental EV pricing scenarios. The other parameters, including EV adoption and electricity rates, are unchanged.

EV Adoption	Medium Scenario			
EV Pricing	Low Scenario			
Rate (Res / Comm)	Residential, Small General Service, Public Charging			
	Societal	Participant	Customer	
Net, \$M, NPV	\$50.4	\$42	\$8.4	
Per EV Deployed	\$2,010	\$1,675	\$335	

EV Adoption	Medium Scenario			
EV Pricing	Medium Scenario			
Rate (Res / Comm)	Residential, Small General Service, Public Charging			
	Societal	Participant	Customer	
Net, \$M, NPV	-\$25.3	-\$33.7	\$8.4	
Per EV Deployed	-\$1,010	-\$1,345	\$335	

EV Adoption	Medium Scenario			
EV Pricing	High Scenario			
Rate (Res / Comm)	Residential, Small General Service, Public Charging			
	Societal	Participant	Customer	
Net, \$M, NPV	-\$101.1	-\$109.5	\$8.4	
Per EV Deployed	-\$4,031	-\$4,366	\$335	



# **Variation by EV Adoption Scenarios**

The tables below show the variation in societal, participant, and customer impacts as a function of changing the rate of EV adoption in Evergy's Missouri West service territory across the low, medium, and high adoption scenarios. Other parameters—including EV pricing and rates—are otherwise unchanged. As EV adoption increases, so do the societal, participant, and customer net benefits.

EV Adoption	Low Scenario	Low Scenario			
EV Pricing	Low Scenario	Low Scenario			
Rate (Res / Comm)	Residential, Small General	Residential, Small General Service, Public Charging			
	Societal	Participant	Customer		
Net, \$M, NPV	\$15.6	\$11.8	\$3.8		
Per EV Deployed	\$5,305	\$4,006	\$1,299		

EV Adoption	Medium Scenario			
EV Pricing	Low Scenario			
Rate (Res / Comm)	Residential, Small General Service, Public Charging			
	Societal	Participant	Customer	
Net, \$M, NPV	\$50.4	\$42	\$8.4	
Per EV Deployed	\$2,010	\$1,675	\$335	

EV Adoption	High Scenario			
EV Pricing	Low Scenario			
Rate (Res / Comm)	Residential, Small General Service, Public Charging			
	Societal	Participant	Customer	
Net, \$M, NPV	\$123.6	\$101.3	\$22.3	
Per EV Deployed	\$1,582	\$1,297	\$285	



# **Conclusion**

Increased EV adoption with low incremental EV pricing will benefit EV drivers, Evergy's customers, and society throughout the Missouri West service territory. Figure 5 below highlights how the NPV benefits outweigh the costs from the societal, participant, and customer perspectives under the medium EV adoption scenario and low incremental EV pricing scenario. It is important to note that this analysis does not include ancillary benefits that would likely increase the estimated benefits of EVs to customers, including improving the utility load factor and better distribution asset management.

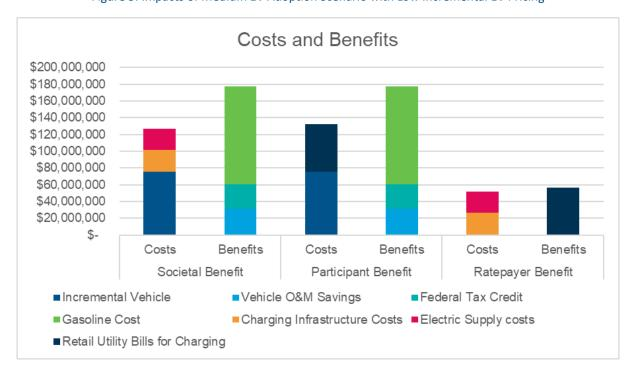


Figure 5. Impacts of Medium EV Adoption Scenario with Low Incremental EV Pricing





# **Appendix D. Technology Overview**

### D.1 Vehicle Technology

Transportation electrification involves the use of electricity to power vehicles and other modes of transportation, either completely or in part. Battery electric vehicles (BEVs) are powered by an electric motor using stored energy in an onboard battery pack instead of a conventional internal combustion engine (ICE) fueled by gasoline or diesel fuel. Plug-in hybrid electric vehicles (PHEVs) are powered by both an electric battery and an ICE. Typically, BEVs and PHEVs are collectively referred to as "EVs." To charge the battery, EVs must be plugged into an outlet or charging equipment, also called electric vehicle supply equipment (EVSE).

Because EVs run on electricity, EVs emit less (or no) exhaust emissions and are more energy efficient compared to ICE vehicles. The absence of an engine means that BEVs do not contain the typical liquid fuel components, such as a fuel pump, fuel line, or fuel tank. As a result, BEVs have fewer moving parts and require less maintenance than ICE vehicles.

Although passenger vehicles constitute the largest share of EV sales today, other vehicle segments and applications are rapidly electrifying. In particular, urban transit buses, school buses, commercial vans, light trucks, and a variety of off-road vehicles are increasingly becoming commercially available. At the time of this filing, heavy-duty vehicles including refuse and short-haul freight trucks are in demonstration stages and are expected to follow the first wave of commercial EVs.<sup>95</sup>

### D.2 Charging Technology

EV customers have several charger options that deliver charging speed and efficiency at incrementally higher power rating levels. Each of these charging levels serve different vehicle applications and use cases, with L1 and L2 dominant in home and workplace charging, L2 and DCFC suitable for public charging, and both L2 and DCFC needed for fleet charging. Currently the most common EV charging levels are:

- **Level 1 (L1):** This refers to charging via a standard 120 V outlet. L1 charging is capable of charging at a rate of approximately 3-5 miles of range per hour. <sup>96</sup> L1 charging remains a viable home charging option for EV owners who drive relatively few miles per day.
- Level 2 (L2): This refers to charging at a voltage between 208 and 240 V. L2 charging is capable of charging at a rate of 8-24 miles of range per hour depending on the EV and charging circuit amperage. P2 L2 charging is suitable for most charging events in which the driver may be parked for several hours at long dwell time locations like home or the workplace. In addition, L2 charging has the advantage of being approximately 7-15% more energy efficient than L1 charging.

https://assets.ctfassets.net/ucu418cgcnau/32ufyOQrIVPevk1S5WcSQK/2b072efaf3986cfcba1d4785726098fd/D2-5 A Comparison of AC Level 1 and 2 Charging - EPRI IWC.pdf.



<sup>&</sup>lt;sup>95</sup> CALSTART, "Drive to Zero's Zero-emission Technology Inventory (ZETI) Tool Version 5.9." Available at: <a href="https://globaldrivetozero.org/tools/zero-emission-technology-inventory/">https://globaldrivetozero.org/tools/zero-emission-technology-inventory/</a>.

<sup>96</sup> EPRI, "Consumer Guide to EV Charging", 2019, p. 4. Available at: https://www.epri.com/research/products/000000003002016961

<sup>&</sup>lt;sup>98</sup> Nissan, "Level 1 vs Level 2 EVSE Energy Consumption of Production EVs" 2020, p. 10.
Available at:



• Direct Current Fast Charging (DCFC): In addition to the more common L1 and L2 charging, the demand for DCFC is increasing to meet the needs of current and future EV drivers. DCFC refers to charging at much higher voltages and currents compared to L1 and L2 charging. DCFC can charge compatible EVs at a rate over 10 times faster than L2 charging, thereby supporting long distance travel via EV. DCFCs are attractive because they can deliver a full battery charge in approximately 30 minutes, depending on the type of EV, battery size, and state-of-charge, which is similar to fueling an ICE at a gas station. DCFCs are particularly important for users such as fleet vehicles, long-distance highway drivers, and rideshare drivers who need to return to their routes quickly. Compared to L2 charging stations, DCFCs are more expensive to install and have a more intense power demand.

Connector Types: It is worth noting that not all EVs on the road are compatible with all chargers and station types, as a result of automakers making different choices regarding the use of disparate industry standards for charging equipment and connectors. SAE J1772 connectors are generally compatible with all EV, while only some EVs can be charged with CHAdeMO or SAE CCS Combo connector types for DCFC. Tesla HPWC and Supercharger connections are only compatible with Tesla models.<sup>99</sup> Additionally, PHEVs commercially available today cannot use DCFC. Given these differences, the mix of charging types needed will continue to evolve according to the stock of EVs on the road.

<sup>&</sup>lt;sup>99</sup> ChargeHub, "2020 Guide On How To Charge Your Electric Car With Charging Stations," 2020. Available at: <a href="https://chargehub.com/en/electric-car-charging-guide.html">https://chargehub.com/en/electric-car-charging-guide.html</a>.





# **Appendix E. Evergy's Transportation Electrification Experience**

# E.1 Clean Charge Network

At the time of the Clean Charge Network (CCN) launch in 2015, Evergy provided the largest utility-owned and operated public network of EV charging stations in the country. The Company's vision when launching the CCN was to address the barriers to widespread electric vehicle (EV) adoption by establishing a network of public charging stations to help address range anxiety and charging access concerns.

In the five years since the CCN launched, Evergy observed significant growth in EV adoption, charging session, energy consumption, unique drivers, and charging utilization. Today, the CCN supports more than 8,000 EVs in operation across the entire Evergy service territory, which represents a 620% increase compared to a 2014 baseline prior to the program's launch.<sup>100</sup>

To date, approximately 50% of CCN EV charging stations have been installed at locations that primarily support driver workplace charging. Approximately 42% of stations have been installed at retail and other public venues, and 8% of CCN EV chargers have been installed at multi-family locations.

#### E.2 Partnerships and Collaborations

Evergy works with customers to support their transportation electrification (TE) efforts. This includes transit agencies, commercial fleets, and individual EV drivers. Evergy also recognizes the value of sharing knowledge with other utilities and organizations pursuing TE in some way. Evergy staff participate in industry working groups, present information in public forums, and respond to inquiries about Evergy's experience.

In addition, as mentioned in this report, Evergy is partnering with other utilities through the Midwest Memorandum of Cooperation. Other partners to this memorandum of cooperation include Ameren Missouri, Ameren Illinois, Consumers Energy, DTE Energy, and Oklahoma Gas and Electric, demonstrating the growing support across the region for further TE actions by utilities.

#### E.3 Evergy Fleet Commitments

Evergy recognizes the value of leading by example, as well as testing technology with our customers. Evergy's own fleet electrification goal is that 100% of new light-duty vehicle purchases by 2030 will be electric. In addition, Evergy plans to electrify 35% of its overall vehicle fleet including light-duty, medium-duty, and heavy-duty vehicles by 2030.

<sup>&</sup>lt;sup>100</sup> Based on EPRI vehicles in operation data, as of September 2020.





#### E.4 Building Awareness

Evergy has significant experience educating and building awareness among customers to support EV adoption. Since the launch of the CCN, Evergy has found that education is one of the most impactful activities that a utility can do, as the Company is well-connected to customers and able to fill a knowledge and education gap about EVs and EV charging that few parties can offer. Select activities that demonstrate Evergy's experience are summarized below.

#### E.4.1 CCN Website and Advertising

When designing the digital website and advertising opportunities for the launch of the CCN, it became clear there was not a one-stop-shop where online visitors — in Kansas City and elsewhere — could get a full picture of the idea of driving electric and gain information about available models. While there are many excellent online resources about EVs, some are too technical for the typical consumer, some focus on a specific vehicle and not the full breadth of options available, and some share information but not in a consumer-benefit focused fashion. Evergy deployed microtargeting to direct the ads to reach those already in the car-buying cycle. Tactics included Gmail sponsored ads (on a charge-per-click basis), Cars.com ads, paid search, automotive site retargeting, and sponsored Facebook posts. The team supplemented these digital efforts with a bill insert, kiosk advertisements in the busy Power & Light District and a digital billboard. District and a digital billboard.

#### E.4.2 Dealer/Manufacturer Partnerships

To continue the education outreach started in the CCN's first year, Evergy conducted a training program to educate salespeople at local dealerships on the CCN, tax discounts, and EV selling tips. Store-front and waiting room advertising materials supplemented the training, and dealerships who became Clean Charge "certified" could earn financial incentives for selling allelectric cars. The CCN also capitalized on a long-term partnership with Nissan, becoming the first utility in the country to offer a manufacturer level group buy discount-on the new Nissan LEAF. This Nissan-funded program, which offered KCP&L customers \$10,000 off the retail price, sold 211 Nissan LEAFs in a five-month period. For reference, five LEAFs were sold in the region the previous entire year. The campaign was deemed so successful that Nissan rolled it out to other utilities across the country. 102

#### E.4.3 Community Events

Though its primary focus is on drivers already in the buying cycle, Evergy continues to seed the pipeline by building awareness about the idea of driving electric at community and corporate events. Outreach activities include mini electric car shows at the Kansas City River Market, Earth Day fairs and weekend-long festivals.

Evergy realized early on that EV drivers are a valued resource in the outreach arsenal. These individuals are passionate, incredibly knowledgeable about the specifics of driving electric, and willing to go above and beyond to help share information about EVs. The Evergy communications team developed a CCN affinity group and have continually engaged EV drivers.

<sup>101</sup> KCP&L, "Ahead of the Charge: How KCP&L Helped Transform Kansas City into an EV Mecca," 2018. Available at: <a href="https://cleanchargenetwork.com/wp-content/uploads/2018/10/CCN-White-Paper.pdf">https://cleanchargenetwork.com/wp-content/uploads/2018/10/CCN-White-Paper.pdf</a>.
102 ibid





# Appendix F. Stakeholder Letters of Support





Feb. 1, 2021

Missouri Public Service Commission 200 Madison St. Jefferson City, MO 65101

Re: Letter of Support for Case # ET-2021-0151

Evergy Transportation Electrification Proposed Programs

Dear Chairman Silvey and Commissioners:

On behalf of the Kansas City Area Transportation Authority, we submit this Letter of Support as a customer in the above-captioned proposal, and a ready recipient of the benefits and vision behind Evergy's Transportation Electrification proposal.

KCATA's mission is to connect people to opportunities. We continue to serve essential workers through the pandemic and our Zero Fare program ensures equitable access to public transportation.

Our current initiatives include partial electrification of our 200+ vehicle fleet and modernization of our Central Services Complex to accommodate fleet charging solutions and on-site generation.

We are confident in the success of Evergy's proposal because it includes the following:

- Lower emissions for customers and the community
- Ensures benefits of transportation electrification are equitably distributed
- Will allow KCATA to reduce our costs and emissions

We strongly endorse Evergy's proposal and urge your serious consideration for approval. We appreciate and look forward to seeing Evergy's implementation of the proposed transportation electrification program and the benefits that it will provide to program participants, customers, and Missouri residents.

Thank you for your consideration.

Sincerely,

an m

Robbie Makinen

cc: Nick Voris, Evergy

600 Broadway, Suite 200 Kansas City, Missouri 64105-1659

816-474-4240 816-421-7758 FAX www.marc.org



January 20, 2021

Missouri Public Service Commission 200 Madison St. Jefferson City, MO 65101

Re: Letter of Support for Evergy's Transportation Electrification Proposed Programs (Case # ET-2021-0151)

Dear Chairman Silvey and Commissioners:

The Mid-America Regional Council (MARC) Air Quality Forum, created in accordance with Section 174 of the Clean Air Act to coordinate the development and implementation of air quality policy in the Greater Kansas City region, offers this letter of support for Evergy's Transportation Electrification proposal.

According to the Kansas City Regional Greenhouse Gas Inventory, on-road transportation accounts for 34% of all greenhouse gas emissions. And, we know that transportation contributes significantly to regional ozone pre-cursor emissions and particulate matter in the region, a detriment to the public health of residents. The vision underlying Evergy's Transportation Electrification proposal directly addresses these concerns and is highly aligned with the vision and strategy of MARC's Clean Air Action Plan (2018), Smart Moves 3.0: Regional Transit and Mobility Plan (2017), the Connected KC 2050 Regional Transportation Plan (2020) and the regional Climate Action Plan (2021). All of these plans call for aggressive electrification of the fleet—including personal, municipal, transit and commercial vehicles—to meet critical greenhouse gas mitigation targets and further improve the quality of the air we breathe. The current pace of electrification is slow, which we believe is partially attributable to the costs of upgrading home electric circuits, costs of installing charging stations, and caps limiting Evergy's expansion of the Clean Charge network.

We believe that Evergy's proposal represents a critical step towards fleet electrification which will enhance air quality, promote economic development, reduce transportation and energy costs, take advantage of existing grid flexibility, improve the equity of access to charging infrastructure and advance community resilience.

We strongly endorse Evergy's proposal and urge your serious consideration for approval. We appreciate and look forward to the implementation of this proposal and the benefits that it will provide to program participants, customers, and Missouri residents.

Thank you for your consideration.

Total Burnet

Sincerely,

**Scott Burnett** 

County Legislature, Jackson County, Missouri Missouri Co-Chair, MARC Air Quality Forum Angela Markley

Commissioner, Unified Government of Wyandotte County/Kansas City, Kansas Kansas Co-Chair, MARC Air Quality Forum

Angela Robinson Markley

Cc: Nick Voris, Evergy





ClimateActionKC

February 3, 2021

Missouri Public Service Commission 200 Madison St. Jefferson City, MO 65101

Re: Letter of Support for Evergy's Transportation Electrification Proposed Programs

#### Dear Chairman Silvey and Commissioners:

Climate Action KC (CAKC) is dedicated to supporting the expansion of electric vehicle infrastructure and incentives throughout the Kansas City metropolitan region. In our regional <u>Climate Action Plan</u>, CAKC prioritizes expansion of EV charging infrastructure, improving access to low-income communities, and municipal fleet electrification. While we know that more concentrated, mixed land use is critical to reducing vehicle-related emissions, electric vehicle technology has the potential to greatly reduce emissions produced by the transportation sector. Emissions modeling by the Mid America Regional Council (MARC) indicates that electrification of 75% of our passenger and freight vehicles would reduce greenhouse gas emissions by 35% from 2015 levels.

To effectively support the efficient electrification of public and private vehicles, accessible charging infrastructure needs to be deployed effectively throughout the region. Thanks to ongoing public, private, and utility investments, the electric vehicle network across the Kansas City region covered by Evergy has grown substantially in recent years, but gaps remain in the system, especially in lower-income communities and neighborhoods. Continued growth of this system, paired with Evergy's recent communities to increasing electricity generated by renewable energy sources, ensures that more of our communities stand to benefit from access to clean technology and infrastructure. Reducing fossil fuel emissions generated by passenger vehicles and electricity production also reduces low atmosphere smog (particulate, ozone, nitrogen oxide, and other heavy chemicals), which yields two important results: improving the health of our citizenry through reductions in asthma and other respiratory illnesses, and reducing the urban heat-island effect, which is one of the greatest climate change risks to our region.

CAKC supports identifying and prioritizing EV charging station opportunities and potential funding sources and supports direct incentives for electric vehicles on the local, state, and federal level. As an equitable consideration, CAKC supports purchase incentives for used and new EVs and EV carsharing to increase access to low-income communities. Expanding charging infrastructure to underserved communities should be prioritized after extensive neighborhood engagement, outreach, and input.

CAKC further supports educating public agencies about funding opportunities for alternative fuel vehicle purchasing and encourages the submission of applications for this funding. Additionally, CAKC supports informing local governments about purchasing electric vehicles through the Kansas City Regional Purchasing Cooperative (KCRPC).

We appreciate your consideration of these priorities and look forward to working together as a region toward these shared goals.

With Gratitude, The Climate Action KC Executive Board

MICHAEL L. PARSON
Governor
ROBERT B. DIXON

ROBERT B. DIXON
Director

1/29/2021

Missouri Public Service Commission 200 Madison St. Jefferson City, MO 65101

Re: Letter of Support for Case # ET-2021-0151

**Evergy Transportation Electrification Proposed Programs** 

Dear Chairman Silvey and Commissioners:

On behalf of the Department of Economic Development, we submit this Letter of Support for the above-captioned proposal, and the benefits and vision behind Evergy's Transportation Electrification proposal.

Our mission is to Help Missourian's Prosper. We accomplish that through efforts to create an environment supporting growth by our diverse industries and communities, developing a talented and skilled workforce, and maintaining a high quality of life.

Our strengths in the automotive sector make us keenly aware of the current initiatives across all manufacturers to add capacity in the electric vehicle segments. Our organization and partners across the state are looking proactively at the supply chain needs as well as the customer options and infrastructure that will assist in attracting additional investments to the state.

We are confident in the success of Evergy's proposal and look forward to program benefits including:

- Supports a valuable strategic vision for economic development purposes
- Serves diverse customer use cases informed by market demand
- Provides for a flexible grid and potential downward pressure on rates

We strongly endorse Evergy's proposal and appreciate your careful consideration for approval. We look forward to seeing Evergy's implementation of the proposed transportation electrification program and the benefits that it will provide to program participants, customers, and Missouri residents.

Thank you for your consideration.

Mark Stombaugh

Sincerely,

Mark Stombaugh

Regional Engagement Division Director

Cc: Nick Voris, Evergy



#### **Board of Directors**

Bob Berkebile
BNIM Architects

Steve DiGiacinto Hallmark Cards, Inc

Ashok Gupta

Natural Resources Defense Council

> Geoff Hall Wayside Waifs

Amy Hargroves Stark Caverns

**Tom Jacobs** *Mid-America Regional Council* 

Kay Johnson, Chair
Attornev. retired

Bob Langenkamp

Economic Development
Corporation of KCMO

John McDonald Boulevard Brewing Company

**Brad Nies**General Services Administration

Jason Parson
Parson + Associates

RubinBrown LLP

Ken Perdue Affinity Sustainability Partners,

LLC Mary Ramm

**Eric Ziegenhorn**Creative Planning Legal, P.A.

1427 W. 9<sup>th</sup> Street, STE 201 Kansas City, MO 64101 816-561-1087

www.bridgingthegap.org

Founded 1992

Printed on recycled paper.

February 4, 2021

Missouri Public Service Commission 200 Madison Street Jefferson City, MO 65101

Re: Letter of Support for Case # ET-2021-0151 Evergy Transportation Electrification Proposed Programs

Dear Chairman Silvey and Commissioners:

Bridging The Gap (BTG), an environmental non-profit established in Missouri in 1992, is pleased to submit this Letter of Support as a stakeholder and strong supporter of Evergy's Transportation Electrification proposal. BTG's mission is to "connect environment, economy and community" through a broad range of programming: restoring tree canopies and prairies, recycling, installing energy and water efficiency devices in homes, and maintaining green infrastructure for stormwater management. Bridging The Gap is deeply involved in climate change planning for the region, including service on the Climate Protection Plan Steering Committee for the City of Kansas City, Missouri. Bridging The Gap is deeply committed to electrification of all vehicles as a key means of reducing the greenhouse gas emissions which are driving climate change.

We strongly support Evergy's proposal because it will:

- Create lower emissions for customers and the community, not only reducing greenhouse gases, but air pollution and pulmonary disease for Missourians
- Improve air quality for the many outdoor activities in our state, a boon to the tourist industry
- Help to boost the economic development of Missouri
- Ensure that benefits of transportation electrification are equitably distributed
- In the long run, allow customers to reduce their transportation costs
- Provide a more flexible grid and potential downward pressure on rates

We urge your serious consideration for approval of this proposal, which offers so many benefits to Missourians , and would point out that our region is fortunate to be home to the leading utility company in the country in vehicle electrification. We appreciate and look forward to seeing Evergy's implementation of the proposed transportation electrification program and the benefits that it will provide to Missouri residents.

Thank you for your consideration.

Sincerely,

Kristin Riott Executive Director (816) 561-1066

Kristin.riott@bridgingthegap.org

Cc: Nick Voris, Evergy



transforming energy use in America's Heartland since 1983

January 28, 2021

Missouri Public Service Commission 200 Madison St. Jefferson City, MO 65101

Re: Letter of Support for Case # ET-2021-0151

Evergy Transportation Electrification Proposed Programs

Dear Chairman Silvey and Commissioners:

On behalf of Metropolitan Energy Center, I submit this Letter of Support as a stakeholder in the above-captioned proposal and a ready advocate for the benefits and vision behind Evergy's Transportation Electrification proposal.

Our mission is to create resource efficiency, environmental health, and economic vitality in the Kansas City region and beyond. We provide resources, outreach, and training to make energy efficiency and alternative fuels commonplace.

Through our Kansas City Regional Clean Cities Coalition, we work to reduce petroleum use in transportation across the region. Transportation electrification is an important part of that work.

We are confident in the success of Evergy's proposal and we will directly benefit because the program includes the following:

- Lower emissions and improved air quality for customers and the community
- Valuable opportunities for regional clean technology jobs and economic development
- Service for transit, freight and consumer transportation needs informed by market demand
- Allows customers to reduce their transportation costs and emissions
- Creates the potential for a more flexible grid and downward pressure on rates

We strongly endorse Evergy's proposal and urge your serious consideration for approval. We appreciate and look forward to seeing Evergy's implementation of the proposed transportation electrification program and the benefits that it will provide to program participants, customers, and Missouri residents.

Thank you for your consideration.

Very truly yours,

Kelly M. Gilbert Executive Director

kelly@metroenergy.org

cc: Nick Voris, Evergy



January 27, 2021

Missouri Public Service Commission 200 Madison St. Jefferson City, MO 65101

Re: Letter of Support for Case # ET-2021-0151

**Evergy Transportation Electrification Proposed Programs** 

Dear Chairman Silvey and Commissioners:

On behalf of Electrify Missouri, we submit this Letter of Support as a Missouri-based non-profit with interest in the above-captioned proposal, and a ready advocate for the benefits and vision behind Evergy's Transportation Electrification proposal.

The nature of our organization is to advance policies at the state and municipal level that will prepare Missouri's homes, businesses, infrastructure, and government for an electrified future.

Our current initiatives include: advocacy for current electric vehicle infrastructure-related ordinances introduced in St. Louis City and St. Louis County. We are in the process of collaborating with stakeholders on a statewide path forward as well.

We are confident in the success of Evergy's proposal because it includes the following:

- Lowers emissions for customers and the community
- Ensures benefits of transportation electrification are equitably distributed
- Encourages growth in the electric vehicle market, while providing infrastructure solutions simultaneously
- Will allow customers more user-friendly control to reduce their costs and emissions
- Takes advantage of locally generated energy and reduces dependence on foreign oil

We strongly endorse Evergy's proposal and urge your serious consideration for approval. We appreciate and look forward to seeing Evergy's implementation of the proposed transportation electrification program and the benefits that it will provide to program participants, customers, and Missouri residents.

Thank you for your consideration.

Sincerely,

**Irl Scissors** 



01/23/2021

Missouri Public Service Commission 200 Madison St. Jefferson City, MO 65101

Re: Letter of Support for Case # ET-2021-0151

**Evergy Transportation Electrification Proposed Programs** 

Dear Chairman Silvey and Commissioners:

On behalf of Chick-fil-A Barry Road, we submit this Letter of Support as a customer in the above-captioned proposal, and a ready recipient of the benefits and vision behind Evergy's Transportation Electrification proposal.

The nature of our business is to make the community our dining room and to show genuine care by meeting our customers where they are. Our current initiatives include growing our ability to deliver delicious food sustainably with a focus on minimizing our carbon emissions.

We are confident in the success of Evergy's proposal because it includes the following:

- Lower emissions for customers and the community
- Represents a valuable strategic vision for economic development purposes
- Serves diverse customer use cases informed by market demand
- Will allow customers to reduce their costs and emissions

We strongly endorse Evergy's proposal and urge your serious consideration for approval. We appreciate and look forward to seeing Evergy's implementation of the proposed transportation electrification program and the benefits that it will provide to program participants, customers, and Missouri residents.

Thank you for your consideration.

Sincerely,

Andy Gallawa
Owner Chick-fil-A Barry Road
Barry.Road.FSU@chick-fil-a.com
816.587.0411

Cc: Nick Voris, Evergy



919 West 24<sup>th</sup> Street, Kansas City, MO 64108 816-421-8048 westsidehousing.org

February 1, 2021

Missouri Public Service Commission 200 Madison St. Jefferson City, MO 65101

Re: Letter of Support for Case # ET-2021-0151

**Evergy Transportation Electrification Proposed Programs** 

Dear Chairman Silvey and Commissioners:

On behalf of Westside Housing Organization, we submit this Letter of Support as a stakeholder and partner in the above-captioned proposal, and a ready recipient of the benefits and vision behind Evergy's Transportation Electrification proposal.

Our mission is to build robust sustainable communities. We engage residents, local businesses and key stakeholders to rebuild neighborhoods, so they are safe, affordable and healthy places where diverse people want to live, work and play. Westside Housing demonstrates the principles of sustainability in all lines of business and the communities we serve.

Westside Housing Organization works at the intersection of Housing, Health, Energy and Equity. We are committed to investments in energy efficiency and renewable energy that aids our mission and enhances the quality of life in our communities. We view Evergy's Transportation Electrification Programs as an essential step in moving our communities toward a future of cleaner air and hope to play a role in ensuring that the low and moderate income families that we serve can benefit directly in energy savings.

We are confident in the success of Evergy's proposal and we will directly benefit because the program includes the following:

- Represents a valuable strategic vision for economic development
- Will allow customers to reduce their costs and emissions
- Lower emissions for customers and the community

As a neighborhood traversed by three major highways, the overall decrease in highway emissions is particularly important for the health of the Westside Neighborhood that we serve.

We strongly endorse Evergy's proposal and urge your serious consideration for approval. We appreciate and look forward to seeing Evergy's implementation of the





919 West 24<sup>th</sup> Street, Kansas City, MO 64108 816-421-8048 westsidehousing.org

proposed transportation electrification program and the benefits that it will provide to program participants, customers, and Missouri residents.

Thank you for your consideration.

Sincerely,

Warren Adams-Leavitt

**Director of Strategic Initiatives** 

Cc: Nick Voris, Evergy



February 10, 2021

Missouri Public Service Commission 200 Madison St. Jefferson City, MO 66604

Re: Letter of Support for Case # ET-2021-0151

**Evergy Transportation Electrification (TE): Proposed Programs** 

Dear Chairman Silvey and Commissioners:

#### Overall

I have had a chance to review both the high-level overview and the specific program components of an imminent filing by Evergy to the Commission in the above Docket. We strongly support these programs and urge the Commission to approve these programs in a timely way after the review by Staff and constructive engagement with EV-related stakeholders.

The Alliance for Transportation Electrification, a 501(c)(6) non-profit corporation, is led by utilities, electric vehicle (EV) infrastructure firms and service providers, automobile manufacturers, and EV charging industry stakeholders and affiliated trade associations. We started with 20 organizations at the launch in early 2018. By taking a "big tent" approach to advance the industry, we have grown rapidly to include about 50 national dues-paying members and affiliated organizations. We are actively involved in over twenty regulatory and other state proceedings around the country today.

At a high-level, these two filings build on the leadership position nationally that KCP&L (predecessor to Evergy) has established in the Kansas City metro area through its Clean Charge Network (CCN), and related initiatives. It invested early, and invested well in EV infrastructure programs that met the needs of its customers and the communities. We at the Alliance often hear questions about the "chicken and egg" dilemma, or "build and they will come" challenge that regulators pose to us and other EV advocates who engage around the country on EV-related issues. But for Evergy, that question was settled several years ago, and with the multiple public announcements of General Motors and other OEMs on more EV product offerings, the utility is in a good position to use this foundational infrastructure to build out further to meet the needs of customers and vehicle growth in the near future.

Second, in these filings, Evergy aims to target some of the charging gaps by end use in its service territories, and to allow customers outside of the metro areas to build out EV infrastructure in less served areas. Since over 80 percent of the residential charging is done at home, it is critical to have a viable and robust resident charging program and encourage smart charging in off-peak hours. Similarly, for the business and commercial customers, including fleets, it is important to target their specific needs with rebates, TOU (rates), and use of technology to achieve managed charging.

Finally, the guiding principles enunciated by Evergy are sound and reflect the best practices of other utility filings in other jurisdictions. Broadly speaking, those design principles are: lower long-term customer costs, reduce emissions, deliver economic benefits, support customer goals, increase long-term grid flexibility, and drive equitable outcomes. As regulated utilities who are obligated to serve all customers regardless of income and geography, it is vital that Evergy design its programs to ensure that the overall benefits of beneficial electrification can be accessed by all customers to their benefit as ratepayers. They should also provide environmental benefits through reduced emissions of CO2 and other air pollutants that enhance public health, and promote a vibrant transportation and automotive industry increasingly integrated with electric power companies. The Evergy filings meet those tests.

#### **Specific Comments**

The structure of these filings is based on various rebate programs and levels, by end use, which has proven to be an effective way of providing incentives to the third-party competitive market and vendors of EVSE (electric vehicle supply equipment) and network operators. The level of rebates for the residential sector are scoped at 50 percent or up to \$500 with a limit of one rebate per residence, which is consistent with other jurisdictions such as Michigan and Minnesota. For the commercial sector, the rebates are \$2,500 per port for Level 2, and \$20,000 per port with per location caps ranging from \$25,000 to \$65,000. Importantly, these rebates will cover both the EVSE and the necessary make-ready infrastructure, which will be built out by Evergy to the stub where the equipment sits. Again, these rebate levels reflect the current cost structure in the industry, and best practices in other jurisdictions; if anything, they are scoped at the lower end of the rebate spectrums.

The overall budgets of \$12.8 million for the rebate programs, customer education and program administration are reasonable and supports EV infrastructure readiness for the near future given the large number of new vehicles coming into the fleet in the next few years, especially in the light truck and SUV vehicle types.

Besides range anxiety, customer surveys and research indicate that one of the leading barriers to greater EV adoption is the lack of consumer awareness. Even in some of the leading EV adoption States, the level of consumer awareness is still surprisingly low. The utilities can play a key role, along with the OEMs, dealers, NGOs, and others in the EV ecosystem, in helping to raise awareness of the consumer benefits of electrification through web portals, ride and drives, and other means. The Alliance recently did a joint white paper on this subject of what we call "E&O" (education and outreach) by the utilities which can be accessed on our website (Plug in America and Alliance for Transportation Electrification), "The Missing Piece on Meeting Transportation Electrification Goals: Utility Education and Outreach Programs." Available at: <a href="https://evtransportationalliance.org">https://evtransportationalliance.org</a>). The Evergy filings call for reasonable budget E&O activities which build on its earlier work in energy efficiency products and programs, and generally using the "trusted energy advisor" relationship in this regard.

Moreover, the filings rightly call for a modest lifting of the caps on the CCN program to 800 in total, 500 in Evergy Missouri Metro and 300 in Evergy Missouri West. As stated above, the CCN program have proven to be successful and the foundation of EV charging infrastructure that enables engagement with vendors and third-party service providers as well who bring new technology and software to the utility. We urge you to support the lifting of these caps.

Finally, we urge both Commissions to consider building regulatory flexibility, with accountability of course, into the regulatory process over the next five years since the EV markets and technologies are changing rapidly. The relative costs of EV charging infrastructure are expected to continue to decline in the future, but the analysis of utilization of the EVSE and charging infrastructure is quite use-case specific. As with other new technologies, such as lighting equipment such as CFLs, then LED bulbs, heat pumps, and perhaps grid-connected water heaters, neither the utility or outside expert can predict exactly the load profiles, utilizations, and grid impacts of these new technologies today as they are purchased by customers, host sites and integrated in the grid. General rate cases, or specific rate filings as this one, sometimes takes many months and sometimes over a year to resolve issues with stakeholders and Commission staff, and ultimately decisions by Commissioners. For EV programs and infrastructure, a more flexible and streamlined approach should be considered for the revisions of programs and re-allocation of budgets, within certain guard rails, over this five-year period.

In summary, thank you for the opportunity to provide some early comments on these important regulatory filings which accelerate the pace of infrastructure for transportation electrification. We look forward to engaging with further comments and answer any questions during the regulatory review and decision-making process in the weeks ahead.

Sincerely,

# Philip B. Jones

Philip B. Jones, Executive Director Alliance for Transportation Electrification 1402 Third Avenue, Ste. 1315 Seattle, WA 98101

cc: Matt Dority, Director Regulatory Affairs, Evergy



# Appendix G. Witness Details

Testimony Report – Witness Details				
Report Section	Section Heading / Sub-Heading	Page Number	Witness(es)	
	Terminology		N/A	
1	Introduction and Portfolio Summary	4	Kimberly Winslow	
2	Transportation Electrification Growth Trends	11	Nick Voris	
3	Customer Benefits of Transportation Electrification	n		
3.1	Economic Benefits	16	Kimberly Winslow	
3.2	Sustainability Benefits	17	Kimberly Winslow	
3.3	Equity Considerations	18	Kimberly Winslow	
3.4	Cost Effectiveness of EV Adoption	19	Ambika Coletti (ICF)	
4	Proposed Transportation Electrification Portfolio			
4.1	Residential Customer EV Outlet Rebate	23	Nick Voris	
4.2	Residential Developer EV Outlet Rebate	24	Nick Voris	
4.3	Commercial EV Charger Rebate	24	Nick Voris	
4.3	Figure 3: Commercial Charging Rebate and Allowance (and preceding paragraph)	26	Brad Lutz	
4.4	Electric Transit Service Rate	27	Brad Lutz	
4.5	Business EV Charging Service Rate	28	Brad Lutz	
4.6	Customer Education and Program Administration	30	Nick Voris	
4.7	Regulatory Considerations			
4.7.1	Implementation and Reporting	31	Nick Voris	
4.7.2	Cost Recovery	32	Darrin Ives	
4.7.3	Applicable Request for Variances	33	Darrin Ives	
4.7.4	Stakeholder Process	33	Nick Voris	
4.8	Clean Charge Network Expansion	34	Nick Voris	





Testimony Report – Witness Details				
Report Section	Section Heading / Sub-Heading	Witness(es)		
Appendix A	Detailed Program Descriptions: Residential Customer EV Outlet Rebate, Residential Developer EV Outlet Rebate, Commercial EV Charger Rebate, Customer Education and Program Administration	Nick Voris		
Appendix A	Detailed Program Descriptions: ETS Rate, BEVCS Rate	Brad Lutz		
Appendix B	Program Tariff Sheets: TE Rebates	Nick Voris		
Appendix B	Program Tariff Sheets: ETS, BEVCS	Brad Lutz		
Appendix C	Cost Effectiveness Evaluation	Ambika Coletti (ICF)		
Appendix D	Technology Overview	Ed Hedges		
Appendix E	Evergy's Transportation Electrification Experience	Kimberly Winslow		
Appendix F	Stakeholder Letters of Support	Nick Voris		
Appendix G	Witness Details	All witnesses		



#### **DECLARATION OF AMBIKA COLETTI**

County of King

Sta	te of Wash	ungton	)						
	Ambil	ka Colet	ti, being duly sv	worn, deposes a	nd savs th	at the inf	formation a	iccom	panvins
tha			Transportation	, I	•			-	

Ambika Coletti, being duly sworn, deposes and says that the information accompanying the attached *Evergy Transportation Electrification Portfolio Filing* ("Portfolio") as detailed specifically in Appendix G attached to the Portfolio, was prepared by her or under her direction and supervision.

Under penalty of perjury, I declare that the foregoing is true and correct to the best of my knowledge and belief.<sup>1</sup>

ICF International, Inc.

Ambika Coletti, Declarant

<sup>&</sup>lt;sup>1</sup> See Letter from the Commission, dated March 24, 2020: "[A]ny person may file an affidavit in any matter before the Commission without being notarized so long as the affidavit contains the following declaration: [']Under penalty of perjury, I declare that the foregoing is true and correct to the best of my knowledge and belief.[']

Ombibioidti

Signature of Declarant[.] This guidance applies both to pleadings filed in cases before the Commission and to required annual reports and statements of income."

### **DECLARATION OF ED HEDGES**

County of Jackson

and supervision.

State of N	/Issouri	)						
E	d Hedges	s, being duly swo	orn denoses and	l savs that	the info	rmation accon	าทุลท	ving the
	$\mathcal{C}$	Transportation	/ I	•			1	, ,

Under penalty of perjury, I declare that the foregoing is true and correct to the best of my knowledge and belief.<sup>1</sup>

specifically in Appendix G attached to the Portfolio, was prepared by his or under his direction

Evergy, Inc.

Ed Hedges, Declarant

<sup>&</sup>lt;sup>1</sup> See Letter from the Commission, dated March 24, 2020: "[A]ny person may file an affidavit in any matter before the Commission without being notarized so long as the affidavit contains the following declaration: [']Under penalty of perjury, I declare that the foregoing is true and correct to the best of my knowledge and belief.[']

Signature of Declarant[.] This guidance applies both to pleadings filed in cases before the Commission and to required annual reports and statements of income."

#### **DECLARATION OF DARRIN R. IVES**

County of Jackson

and supervision.

Stat	e of Misso	our1	)						
	Darrir	D Ive	s, being duly sw	iorn denoses a	nd cave the	at the info	ormation a	ccompan	wina
the			Transportation		•				

Under penalty of perjury, I declare that the foregoing is true and correct to the best of my knowledge and belief.<sup>1</sup>

specifically in Appendix G attached to the Portfolio, was prepared by his or under his direction

Evergy, Inc.

Darrin R. Ives, Declarant

<sup>&</sup>lt;sup>1</sup> See Letter from the Commission, dated March 24, 2020: "[A]ny person may file an affidavit in any matter before the Commission without being notarized so long as the affidavit contains the following declaration: [']Under penalty of perjury, I declare that the foregoing is true and correct to the best of my knowledge and belief.[']

Signature of Declarant[.] This guidance applies both to pleadings filed in cases before the Commission and to required annual reports and statements of income."

#### **DECLARATION OF BRAD LUTZ**

County of Jackson

and supervision.

State of I	Missouri	)					
В	rad Lutz.	, being duly swo	orn, deposes and	savs that	the info	rmation accon	npanying the
		Transportation	, I	•			1 2 0

Under penalty of perjury, I declare that the foregoing is true and correct to the best of my knowledge and belief.<sup>1</sup>

specifically in Appendix G attached to the Portfolio, was prepared by his or under his direction

Kealler II !

<sup>&</sup>lt;sup>1</sup> See Letter from the Commission, dated March 24, 2020: "[A]ny person may file an affidavit in any matter before the Commission without being notarized so long as the affidavit contains the following declaration: [']Under penalty of perjury, I declare that the foregoing is true and correct to the best of my knowledge and belief.[']

Signature of Declarant[.] This guidance applies both to pleadings filed in cases before the Commission and to required annual reports and statements of income."

### **DECLARATION OF NICK VORIS**

County of Jackson

and supervision.

State of N	VI1SSOUT1	)						
N	ick Voris	s, being duly swo	orn, deposes and	l says that	the info	rmation accon	npan	ying the
attached	Evergy	Transportation	Electrification	Portfolio	Filing	("Portfolio")	as	detailed

SS

Under penalty of perjury, I declare that the foregoing is true and correct to the best of my knowledge and belief.<sup>1</sup>

specifically in Appendix G attached to the Portfolio, was prepared by his or under his direction

Evergy, Inc.

Nick Voris, Declarant

<sup>&</sup>lt;sup>1</sup> See Letter from the Commission, dated March 24, 2020: "[A]ny person may file an affidavit in any matter before the Commission without being notarized so long as the affidavit contains the following declaration: [']Under penalty of perjury, I declare that the foregoing is true and correct to the best of my knowledge and belief.[']

Signature of Declarant[.] This guidance applies both to pleadings filed in cases before the Commission and to required annual reports and statements of income."

### **DECLARATION OF KIMBERLY WINSLOW**

County of Jackson

State of Missouri	)									
•		U	•	,			•			information
accompanying the	attached I	Jugron 7	Tranco	ortation	Flactwific	ation	Dovtfo	lio E	ilina	("Portfolio"

Kimberly Winslow, being duly sworn, deposes and says that the information accompanying the attached *Evergy Transportation Electrification Portfolio Filing* ("Portfolio") as detailed specifically in Appendix G attached to the Portfolio, was prepared by her or under her direction and supervision.

Under penalty of perjury, I declare that the foregoing is true and correct to the best of my knowledge and belief.<sup>1</sup>

Evergy, Inc.

Kimberly Winslow, Declarant

<sup>&</sup>lt;sup>1</sup> See Letter from the Commission, dated March 24, 2020: "[A]ny person may file an affidavit in any matter before the Commission without being notarized so long as the affidavit contains the following declaration: [']Under penalty of perjury, I declare that the foregoing is true and correct to the best of my knowledge and belief.[']

Signature of Declarant[.] This guidance applies both to pleadings filed in cases before the Commission and to required annual reports and statements of income."