

Customer Operations and Strategy



Chuck Caisley, Chief Customer Officer Katie McDonald, Senior Director Public Affairs



Public Exhibit B - Page 1 of 25

Stakeholder Benefits from Evergy 5-Year Strategy

CUSTOMERS

Maintains Affordability

- Capital investments targeted to enable long-term and sustainable cost savings of an expected ~25% non-fuel O&M reduction by 2024
- Significant fuel and purchase power savings of ~\$145M from 2019 through 2024

Improves Customer Experience

- Enables automated outage communications
- Expands digital communications, transactions and customer self-service options
- Modernizes rate structures to offer additional rate options tailored to different types of residential customers

Improves Reliability & Resiliency

 Capital investments in grid automation, data handling and analytics capabilities and communications infrastructure to improve grid reliability, reduce restoration times and increase overall grid resiliency

COMMUNITY

Provides Regionally Competitive Rates

 Cost savings minimize rate increases over the period of the plan and is expected to improve regional rate competitiveness

Enhances Economic Development

- Job creation as a result of investments in grid modernization projects and renewable generation
- Investments in renewable energy and grid modernization will help attract companies by improving cost competitiveness, reliability and overall sustainability

✓ Honors Community Commitments

- Maintains Evergy's 'People First' culture
- No merger-related involuntary layoffs
- Maintains local control and current community involvement and investments
- Honors existing regulatory agreements while providing a safe work environment for employees and meeting the needs of customers

Public Exhibit B - Page 2 of 25

ENVIRONMENT

✓ Delivers Cleaner Energy

- An Integrated Resource Plan that builds on Evergy's focus on sustainability with increased investment in renewable energy, including solar energy, and battery storage and expanded energy efficiency programs
- Pursues legislative and regulatory policy changes that would allow for more rapid decarbonization through accelerating retirement of coal plants
- Investments in grid modernization will enable easier access to and development of distributed generation and customer facing grid-edge technology

✓ Engages Stakeholders

 A robust process to engage our customers, regulators, employees and shareholders in Evergy's transformation to a low-carbon, resilient utility





STEADY IMPROVEMENT IN CUSTOMER EXPERIENCE

- Create a true omni-channel customer service and interaction
- An increasing focus on both digital self-service and valueadded human interactions
- A five-year roadmap with oneyear executable increments.
- Non-industry benchmarking with outcome-based KPI's and metrics
- A collaborative roadmap for needed policy changes



O&M REDUCTIONS BEYOND EXISTING SYNERGIES

- Hard cost reductions over a five-year period achieved through:
 - o Increasing automation
 - Increasing digital external and internal functionality
- o Universal customer service
- Streamlining dependent processes
- Using a portion of the incremental O&M savings to fund or offset rate impacts of investment in customer experience improvement strategy



BENEFICIAL REVENUE GROWTH

- Increasing traditional regulated revenue through:
 - Expanded economic development efforts
 - o Beneficial electrification
 - o Modernized rate structure
- Increasing non-traditional or performance-based revenue, such as energy efficiency programs

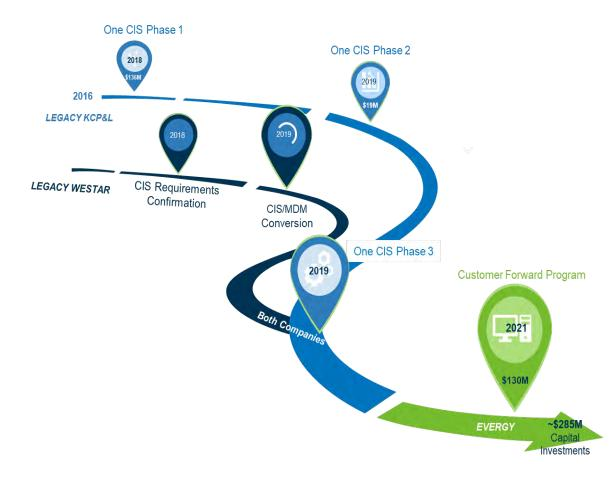


TARGETED CAPITAL INVESTMENT

- Maximize utilization of core platform investments like AMI and customer information systems
- Create an IT and capex roadmap that reduces bolt-on projects
- Create an agile project team to work on continuously updating customer interface enhancements on a 4-to-8week cycle
- Fund and improve data analytics and digital process automation



Big Action: Completely Reboot Customer Facing Technology



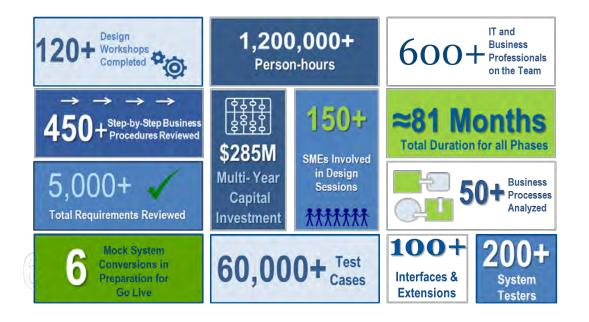
Customer Care and Billing (CCB)
Customer Self-Service (CSS)
Meter Data Management (MDM)
Operational Device Management (ODM)
Integrated Voice Response (IVR)
Outage Management System (OMS)
Customer Relationship Management (CRM)
Knowledge Management System (BEN)
Enterprise Reporting (BI)
Service Order Management (SOM)
Work Force Management (PCAD)

These projects took five years and invested nearly \$300 million



Public Exhibit B - Page 4 of 25

2017-2021 Core Customer System Investments



- Customer Care and Billing (CCB)
- Customer Self-Service (CSS)
- Meter Data Management (MDM)
- Operational Device Management (ODM)
- Integrated Voice Response (IVR)
- Outage Management System (OMS)
- Customer Relationship Management (CRM)
- Knowledge Management System (BEN)

Key Drivers

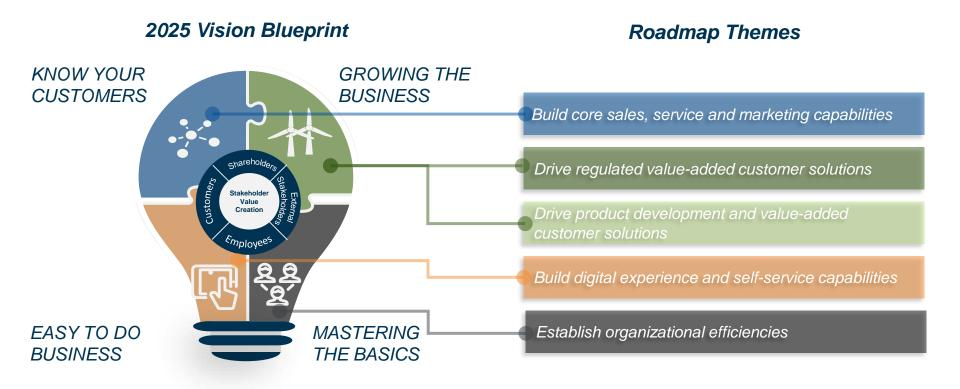
- Significant technology investments required to replace outdated, custom legacy accounting, operations and customer systems no longer capable of being maintained
- Increased regulatory and compliance requirements
- Increased security threats and requirements
- Increased cost to maintain legacy systems
- Increased data storage and handling requirements
- Increased demand to integrate systems with emerging technology solutions providers

Core system investments provided the foundation for much needed security and customer experience improvements



Public Exhibit B - Page 5 of 25







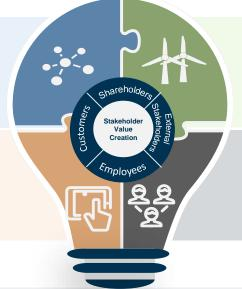
Customer & Community Solutions Vision Blueprint

KNOW YOUR CUSTOMERS

- Enhanced customer engagement (CRM)
- Personalized and differentiated experiences
- Providing customer choice

EASY TO DO BUSINESS

- Improved digital interactions
- Proactive customer engagement (360 view)
- Omnichannel (3-5 key channels)
- Nextgen contact center technologies



GROWING THE BUSINESS

- Economic development
- Beneficial electrification (customer, utility)
- Flexible rate choices
- Unlock customer benefit through value added solutions

MASTERING THE BASICS

- Data-driven operations (KPIs, Analytics)
- Continuous process improvement (Automation)
- Employee enablement (Knowledge mgmt. tools)
- Outcome-based culture

Align our core strengths – people and capabilities for providing energy – with new products/services and digital enablement to improve our stakeholder experience

- Increased O&M efficiency
- Increased regulated revenue
- Partner enablement

- Increased non-regulated revenue
- Customer & employee engagement
- Shareholder value

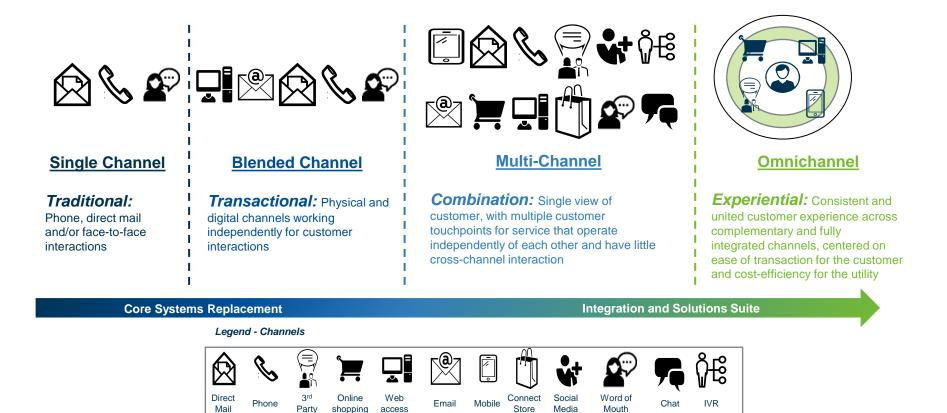


Customer Self-service

Public Exhibit B - Page 8 of 25



Customer Experience Destination: Omnichannel Customer Service

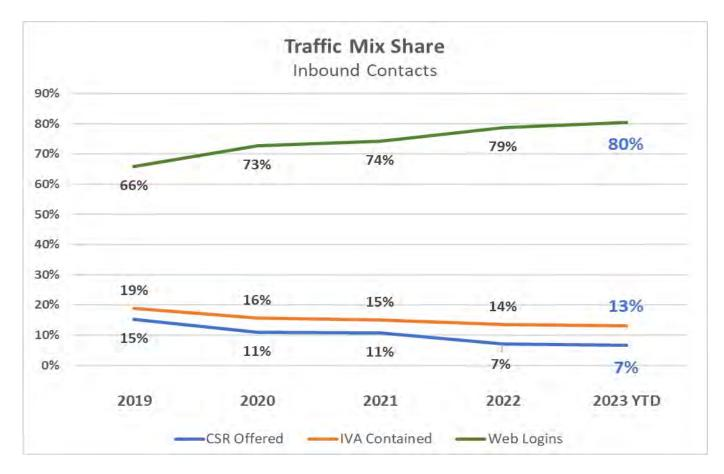


Technology integration investment enables omnichannel solutions for enhanced customer experience and lower costs



Public Exhibit B - Page 9 of 25

33% of Customers Used Self Service



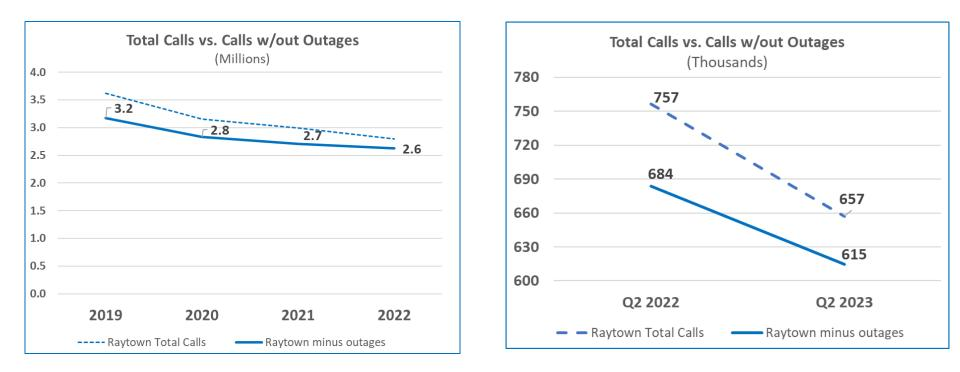
 Strong results with both seasonality of summer moving season and TOU support
 Represents all Evergy



Public Exhibit B - Page 10 of 25

Total calls continue to decline...

Calls have decreased by 600k over the last 4 years



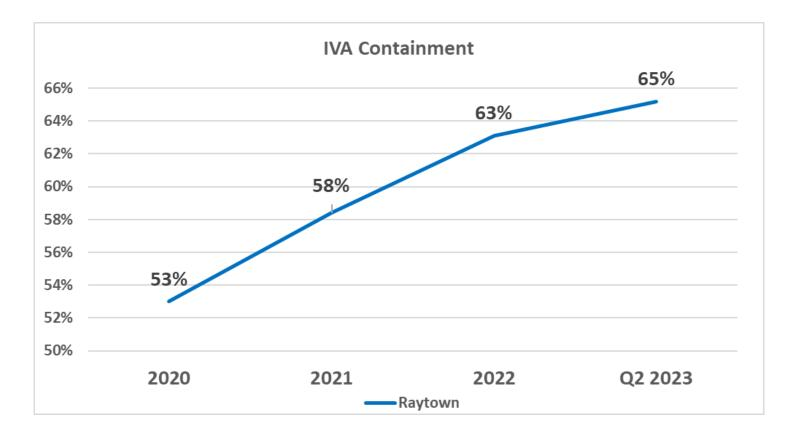
- Raytown has decreased call volume by 35% over last 4 yrs.
- Q2 tends to start the seasonal increase for calls. However, we experienced a 42K drop in Q2 calls compared to last year.

Represents MO Metro, MO West, and KS Metro

Public Exhibit B - Page 11 of 25

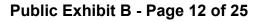


>>> IVA Containment at All-Time High



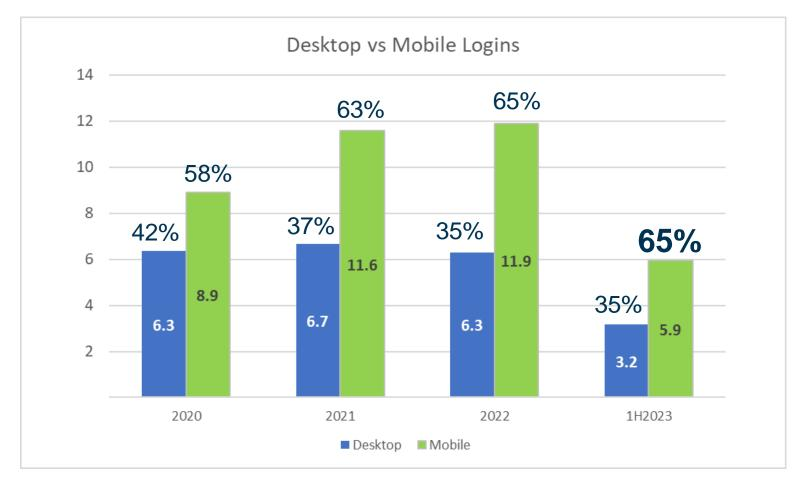
- IVA contained over 1.7 million Raytown calls in 2022
- Since the upgrade to the new IVA system in June 2021, containment has increased 7% pts.

Represents MO Metro, MO West, and KS Metro





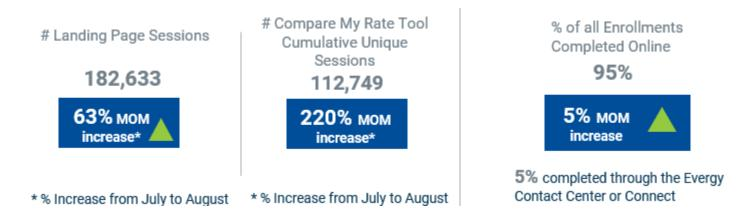
Majority of web logins are on a mobile device.



Represents all Evergy



Mandatory Change Driving Unprecedented Engagement



Missouri TOU Rate Enrollments Summary		
Rate Plan Name	Total Enrollments	
Standard Peak Saver	18,429	
Peak Reward Saver	18,810	
Nights & Weekends Saver	*9,138	
Nights & Weekends		
Max Saver	7,639	
Total	54,016	

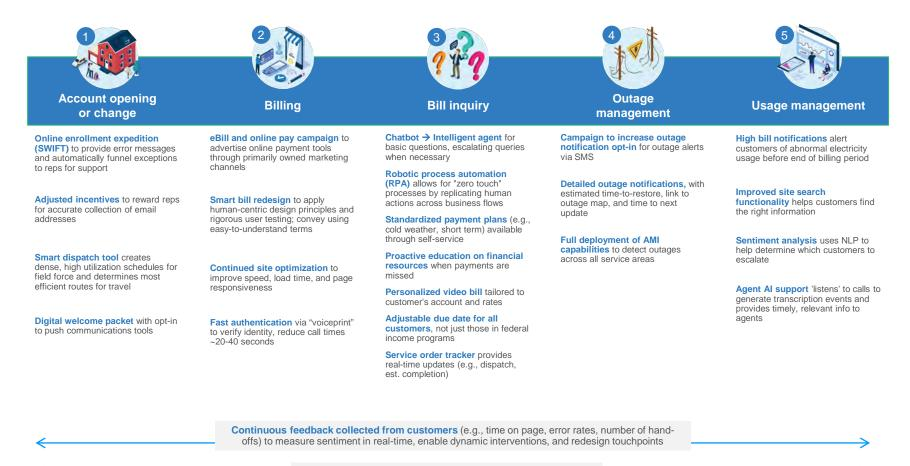
Represents MO only - statistics as filed 9/8/23

*Inclusive of pre-existing enrollments



Public Exhibit B - Page 14 of 25

Future Features to be Deployed for Improved Customer Experience



Integration across currently siloed data sources and platforms



Public Exhibit B - Page 15 of 25

Evergy Connect

Public Exhibit B - Page 16 of 25





Evergy CONNECT 60 - YouTube

- Enables Evergy to reach customers that are harder to reach
- Provide face-to-face assistance and more help understanding resources available
- Address root causes and avoid a future crisis
- Link to resources beyond their electric bill
- Explain and help complete complicated assistance applications
- Demonstrate energy savings tools and enroll in programs
- Be a hub for outreach and education
- Embed Evergy in the surrounding community and fabric
- Provide a home for larger resource events and outreach
- Offer a pipeline for our future workforce

Evergy Connect enables us to provide myriad services to customers, addressing root causes of energy burden for those hard to reach

Evergy Connect: Face-to-face, Comprehensive Service

Full Account Review & Consultations

- Utility payment (LIHEAP) applications and assistance
- Economic Relief Program Enrollment
- Time-based Rate Explanation and enrollment
- Linkages to other resources (other social service agencies)
- Payment options and plans
- Billing inquiries / Metering concerns
- Payment plans / budget billing, seasonal, long and short term arrangements
- Budget Billing enrollment

Saving Energy Tools & Services

- · Energy Savings Kits and home energy audit enrollment
- Weatherization Program
- Energy Efficiency Products / Thermostat, Rebates, Appliance Recycling
- Home Protection Products / Surge, Wiring, Hot Water Heater
- Smart Appliance Demonstration Kitchen

Self-service:

- Computer kiosks for account access, payments
- Cash/check payment kiosk
- · Phone access to call center for transactional needs

Other On-site Resources (rotating)

- Kansas City Housing Authority Voucher Program
- MAAC LIHEAP enrollments
- Career/Job information

Evergy's Mobile Customer Outreach

Types of Events:

Social Service agencies – food drives, resource events

Housing Authority Facility pop-up events

Community & Back to School events

Services at Events:

- LIHEAP assistance and applications
- Account consultations
- Energy Savings Kits
- Economic Relief Pilot Enrollments
- Time-based rates explanation and tools
- Medical customer program explanation and enrollment
- Cold Weather Rule enrollment





Customer outreach teams participated in nearly 300 events and met face-to-face with nearly 21,000 customers Public Exhibit B - Page 19 of 25

Evergy Outreach Numbers Annually

Evergy Connect (Kansas City)	14,000 customers
Customer Outreach Events	300
Customer Outreach Events Reach	21,000 customers
Utility assistance secured for customers	\$52M
Time-based Rates Events to-date	35
Time-based Rates Customers Reach	7,681



Customer outreach teams participated in nearly 300 events and met face-to-face with nearly 21,000 customers Public Exhibit B - Page 20 of 25

Evergy Connect – Resource Events



- ✓ Utility Payment assistance (electric, gas, water)
- ✓ Time-based rates
- ✓ Career/job services
- ✓ Career training
- ✓ Food insecurity
- ✓ Energy savings
- ✓ Housing

Resource Events at Connect draw hundreds of customers for an array of on-site services
Public Exhibit B - Page 21 of 25

Recent Connect Time-Based Rates and Energy Assistance Events – Sept. 12 and 13

Evergy Connect (Kansas City): 650 customers served



Evergy recently partnered with multiple organizations to have customer resource fairs aimed at getting customers assistance and educating them on the upcoming change to mandatamultime change of rates

Evergy Connect Customer Testimonials

Public Exhibit B - Page 23 of 25



Public Exhibit B - Page 24 of 25

Public Exhibit B - Page 25 of 25