# BEFORE THE MISSOURI PUBLIC SERVICE COMMISSION

## PART 2 OF 4

**OF KEITH MAJORS** 

REBUTTAL SCHEDULES

Schedule KM-r11

through

Schedule KM-r16

Evergy Metro, Inc., d/b/a Evergy Missouri Metro Case No. ER-2022-0129

Evergy Missouri West, Inc., d/b/a Evergy Missouri West Case No. ER-2022-0130

> Jefferson City, Missouri July 2022

Evergy Metro
Case No. ER-2022-0129
Missouri Forfeited Discounts (Late Payment Fees)

Revenue Month	MO Total Retail Revenue	MO Forfeited Discounts	Change in Revenues	Change in Forfeited Discounts	No. of Occurrences**
 Jan-05		\$ 99,464			
Feb-05	34,205,072	99,068	-11.93%	-0.40%	nven-sovene annotation and entire in the second
Mar-05	36,452,702	91,310	6.57%	-7.83%	1
Apr-05	33,467,075	91,610	-8.19%	0.33%	2
May 05	41,124,531	99,293	22.88%	8.39%	
Jun-05	56,078,592	90,424	36.36%	-8.93%	3
Jul-05	63,423,544	120,039	13.10%	32.75%	
Aug-05	62,123,258	154,009	-2.05%	28.30%	4
Sep-05	49,914,183	141,496	-19.65%	-8.12%	
Oct-05	36,995,007	127,606	-25.88%	-9.82%	•
Nov-05	33,911,260	90,274	-8.34%	-29.26%	
Dec-05	39,541,375	95,977	16.60%	6.32%	
Jan-06	36,303,519	110,064	-8.19%	14.68%	5
Feb-06	36,046,531	107,946	-0.71%	-1.92%	
Mar-06	36,885,006	91,305	2.33%	-15.42%	6
Apr-06	35,031,829	104,904	-5.02%	14.89%	7
May-06	43,795,018	101,807	25.01%	-2.95%	8
Jun-06	56,669,012	101,042	29.40%	-0.75%	9
Jul-06	66,884,748	137,870	18.03%	36.45%	
Aug-06	65,319,637	166,145	-2.34%	20.51%	10
Sep-06	44,499,438	147,033	-31.87%	-11.50%	
Oct-06	37,763,280	130,900	-15.14%	-10.97%	
Nov-06	34,841,131	106,639	-7.74%	-18.53%	4.
Dec-06	37,743,640	100,214	8.33%	-6.03%	11
Jan-07	44,261,292	137,840	17.27%	37.55%	
Feb-07	40,958,135	123,878	-7.46%	-10.13%	40
Mar-07	40,012,229	129,576	-2.31%	4.60%	12
Apr-07	38,409,071	122,114	-4.01%	-5.76%	
May-07 Jun-07	48,099,820	124,347	25.23%	1.83%	13
Jul-07 Jul-07	58,882,700 68,723,789	118,484 149,411	22.42% 16.71%	-4.72% 26.10%	13
Aug-07	77,114,245	178,036	12.21%	19.16%	
Sep-07	55,747,736	144,756	-27.71%	-18.69%	
Oct-07	41,202,044	162,957	-26.09%	12.57%	14
Nov-07	38,859,081	127,986	-5.69%	-21.46%	17
Dec-07	43,701,227	115,639	12.46%	-9.65%	15
Jan-08	45,710,932	144,412	4.60%	24.88%	10
Feb-08	46,959,039	129,995	2.73%	-9.98%	16
Mar-08	43,052,464	117,191	-8.32%	-9.85%	10
Apr-08	42,131,310	108,632	-2.14%	-7.30%	
May-08	48,483,145	113,720	15.08%	4.68%	-
Jun-08	62,732,154	126,975	29.39%	11.66%	
Jul-08	72,765,270	158,805	15.99%	25.07%	
Aug-08	71,909,598	178,529	-1.18%	12.42%	17
Sep-08	52,639,422	208,799	-26.80%	16.96%	18
Oct-08	43,725,874	175,683	-16.93%	-15.86%	
Nov-08	39,046,805	96,750	-10.70%	-44.93%	
Dec-08	46,213,179	184,379	18.35%	90.57%	
Jan-09	47,737,364	158,946	3.30%	-13.79%	19
Feb-09	41,383,277	127,116	-13.31%	-20.03%	
Маг-09	45,155,064	100,034	9.11%	-21.30%	20
Apr-09	41,657,762	112,652	-7.75%	12.61%	21

ER-2022-0129 / ER-2022-0130 Schedule KM-r11, Page 1 of 4

May-09	46,511,598	121,955	11.65%	8.26%	
Jun-09	62,916,870	113,737	35.27%	-6.74%	22
Jul-09	69,202,559	146,391	9.99%	28.71%	
Aug-09	66,643,608	173,689	-3.70%	18.65%	23
Sep-09	57,399,681	140,392	-13.87%	-19.17%	
Oct-09	52,378,254	152,904	-8.75%	8.91%	24
Nov-09	45,218,105	116,222	-13.67%	-23.99%	
Dec-09	56,481,043	133,384	24.91%	14.77%	
Jan-10	50,506,211	156,355	-10.58%	17.22%	25
Feb-10	57,857,901	143,772	14.56%	-8.05%	26
Mar-10	52,164,805	145,993	-9.84%	1.54%	27
Apr-10	48,628,159	126,156	-6.78%	-13.59%	
May-10	55,998,631	111,026	15.16%	-11.99%	28
Jun-10	77,999,013	126,582	39.29%	14.01%	
Jul-10	88,699,315	173,783	13.72%	37.29%	
Aug-10	89,281,470	204,270	0.66%	17.54%	
Sep-10	62,370,429	204,688	-30.14%	0.20%	29

**Note:** Prior to Case No ER-2012-0174, % of Retail revenues was calculated based on Gross Retail Revenue and Gross Forfeited Discounts. This was identified by the KCPL in Case No ER-2010-0355. The percentage was based on Revenues and Forfeited Discounts net of Gross Receipts Tax beginning with the 12 month period September 30, 2011 (Test Year)

<sup>\*\*</sup> This shows the number of times Revenue and Forfeited Discounts moved in different directions based on change in Revenues and change in Forfeited Discounts.

Evergy Metro Case No. ER-2022-0129 Missouri Forfeited Discounts (Late Payment Fees)

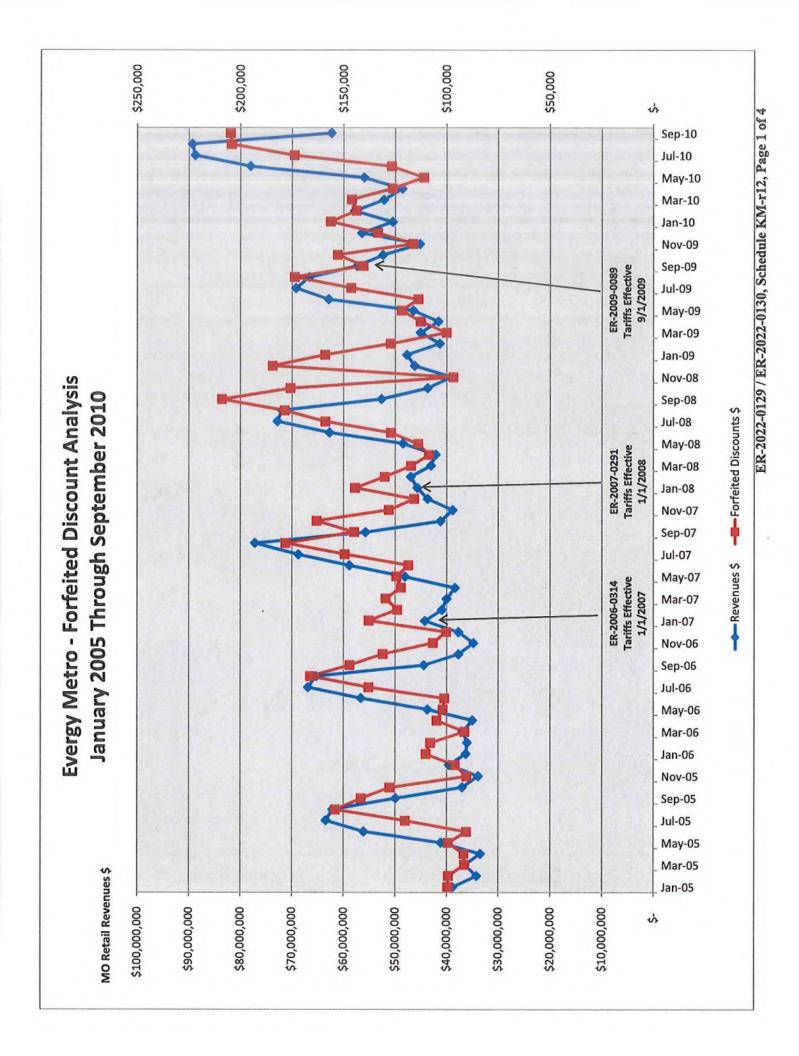
	MO Total	MO Forfeited			
Revenue	Retail Revenue	Discounts	Change in	Change in	No. of
<u>Month</u>	Net of GRT	Net of GRT	<u>Revenues</u>	Forfeited Discounts	Occurence **
Oct-10	44,843,482	149,219	-28.10%	<i>-</i> 27.10%	
Nov-10	45,555,835	131,231	1.59%	-12.05%	30
Dec-10	50,546,732	112,638	10.96%	-14.17%	31
Jan-11	50,880,253	117,665	0.66%	4.46%	
Feb-11	47,449,546	107,420	-6.74%	-8.71%	
Mar-11	47,577,291	116,480	0.27%	8.43%	00
Apr-11 May-11	44,630,894 52,997,498	154,325 219,685	-6.19% 18.75%	32.49%	32
Jun-11	77,349,117	210,091	45.95%	42.35% -4.37%	33
Jul-11	94,351,066	145,651	21.98%	-30.67%	34
Aug-11	83,481,154	96,647	-11.52%	-33.64%	01
Sep-11	54,086,580	107,275	-35.21%	11.00%	35
Oct-11	52,241,107	163,163	-3.41%	52.10%	36
Nov-11	47,324,234	111,927	-9.41%	-31.40%	
Dec-11	50,769,775	110,917	7.28%	-0.90%	37
Jan-12	50,289,339	136,233	-0.95%	22.82%	38
Feb-12	48,596,289	124,800	-3.37%	-8.39%	
Mar-12	49,063,322	114,981	0.96%	-7.87%	39
Apr-12	47,154,390	123,092	-3.89%	7.05%	40
May-12	59,400,860	110,902	25.97%	-9.90%	
Jun-12	76,279,227	109,615	28.41%	-1.16%	42
Jul-12	93,935,116	162,238	23.15%	48.01%	40
Aug-12	79,288,166	237,557	-15.59%	46.43%	43
Sep-12 Oct-12	56,548,845 50,904,708	154,369	-28.68%	-35.02% 1.16%	44
Nov-12	46,015,799	156,165 125,698	-9.98% -9.60%	1.16% -19.51%	44
Dec-12	50,171,648	113,049	9.03%	-10.06%	45
Jan-13	51,107,856	135,472	1.87%	19.83%	70
Feb-13	53,587,208	128,443	4.85%	-5.19%	46
Mar-13	57,183,177	131,512	6.71%	2.39%	.0
Apr-13	51,699,175	124,935	-9.59%	-5.00%	
May-13	61,392,338	134,965	18.75%	8.03%	
Jun-13	75,513,189	120,191	23.00%	-10.95%	47
Jul-13	86,882,229	172,642	15.06%	43.64%	
Aug-13	86,046,087	201,225	-0.96%	16.56%	48
Sep-13	66,408,595	172,197	-22.82%	-14.43%	
Oct-13	53,282,413	128,615	-19.77%	-25.31%	
Nov-13	52,490,727	92,443	-1.49%	-28.12%	
Dec-13	58,043,678	141,534	10.58%	53.10%	
Jan-14	59,369,270 55,961,495	174,244	2.28%	23.11%	
Feb-14 <b>M</b> ar-14	55,493,865	154,209 123,308	-5.74% -0.84%	-11.50% -20.04%	
Apr-14	50,797,624	131,379	-0.04 % -8.46%	6.55%	49
May-14	62,974,293	123,274	23.97%	-6.17%	50
Jun-14	76,631,505	132,743	21.69%	7.68%	00
Jul-14	83,254,847	163,553	8.64%	23,21%	
Aug-14	90,362,430	181,526	8.54%	10.99%	
Sep-14	62,178,123	. 187,771	-31.19%	3.44%	51
Oct-14	53,719,652	172,711	-13.60%	-8.02%	
Nov-14	55,983,006	103,407	4.21%	-40.13%	52
Dec-14	57,723,673	163,572	3.11%	58.18%	
Jan-15	58,373,919	185,626	1.13%	13.48%	
Feb-15	60,703,198	140,195	3.99%	-24.47%	53
Mar-15	51,485,742	146,116	-15.18%	4.22%	54
Apr-15	50,594,853	150,300	-1.73%	2.86%	55
May-15	59,201,854	128,091	17.01%	-14.78%	56

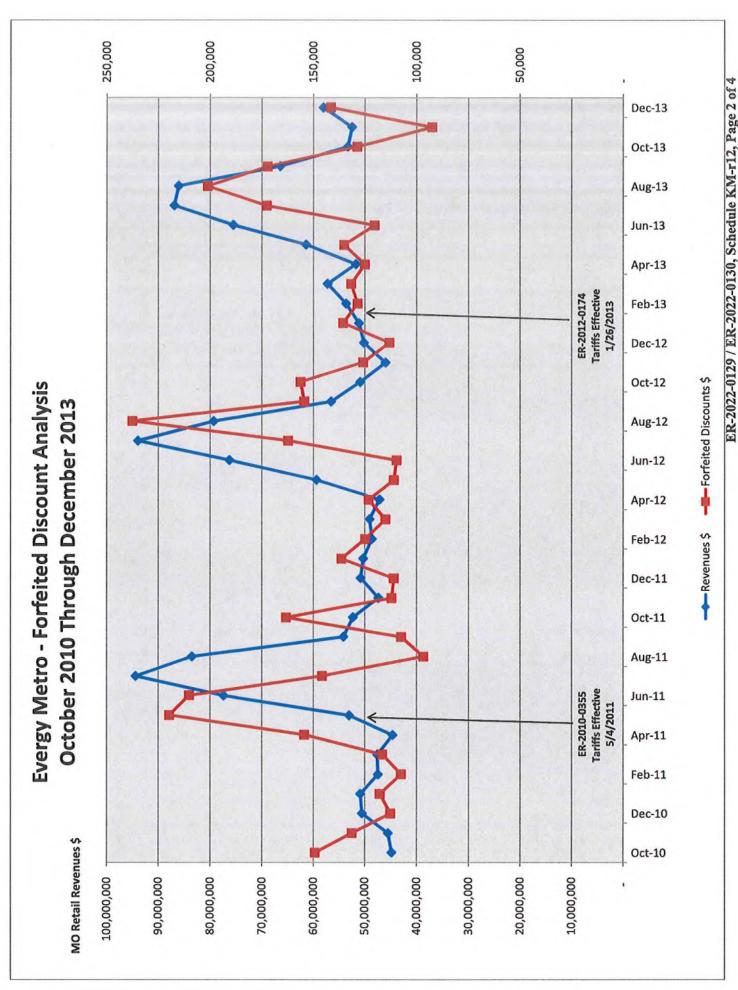
ER-2022-0129 / ER-2022-0130 Schedule KM-r11, Page 3 of 4

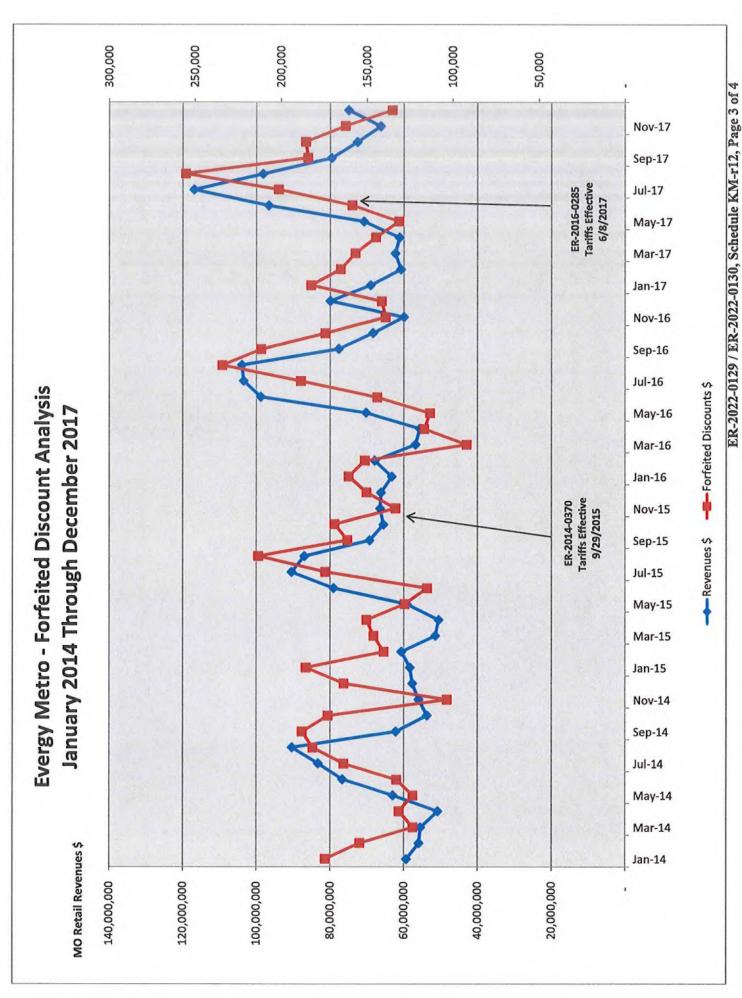
Jun-15	79,128,042	114,849	33.66%	-10,34%	57
Jul-15	90,463,948	174,214	14.33%	51.69%	
Aug-15	86,986,030	213,078	-3.84%	22.31%	58
Sep-15	69,317,588	161,366	-20.31%	-24.27%	
Oct-15	65,540,120	168,862	-5.45%	4.65%	59
Nov-15	66,450,092	133,261	1.39%	-21.08%	60
Dec-15	66,204,930	150,175	-0.37%	12.69%	61
Jan-16	63,232,078	160,606	-4.49%	6.95%	62
Feb-16	67,878,522	151,185	7.35%	-5.87%	63
Mar-16	56,828,740	91,862	-16.28%	-39.24%	
Apr-16	55,623,357	116,610	-2.12%	26.94%	64
May-16	70,242,025	113,250	26.28%	-2.88%	65
Jun-16	98,737,852	143,983	40.57%	27.14%	
Jul-16	103,416,586	188,402	4.74%	30.85%	
Aug-16	103,866,143	234,022	0.43%	24.21%	
Sep-16	77,693,014	211,503	-25.20%	-9.62%	
Oct-16	68,375,353	174,148	-11.99%	-17.66%	
Nov-16	60,009,458	139,133	-12,24%	-20.11%	
Dec-16	80,000,048	141,388	33.31%	1.62%	
Jan-17	69,056,376	182,488	-13.68%	29.07%	66
Feb-17	60,828,208	165,343	-11,92%	-9.40%	00
Mar-17	62,356,714	156,677	2.51%	-5.24%	67
Apr-17	61,199,463	144,737	-1.86%	-7.62%	0,
May-17	70,869,655	131,293	15.80%	-9.29%	68
Jun-17	96,640,251	158,582	36.36%	20.78%	00
Jul-17	116,852,395	201,382	20.91%	26.99%	
Aug-17	98,195,344	255,315	-15.97%	26.78%	69
Sep-17	79,653,925	184,313	-18.88%	-27.81%	U9
Oct-17	72,637,384	185,588	-8.81%	0.69%	70
Nov-17	66,239,677	162,427	-8.81%	-12.48%	70
Dec-17	74,913,081	135,067	13.09%	-16.84%	71
Jan-18	72,120,807		-3.73%		71 72
Feb-18	72,120,807 72,134,425	171,607 180,952	0.02%	27.05% 5.45%	12
Mar-18		' <del>-</del> '			
Apr-18	64,531,890 63,747,960	156,407 136,758	-10.54% -1.21%	-13.56%	
May-18				-12.56%	70
Jun-18	76,281,925	56,719	19.66%	-58.53%	73
Jul-18	83,531,305	301,779	9.50%	432.06%	
Aug-18	108,760,628	358,819	30.20%	18.90%	
•	110,463,122	454,511	1.57% -35.17%	26.67%	
Sep-18 Oct-18	71,613,746	266,462		-41.37%	7.
	68,377,984	288,810	-4.52%	8.39%	74
Nov-18 Dec-18	66,096,191 73,468,061	297,128	-3.34%	2.88%	75 70
Jan-19	76,226,284	282,882 284,697	11.15%	-4.79%	76
Feb-19			3.75%	0.64%	
	69,956,649	244,331	-8.23%	-14.18%	
Mar-19	63,066,782	232,474	-9.85%	-4.85%	
Apr-19	60,738,700	223,211	-3.69%	-3.98%	77
May-19	67,086,851	205,093	10.45%	-8.12%	77
Jun-19	91,562,932	159,296	36.48%	-22.33%	78
Jul-19	98,321,264	244,975	7.38%	53.79%	70
Aug-19	102,842,826	239,621	4.60%	-2.19%	79
Sep-19	87,936,569	295,660	-14.49%	23.39%	80
Oct-19	63,259,546	276,596	-28.06%	-6.45%	
Nov-19	62,265,921	173,651	-1.57%	-37.22%	
Dec-19	65,134,588	236,730	4.61%	36.32%	

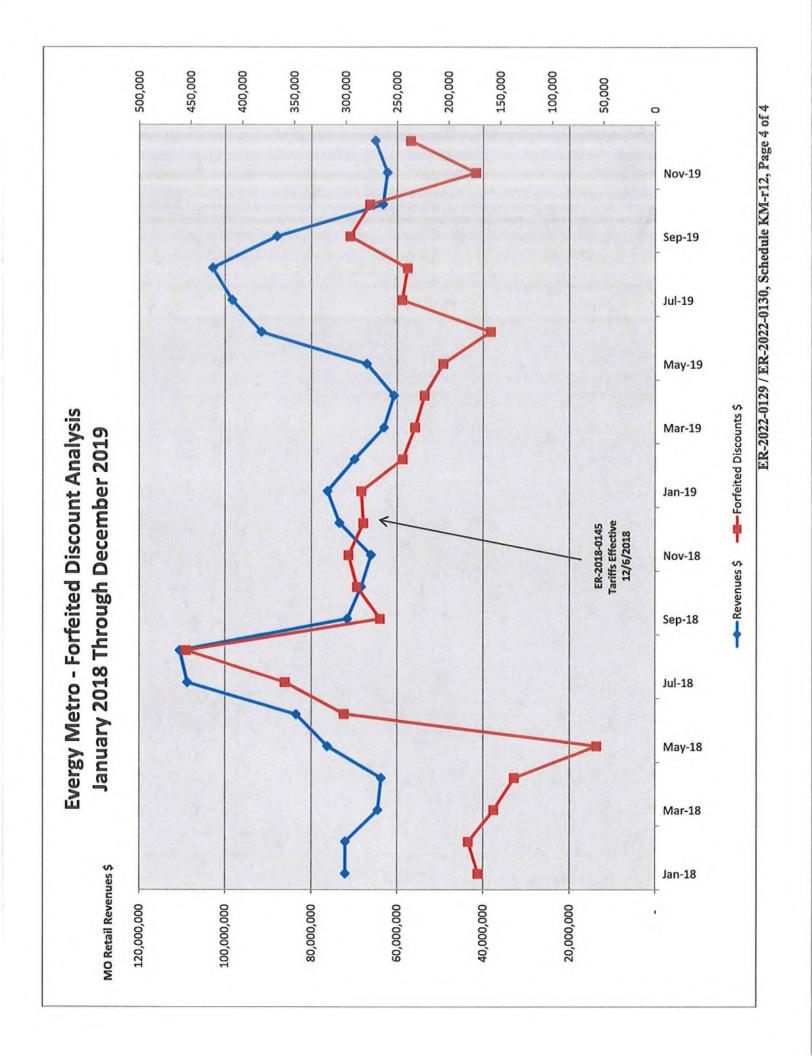
**Note:** Prior to Case No ER-2012-0174, % of Retail revenues was calculated based on Gross Retail Revenue and Gross Forfeited Discounts. This was identified by the KCPL in Case No ER-2010-0355. The percentage was based on Revenues and Forfeited Discounts net of Gross Receipts Tax beginning with the 12 month period September 30, 2011 (Test Year)

<sup>\*\*</sup> This shows the number of times Revenue and Forfeited Discounts moved in different directions based on change in Revenues and change in Forfeited Discounts.









## Evergy West Case No. ER-2022-0130 Forfeited Discount (Late Payment Fees)

Revenue         Forfeited         Total         Change in Orfeited Discounts         Change in Occurrences*           Jan-09         75,075         52,083,264         -31,39%         -26,20%           Feb-09         51,512         38,439,662         -31,39%         -26,20%           Mar-09         45,810         35,741,407         -4,83%         -15,29%         1           Apr-09         45,810         35,741,407         -4,83%         -15,29%         1           Jul-09         43,349         67,433,384         -6,40%         48,66%         2           Jul-09         58,196         66,969,358         34,25%         -0,69%         3           Aug-09         72,324         65,760,553         24,28%         -1,81%         4           Nov-09         63,797         46,852,886         -7,36%         -9,23%           Oct-09         63,797         46,852,886         -7,36%         -9,23%           Dec-09         56,357         56,646,407         11,98%         28,57%           Jan-10         57,743         61,924,894         2,46%         9,32%           Feb-10         66,510         49,336,973         15,189         -20,33%         5           May-10 </th <th></th> <th>GMO</th> <th>GMO</th> <th></th> <th></th> <th></th>		GMO	GMO			
Jan-09 75,075 52,083,264 Feb-09 51,512 38,439,662 Mar-09 48,133 42,192,593 -8.56% 9,76% 1 Apr-09 45,810 35,741,407 -4.83% -15,29% May-09 46,311 45,362,518 1,09% 26,92% Jul-09 43,349 67,433,384 -6.40% 48,65% 2 Jul-09 58,196 66,969,358 34,25% -0.66% 3 Aug-09 72,324 65,760,553 24,28% -1.81% 4 Sep-09 68,865 51,616,138 -4.78% -21,51% Oct-09 63,797 46,852,886 -7.36% -9.23% Nov-09 50,329 44,057,310 -21,11% -5.97% Dec-09 56,357 56,646,407 11,98% 28,57% Jan-10 57,743 61,924,894 2.46% 9,32% Feb-10 66,510 49,336,973 15,18% -20,33% 5 Mar-10 58,013 47,029,674 -12,78% -4.68% Apr-10 50,763 38,188,325 -12,50% -18,80% Apr-10 50,763 38,188,325 -12,50% -18,80% Apr-10 88,550 88,138,127 21,74% -0.36% 7 Sep-10 85,021 54,548,639 -3.99% -38,11% Oct-10 71,244 38,838,251 -16,20% -28,80% Nov-10 51,494 42,905,418 -27,72% 10,47% 8 Dec-10 55,581 54,258,603 7,94% 26,46% Dan-11 64,355 54,412,795 16,65% 0,28% Feb-11 60,828 50,470,312 -6,18% -7.25% May-11 49,929 41,653,638 -13,54% -12,89% May-11 47,976 53,270,344 -3,91% 27,89% 9 Jul-11 60,228 50,470,312 -6,18% -7.25% May-11 49,929 41,653,638 -13,54% -12,89% May-11 47,976 53,270,344 -3,91% 27,89% 9 Jul-11 60,713 105,927,972 25,83% 41,10% Dec-11 55,581 54,258,603 -7,34% -12,89% May-11 47,976 53,270,344 -3,91% 27,89% 9 Jul-11 60,713 105,927,972 25,83% 41,10% Dec-11 59,998 51,633,206 13,08% 12,80% Nov-11 59,998 51,633,206 13,08% 12,80% May-12 49,458 60,509,211 -6,78% 40,25% 13 Jun-12 66,059 51,184,192 10,47% -6,75% May-12 49,458 60,509,211 -6,78% 40,25% 13 Jun-12 49,029 82,524,503 -8,87% 36,38% 14 Jun-12 68,577 104,331,818 39,87% 26,43% Aug-12 80,348 57,653,431 -21,63% -33,50% Cct-12 77,287 46,633,202 -3,81% -19,98%	Revenue	Forfeited	Total	Change in	Change in	No. of
Feb-09 Mar-09 Mar-00 Ma	<u>Month</u>	<u>Discounts</u>	Retail Revenue	Forfeited Discounts	Revenues	Occurrences**
Mar-09         48,133         42,192,593         -6.65%         9.76%         1           Apr-09         45,810         35,741,407         -4.83%         -15.29%         1           May-09         46,311         45,362,518         1.09%         26,92%         2           Jul-09         43,349         67,433,384         -6.40%         48,65%         2           Jul-09         72,324         65,760,553         24,28%         -1.81%         4           Aug-09         72,324         65,760,553         24,28%         -1.81%         4           Sep-09         68,865         51,616,138         -4,78%         -21.51%         0           Oct-09         63,797         46,852,886         -7.36%         -9.23%         Nov-08           Nov-09         50,329         44,057,310         -21.11%         -5.97%         -5.97%           Jan-10         57,743         61,924,894         2.46%         9.32%         -7.26           Feb-10         66,310         49,336,973         15.18%         -20.33%         5           Mar-10         50,763         38,188,325         -12.50%         -18.80%         -12.80%           Apr-10         46,847         53,953,36	Jan-09	75,075	52,083,264			
Apr-09         45,810         35,741,407         -4,83%         -15,29%           May-09         46,311         45,362,518         1,09%         26,92%           Jun-09         43,349         67,433,384         -6,40%         48,65%         2           Jul-09         58,196         66,699,558         34,25%         -0,69%         3           Aug-09         72,324         65,760,553         24,28%         -1,81%         4           Sep-09         68,865         51,616,138         -4,78%         -21,51%         4           Oct-09         63,797         46,852,886         -7,36%         -9,23%         8           Nov-09         50,329         44,057,310         -21,11%         -5,97%         Dec-09         66,357         56,646,407         11,98%         28,57%           Jan-10         57,743         61,924,894         2,46%         9,32%         5           Feb-10         66,510         49,336,973         15,18%         -20,33%         5           Mar-10         50,763         38,188,325         -12,50%         -18,80%         4           Apr-10         48,350         780,63,724         3,21%         46,89         4           Jul-10	Feb-09	51,512	38,439,662	-31.39%	-26.20%	
May-09         46,311         45,362,518         1,09%         26,92%           Jun-09         43,349         67,433,384         -6,40%         48,65%         2           Jul-09         58,196         66,689,358         34,25%         -0,69%         3           Aug-09         72,324         65,760,553         24,28%         -1,81%         4           Sep-09         68,865         51,616,138         -7,36%         -92,3%         -20,11%         -5,97%           Oct-09         63,797         48,852,886         -7,36%         -92,3%         -8,00         -21,11%         -5,97%           Dec-09         56,357         56,646,407         11,98%         28,57%         Jan-10         57,743         61,924,894         2,46%         9,32%         -8,61         -9,338,973         15,18%         -20,33%         5         Mar-10         56,013         47,029,674         -12,78%         -4,68%         Apr-10         50,763         38,188,325         -12,50%         -18,80%         Apr-10         46,847         53,953,367         -7,71%         41,28%         6           Jul-10         72,737         8,460,567         50,44%         13,32%         Aug-10         88,550         88,138,127         21,74%	Mar-09	48,133	42,192,593	-6.56%	9.76%	1
Jun-09         43,349         67,433,384         -6,40%         48,65%         2           Jul-09         58,196         66,969,358         34,25%         -0,69%         3           Aug-09         72,324         65,760,553         24,28%         -1,81%         4           Sep-09         68,865         51,616,138         -4,78%         -21,51%         -20,23%           Nov-09         50,329         44,057,310         -21,11%         -5,97%         -5,97%           Dec-09         56,357         56,646,407         11,98%         28,57%         -20,23%           Jan-10         57,743         61,924,894         2,46%         9,32%         -66,510           Feb-10         66,510         49,336,973         15,18%         -20,33%         5           Mar-10         58,013         47,029,674         -12,78%         -4,68%         Apr-10         46,847         53,953,367         -7,774         41,28%         6           Jun-10         48,350         78,063,724         3,21%         44,69%         Jul-10         72,737         88,460,567         50,44%         13,32%           Aug-10         85,521         54,548,639         -3,99%         -38,11%         7         Sep-10	Apr-09	45,810	35,741,407	-4.83%	-15.29%	
Jul-09         58,196         66,969,358         34,25%         -0,69%         3           Aug-09         72,324         65,760,553         24,28%         -1,81%         4           Sep-09         68,865         61,616,138         -4,78%         -21,51%           Oct-09         63,797         46,852,886         -7,36%         -9,23%           Nov-09         50,329         44,057,310         -21,11%         -5,97%           Dec-09         56,357         56,646,407         11,98%         28,57%           Jan-10         57,743         61,924,894         2,46%         9,32%           Feb-10         66,510         49,336,973         15,18%         -20,33%         5           Mar-10         50,763         38,188,325         -12,50%         -18,80%         4           Apr-10         46,847         53,953,367         -7,71%         41,28%         6           Jul-10         48,350         78,063,724         3,21%         44,69%           Jul-10         48,350         88,138,127         21,74%         -0.36%         7           Sep-10         85,021         54,548,639         -3.99%         -38.11%         0           Oct-10         71,2	May-09	46,311	45,362,518	1.09%	26.92%	
Aug-09         72,324         65,760,553         24,28%         -1.81%         4           Sep-09         68,865         51,616,138         -4.78%         -21.51%           Oct-09         63,797         46,852,886         -7.36%         -9.23%           Nov-09         50,329         44,057,310         -21.11%         -5.97%           Jan-10         57,743         61,924,894         2.46%         9.32%           Feb-10         66,510         49,336,973         15.18%         -20.33%         5           Mar-10         58,013         47,029,674         -12.78%         -4.68%         -4.68%           Apr-10         50,763         38,188,325         -12.50%         -18.80%         -18.80%           May-10         46,847         53,953,367         -7.71%         41.28%         6           Jun-10         72,737         88,460,567         50.44%         13.32%         6           Aug-10         88,550         88,138,127         21.74%         -0.36%         7           Sep-10         85,021         54,548,639         -3.99%         -38.11%         0           Oct-10         71,244         38,838,251         -16,20%         -28.80%	Jun-09	43,349	67,433,384	-6.40%	48.65%	2
Sep-09         68,865         51,616,138         -4.78%         -21.51%           Oct-09         63,797         46,852,886         -7.36%         -9.23%           Nov-09         50,329         44,057,310         -21.11%         -5.97%           Dec-09         56,357         56,646,407         11.98%         28.57%           Jan-10         57,743         61,924,894         2.46%         9.32%           Feb-10         66,510         49,336,973         15.18%         -20.33%         5           Mar-10         58,013         47,029,674         -12.78%         -4.68%         -4.68%           Apr-10         50,763         38,188,325         -12.50%         -18.80%         6           Jun-10         46,847         53,955,367         -7.71%         41.28%         6           Jun-10         48,350         78,063,724         3.21%         44.69%         6           Jun-10         88,550         88,138,127         21.74%         -0.36%         7           Sep-10         85,021         54,548,639         -3.99%         -38.11%           Oct-10         71,244         38,838,251         -16.20%         -28.80%           Nov-10         51,494	Jul-09	58,196	66,969,358	34.25%	-0.69%	3
Oct-09         63,797         46,852,886         -7.36%         -9.23%           Nov-09         50,329         44,057,310         -21.11%         5.97%           Dec-09         56,357         56,646,407         11.98%         28.57%           Jan-10         57,743         61,924,894         2.46%         9.32%           Feb-10         66,510         49,336,973         15.18%         -20.33%         5           Mar-10         58,013         47,029,674         -12.78%         -4.68%         A68%           Apr-10         50,763         38,188,325         -12.50%         -18.80%         6           May-10         46,847         53,953,367         -7.71%         41.28%         6           Jul-10         72,737         88,460,567         50.44%         13.32%         Aug-10         88,550         88,138,127         21,74%         -0.36%         7           Sep-10         85,021         54,548,639         -3.99%         -38.11%         0ct-10         71,244         38,838,251         -16.20%         -28.80%           Nov-10         51,494         42,905,418         -27,729         10.47%         8           Dec-10         55,581         54,258,603         7.9	Aug-09	72,324	65,760,553	24.28%	-1.81%	4
Nov-09	Sep-09	68,865	51,616,138	-4.78%	-21.51%	
Dec-09         56,357         56,646,407         11.98%         28.57%           Jan-10         57,743         61,924,894         2.46%         9.32%           Feb-10         66,510         49,336,973         15.18%         -20.33%         5           Mar-10         58,013         47,029,674         -12,78%         -4,68%           Apr-10         50,763         38,188,325         -12,50%         -18.80%           May-10         46,847         53,953,367         -7,71%         41,28%         6           Jun-10         72,737         88,460,567         50,44%         13,32%         -44,69%           Jul-10         72,737         88,460,567         50,44%         13,32%         -44,69%           Aug-10         88,550         88,138,127         21,74%         -0,36%         7           Sep-10         85,021         54,548,639         -3,99%         -38,11%         -02e-10         55,581         54,258,603         7,94%         26,46%           Jan-11         64,835         54,412,795         16,65%         0,28%         Feb-11         60,828         50,470,312         -6,18%         -7,25%           Mar-11         47,976         53,270,344         -3,91%	Oct-09	63,797	46,852,886	-7.36%	-9.23%	
Jan-10         57,743         61,924,894         2.46%         9.32%           Feb-10         66,510         49,336,973         15,18%         -20,33%         5           Mar-10         58,013         47,029,674         -12,78%         -4,68%         Apr-10         50,763         38,188,325         -12,50%         -18,80%         Apr-10         46,847         53,953,367         -7.71%         41,28%         6         Jun-10         48,350         78,083,724         3,21%         44,69%         44,69%         44,69%         44,69%         44,69%         44,69%         7         40,110         72,737         88,460,567         50,44%         13,32%         44,69%         44,69%         7         40,110         72,737         88,460,567         50,44%         13,32%         44,69%         7         8         40,567         50,44%         13,32%         44,69%         7         38,11%         6         33,11%         6         43,550         7,88,460,567         50,44%         13,32%         4         40,908,418         227,72%         10,47%         8         10,47%         8         10,47%         8         10,47%         8         10,47%         8         10,47%         8         10,47%         40,46%         40,46	Nov-09		44,057,310	-21.11%	-5.97%	
Feb-10         66,510         49,336,973         15,18%         -20,33%         5           Mar-10         58,013         47,029,674         -12,78%         -4,68%           Apr-10         50,763         38,188,325         -12,50%         -18,80%           May-10         46,847         53,953,367         -7.71%         41,28%         6           Jun-10         72,737         88,460,567         50,44%         13,32%         -8           Aug-10         85,501         54,548,639         -3,99%         -38,11%         -0.36%         7           Sep-10         85,021         54,548,639         -3,99%         -38,11%         -0.36%         7           Oct-10         71,244         38,383,251         -16,20%         -28,80%         Nov-10         51,494         42,905,418         -27,72%         10,47%         8           Dec-10         55,581         54,258,603         7,94%         26,46%         Jan-11         64,835         54,412,795         16,65%         0.28%           Feb-11         60,828         50,470,312         -6.18%         -7,25%         Arrival April	Dec-09	56,357	56,646,407	11.98%	28.57%	
Mar-10         58,013         47,029,674         -12.78%         -4.68%           Apr-10         50,763         38,188,325         -12.50%         -18.80%           May-10         46,847         53,953,367         -7.71%         41.28%         6           Jun-10         48,350         78,063,724         3.21%         44.69%           Jul-10         72,737         88,460,567         50.44%         13.32%           Aug-10         88,550         88,138,127         21,74%         -0.36%         7           Sep-10         85,021         54,548,639         -3.99%         -38.11%         0           Oct-10         71,244         38,838,251         -16.20%         -28.80%         0           Nov-10         51,494         42,905,418         -27.72%         10.47%         8           Dec-10         55,581         54,258,603         7.94%         26.46%         28.6           Jan-11         64,835         54,412,795         16.65%         0.28%         4           Feb-11         60,828         50,470,312         -6.18%         -7.25%         4           Mar-11         47,976         53,270,344         -3.91%         27.88%         9 <tr< td=""><td>Jan-10</td><td>57,743</td><td>61,924,894</td><td>2.46%</td><td>9.32%</td><td></td></tr<>	Jan-10	57,743	61,924,894	2.46%	9.32%	
Apr-10         50,763         38,188,325         -12.50%         -18.80%           May-10         46,847         53,953,367         -7.71%         41.28%         6           Jun-10         48,350         78,063,724         3.21%         44.69%           Jul-10         72,737         88,460,567         50.44%         13.32%           Aug-10         88,550         88,138,127         21.74%         -0.36%         7           Sep-10         85,021         54,548,639         -3.99%         -38.11%         -38.0%         7           Oct-10         71,244         38,838,251         -16.20%         -28.80%         -28.80%         8           Nov-10         51,494         42,905,418         -27.72%         10.47%         8         -26.46%         3           Jan-11         64,835         54,258,603         7.94%         26.46%         28%         -7.25%         -8         -7.25%         -7.25%         -8         -7.25%         -7.25%         -7.25%         -7.25%         -7.25%         -7.25%         -7.25%         -7.25%         -7.25%         -7.25%         -7.25%         -7.25%         -7.25%         -7.25%         -7.25%         -7.25%         -7.25%         -7.25% <t< td=""><td></td><td>66,510</td><td>49,336,973</td><td>15.18%</td><td>-20.33%</td><td>5</td></t<>		66,510	49,336,973	15.18%	-20.33%	5
May-10         46,847         53,953,367         -7.71%         41.28%         6           Jun-10         48,350         78,063,724         3.21%         44,69%           Jul-10         72,737         88,460,567         50.44%         13.32%           Aug-10         88,550         88,138,127         21.74%         -0.36%         7           Sep-10         85,021         54,548,639         -3.99%         -38.11%           Oct-10         71,244         38,838,251         -16.20%         -28.80%           Nov-10         51,494         42,905,418         -27.72%         10.47%         8           Dec-10         55,581         54,258,603         7.94%         26.46%         Jan-11         64,835         54,412,795         16.65%         0.28%           Feb-11         60,828         50,470,312         -6.18%         -7.25%         Ar-11         47,976         47,818,166         -5.07%         -5.25%           Apr-11         49,929         41,653,638         -13.54%         -12.89%         9           Jun-11         47,976         53,270,344         -3.91%         27.89%         9           Jun-11         48,249         77,826,511         0.57%         46.10%	Mar-10	58,013	47,029,674	-12.78%	-4.68%	
Jun-10         48,350         78,063,724         3.21%         44.69%           Jul-10         72,737         88,460,567         50.44%         13.32%           Aug-10         88,550         88,138,127         21.74%         -0.36%         7           Sep-10         85,021         54,548,639         -3.99%         -38.11%         Oct-10         71,244         38,838,251         -16.20%         -28.80%           Nov-10         51,494         42,905,418         -27.72%         10.47%         8           Dec-10         55,581         54,258,603         7.94%         26.46%         Jan-11         64,835         54,412,795         16.65%         0.28%           Feb-11         60,828         50,470,312         -6.18%         -7.25%         Mar-11         57,747         47,818,166         -5.07%         -5.25%           Apr-11         49,929         41,653,638         -13.54%         -12.89%         9           May-11         47,976         53,270,344         -3.91%         27.89%         9           Jun-11         48,249         77,826,511         0.57%         46.10%           Jul-11         60,713         105,927,972         25.83%         36.11% <th< td=""><td>Apr-10</td><td>50,763</td><td>38,188,325</td><td>-12.50%</td><td>-18.80%</td><td></td></th<>	Apr-10	50,763	38,188,325	-12.50%	-18.80%	
Jul-10         72,737         88,460,567         50,44%         13,32%           Aug-10         88,550         88,138,127         21,74%         -0.36%         7           Sep-10         85,021         54,548,639         -3.99%         -38,11%         7           Oct-10         71,244         38,838,251         -16.20%         -28,80%         8           Nov-10         51,494         42,905,418         -27.72%         10,47%         8           Dec-10         55,581         54,258,603         7.94%         26,46%         9           Jan-11         64,835         54,412,795         16,65%         0.28%         6           Feb-11         60,828         50,470,312         -6,18%         -7.25%         6           Mar-11         57,747         47,818,166         -5,07%         -5,25%         7           Apr-11         49,929         41,653,638         -13,54%         -12,89%         9           Jun-11         47,976         53,270,344         -3,91%         27,89%         9           Jun-11         48,249         77,826,511         0.57%         46,10%         10           Jul-11         60,713         105,927,972         25,83%	May-10	46,847	53,953,367	-7.71%	41.28%	6
Aug-10         88,550         88,138,127         21.74%         -0.36%         7           Sep-10         85,021         54,548,639         -3.99%         -38.11%           Oct-10         71,244         38,838,251         -16.20%         -28.80%           Nov-10         51,494         42,905,418         -27.72%         10.47%         8           Dec-10         55,581         54,258,603         7.94%         26.46%         9           Jan-11         64,835         54,412,795         16.65%         0.28%         6           Feb-11         60,828         50,470,312         -6.18%         -7.25%         6           Mar-11         57,747         47,818,166         -5.07%         -5.25%         6           Apr-11         49,929         41,653,638         -13.54%         -12.89%         9           Jun-11         47,976         53,270,344         -3.91%         27.89%         9           Jun-11         48,249         77,826,511         0.57%         46.10%           Jul-11         60,713         105,927,972         25.83%         36.11%           Aug-11         99,923         94,095,591         64.58%         -11.17%         10	Jun-10	48,350	78,063,724	3.21%	44.69%	
Sep-10         85,021         54,548,639         -3.99%         -38.11%           Oct-10         71,244         38,838,251         -16.20%         -28.80%           Nov-10         51,494         42,905,418         -27.72%         10.47%         8           Dec-10         55,581         54,258,603         7.94%         26.46%         3           Jan-11         64,835         54,412,795         16.65%         0.28%         6.18%         -7.25%           Mar-11         57,747         47,818,166         -5.07%         -5.25%         -5.25%           Apr-11         49,929         41,653,638         -13.54%         -12.89%         9           May-11         47,976         53,270,344         -3.91%         27.89%         9           Jun-11         48,249         77,826,511         0.57%         46.10%         9           Jun-11         49,293         94,095,591         64.58%         -11.17%         10           Sep-11         99,233         94,095,591         64.58%         -11.17%         10           Sep-11         92,584         54,885,615         -7.34%         -41.67%         -41.67%           Oct-11         77,568         43,893,921	Jul-10	72,737	88,460,567	50.44%	13.32%	
Oct-10         71,244         38,838,251         -16.20%         -28.80%           Nov-10         51,494         42,905,418         -27.72%         10.47%         8           Dec-10         55,581         54,258,603         7.94%         26.46%           Jan-11         64,835         54,412,795         16.65%         0.28%           Feb-11         60,828         50,470,312         -6.18%         -7.25%           Mar-11         57,747         47,818,166         -5.07%         -5.25%           Apr-11         49,929         41,653,638         -13.54%         -12.89%           May-11         47,976         53,270,344         -3.91%         27.89%         9           Jun-11         48,249         77,826,511         0.57%         46.10%           Jul-11         60,713         105,927,972         25.83%         36.11%           Aug-11         99,923         94,095,591         64,58%         -11.17%         10           Sep-11         92,584         54,885,615         -7.34%         -41.67%         -41.67%           Oct-11         77,568         43,893,921         -16.22%         -20.03%         -20.03%         -20.03%         -20.03%         -20.03%	Aug-10	88,550	88,138,127	21.74%	-0.36%	7
Nov-10         51,494         42,905,418         -27.72%         10.47%         8           Dec-10         55,581         54,258,603         7.94%         26.46%         26.46%           Jan-11         64,835         54,412,795         16.65%         0.28%           Feb-11         60,828         50,470,312         -6.18%         -7.25%           Mar-11         57,747         47,818,166         -5.07%         -5.25%           Apr-11         49,929         41,653,638         -13.54%         -12.89%           May-11         47,976         53,270,344         -3.91%         27.89%         9           Jun-11         48,249         77,826,511         0.57%         46.10%           Jul-11         60,713         105,927,972         25.83%         36.11%           Aug-11         99,923         94,095,591         64.58%         -11.17%         10           Sep-11         92,584         54,885,615         -7.34%         -41.67%         10           Oct-11         77,568         43,893,921         -16.22%         -20.03%         11           Nov-11         52,879         45,774,621         -31.83%         4.28%         11           Dec-11	Sep-10	85,021	54,548,639	-3.99%	-38.11%	
Dec-10         55,581         54,258,603         7.94%         26.46%           Jan-11         64,835         54,412,795         16.65%         0.28%           Feb-11         60,828         50,470,312         -6.18%         -7.25%           Mar-11         57,747         47,818,166         -5.07%         -5.25%           Apr-11         49,929         41,653,638         -13.54%         -12.89%           May-11         47,976         53,270,344         -3.91%         27.89%         9           Jun-11         48,249         77,826,511         0.57%         46.10%         9           Jul-11         60,713         105,927,972         25.83%         36.11%         10           Aug-11         99,923         94,095,591         64.58%         -11.17%         10           Sep-11         92,584         54,885,615         -7.34%         -41.67%         10           Oct-11         77,568         43,893,921         -16.22%         -20.03%         11           Nov-11         52,879         45,774,621         -31.83%         4.28%         11           Dec-11         59,798         51,633,206         13.08%         12.80%           Jan-12 <t< td=""><td>Oct-10</td><td>71,244</td><td>38,838,251</td><td>-16.20%</td><td>-28.80%</td><td></td></t<>	Oct-10	71,244	38,838,251	-16.20%	-28.80%	
Jan-11         64,835         54,412,795         16.65%         0.28%           Feb-11         60,828         50,470,312         -6.18%         -7.25%           Mar-11         57,747         47,818,166         -5.07%         -5.25%           Apr-11         49,929         41,653,638         -13.54%         -12.89%           May-11         47,976         53,270,344         -3.91%         27.89%         9           Jun-11         48,249         77,826,511         0.57%         46.10%           Jul-11         60,713         105,927,972         25.83%         36.11%           Aug-11         99,923         94,095,591         64.58%         -11.17%         10           Sep-11         92,584         54,885,615         -7.34%         -41.67%         -41.67%           Oct-11         77,568         43,893,921         -16.22%         -20.03%         11           Nov-11         52,879         45,774,621         -31.83%         4.28%         11           Dec-11         59,798         51,633,206         13.08%         12.80%           Jan-12         66,059         51,184,192         10.47%         -0.87%         12           Feb-12         62,328	Nov-10	51,494	42,905,418	-27.72%	10.47%	8
Feb-11         60,828         50,470,312         -6.18%         -7.25%           Mar-11         57,747         47,818,166         -5.07%         -5.25%           Apr-11         49,929         41,653,638         -13.54%         -12.89%           May-11         47,976         53,270,344         -3.91%         27.89%         9           Jun-11         48,249         77,826,511         0.57%         46.10%         0.57%         46.10%           Jul-11         60,713         105,927,972         25.83%         36.11%         36.11%           Aug-11         99,923         94,095,591         64.58%         -11,17%         10           Sep-11         92,584         54,885,615         -7.34%         -41.67%         10           Oct-11         77,568         43,893,921         -16.22%         -20.03%         11           Nov-11         52,879         45,774,621         -31.83%         4.28%         11           Dec-11         59,798         51,633,206         13.08%         12.80%           Jan-12         66,059         51,184,192         10.47%         -0.87%         12           Feb-12         62,328         47,725,046         -5.65%         -6.76%	Dec-10	55,581	54,258,603	7.94%	26.46%	
Mar-11       57,747       47,818,166       -5.07%       -5.25%         Apr-11       49,929       41,653,638       -13.54%       -12.89%         May-11       47,976       53,270,344       -3.91%       27.89%       9         Jun-11       48,249       77,826,511       0.57%       46.10%         Jul-11       60,713       105,927,972       25.83%       36.11%         Aug-11       99,923       94,095,591       64.58%       -11.17%       10         Sep-11       92,584       54,885,615       -7.34%       -41.67%       0         Oct-11       77,568       43,893,921       -16.22%       -20.03%       1         Nov-11       52,879       45,774,621       -31.83%       4.28%       11         Dec-11       59,798       51,633,206       13.08%       12.80%         Jan-12       66,059       51,184,192       10.47%       -0.87%       12         Feb-12       62,328       47,725,046       -5.65%       -6.76%         Mar-12       55,971       45,688,311       -10.20%       -4.27%         Apr-12       53,058       43,144,866       -5.20%       -5.57%         May-12       49,458       <	Jan-11	64,835	54,412,795	16.65%	0.28%	
Apr-11       49,929       41,653,638       -13.54%       -12.89%         May-11       47,976       53,270,344       -3.91%       27.89%       9         Jun-11       48,249       77,826,511       0.57%       46.10%         Jul-11       60,713       105,927,972       25.83%       36.11%         Aug-11       99,923       94,095,591       64.58%       -11.17%       10         Sep-11       92,584       54,885,615       -7.34%       -41.67%       0         Oct-11       77,568       43,893,921       -16.22%       -20.03%       1         Nov-11       52,879       45,774,621       -31.83%       4.28%       11         Dec-11       59,798       51,633,206       13.08%       12.80%         Jan-12       66,059       51,184,192       10.47%       -0.87%       12         Feb-12       62,328       47,725,046       -5.65%       -6.76%       40.25%       13         Mar-12       55,971       45,688,311       -10.20%       -4.27%       42.7%         Apr-12       53,058       43,144,866       -5.20%       -5.57%       5.57%         May-12       49,458       60,509,211       -6.78%	Feb-11	60,828	50,470,312	-6.18%	-7.25%	
May-11       47,976       53,270,344       -3.91%       27.89%       9         Jun-11       48,249       77,826,511       0.57%       46.10%         Jul-11       60,713       105,927,972       25.83%       36.11%         Aug-11       99,923       94,095,591       64.58%       -11.17%       10         Sep-11       92,584       54,885,615       -7.34%       -41.67%       10         Oct-11       77,568       43,893,921       -16.22%       -20.03%       11         Nov-11       52,879       45,774,621       -31.83%       4.28%       11         Dec-11       59,798       51,633,206       13.08%       12.80%         Jan-12       66,059       51,184,192       10.47%       -0.87%       12         Feb-12       62,328       47,725,046       -5.65%       -6.76%       -6.76%         Mar-12       53,058       43,144,866       -5.20%       -5.57%         Apr-12       53,058       43,144,866       -5.20%       -5.57%         May-12       49,458       60,509,211       -6.78%       40.25%       13         Jun-12       49,029       82,524,503       -0.87%       36.38%       14	Mar-11	57,747	47,818,166	-5.07%	-5.25%	
Jun-11         48,249         77,826,511         0.57%         46.10%           Jul-11         60,713         105,927,972         25.83%         36.11%           Aug-11         99,923         94,095,591         64.58%         -11.17%         10           Sep-11         92,584         54,885,615         -7.34%         -41.67%         10           Oct-11         77,568         43,893,921         -16.22%         -20.03%         10           Nov-11         52,879         45,774,621         -31.83%         4.28%         11           Dec-11         59,798         51,633,206         13.08%         12.80%           Jan-12         66,059         51,184,192         10.47%         -0.87%         12           Feb-12         62,328         47,725,046         -5.65%         -6.76%         -6.76%           Mar-12         55,971         45,688,311         -10.20%         -4.27%         -4.27%           Apr-12         53,058         43,144,866         -5.20%         -5.57%         -5.57%           May-12         49,458         60,509,211         -6.78%         40.25%         13           Jul-12         68,577         104,331,818         39.87%         26.43% <td>Apr-11</td> <td>49,929</td> <td>41,653,638</td> <td>-13.54%</td> <td>-12.89%</td> <td></td>	Apr-11	49,929	41,653,638	-13.54%	-12.89%	
Jul-11         60,713         105,927,972         25.83%         36.11%           Aug-11         99,923         94,095,591         64.58%         -11.17%         10           Sep-11         92,584         54,885,615         -7.34%         -41.67%         -41.67%           Oct-11         77,568         43,893,921         -16.22%         -20.03%         -20.03%           Nov-11         52,879         45,774,621         -31.83%         4.28%         11           Dec-11         59,798         51,633,206         13.08%         12.80%           Jan-12         66,059         51,184,192         10.47%         -0.87%         12           Feb-12         62,328         47,725,046         -5.65%         -6.76%           Mar-12         55,971         45,688,311         -10.20%         -4.27%           Apr-12         53,058         43,144,866         -5.20%         -5.57%           May-12         49,458         60,509,211         -6.78%         40.25%         13           Jul-12         49,029         82,524,503         -0.87%         36.38%         14           Jul-12         68,577         104,331,818         39.87%         26.43%           Aug-12<	May-11	47,976	53,270,344	-3.91%	27.89%	9
Aug-11       99,923       94,095,591       64.58%       -11.17%       10         Sep-11       92,584       54,885,615       -7.34%       -41.67%         Oct-11       77,568       43,893,921       -16.22%       -20.03%         Nov-11       52,879       45,774,621       -31.83%       4.28%       11         Dec-11       59,798       51,633,206       13.08%       12.80%         Jan-12       66,059       51,184,192       10.47%       -0.87%       12         Feb-12       62,328       47,725,046       -5.65%       -6.76%         Mar-12       55,971       45,688,311       -10.20%       -4.27%         Apr-12       53,058       43,144,866       -5.20%       -5.57%         May-12       49,458       60,509,211       -6.78%       40.25%       13         Jun-12       49,029       82,524,503       -0.87%       36.38%       14         Jul-12       68,577       104,331,818       39.87%       26.43%         Aug-12       102,524       86,693,029       49.50%       -16.91%       15         Sep-12       80,348       57,653,431       -21.63%       -33.50%         Oct-12       77,287		•	77,826,511	0.57%	46.10%	
Sep-11         92,584         54,885,615         -7.34%         -41.67%           Oct-11         77,568         43,893,921         -16.22%         -20.03%           Nov-11         52,879         45,774,621         -31.83%         4.28%         11           Dec-11         59,798         51,633,206         13.08%         12.80%           Jan-12         66,059         51,184,192         10.47%         -0.87%         12           Feb-12         62,328         47,725,046         -5.65%         -6.76%           Mar-12         55,971         45,688,311         -10.20%         -4.27%           Apr-12         53,058         43,144,866         -5.20%         -5.57%           May-12         49,458         60,509,211         -6.78%         40.25%         13           Jun-12         49,029         82,524,503         -0.87%         36.38%         14           Jul-12         68,577         104,331,818         39.87%         26.43%           Aug-12         102,524         86,693,029         49.50%         -16.91%         15           Sep-12         80,348         57,653,431         -21.63%         -33.50%           Oct-12         77,287         46,133,	Jul-11	60,713	105,927,972	25.83%	36.11%	
Oct-11         77,568         43,893,921         -16.22%         -20.03%           Nov-11         52,879         45,774,621         -31.83%         4.28%         11           Dec-11         59,798         51,633,206         13.08%         12.80%           Jan-12         66,059         51,184,192         10.47%         -0.87%         12           Feb-12         62,328         47,725,046         -5.65%         -6.76%           Mar-12         55,971         45,688,311         -10.20%         -4.27%           Apr-12         53,058         43,144,866         -5.20%         -5.57%           May-12         49,458         60,509,211         -6.78%         40.25%         13           Jun-12         49,029         82,524,503         -0.87%         36.38%         14           Jul-12         68,577         104,331,818         39.87%         26.43%           Aug-12         102,524         86,693,029         49.50%         -16.91%         15           Sep-12         80,348         57,653,431         -21.63%         -33.50%           Oct-12         77,287         46,133,202         -3.81%         -19.98%	Aug-11	99,923	94,095,591	64.58%	-11.17%	10
Nov-11         52,879         45,774,621         -31.83%         4.28%         11           Dec-11         59,798         51,633,206         13.08%         12.80%           Jan-12         66,059         51,184,192         10.47%         -0.87%         12           Feb-12         62,328         47,725,046         -5.65%         -6.76%           Mar-12         55,971         45,688,311         -10.20%         -4.27%           Apr-12         53,058         43,144,866         -5.20%         -5.57%           May-12         49,458         60,509,211         -6.78%         40.25%         13           Jun-12         49,029         82,524,503         -0.87%         36.38%         14           Jul-12         68,577         104,331,818         39.87%         26.43%           Aug-12         102,524         86,693,029         49.50%         -16.91%         15           Sep-12         80,348         57,653,431         -21.63%         -33.50%           Oct-12         77,287         46,133,202         -3.81%         -19.98%	Sep-11	92,584	54,885,615	-7.34%	-41.67%	
Dec-11         59,798         51,633,206         13.08%         12.80%           Jan-12         66,059         51,184,192         10.47%         -0.87%         12           Feb-12         62,328         47,725,046         -5.65%         -6.76%           Mar-12         55,971         45,688,311         -10.20%         -4.27%           Apr-12         53,058         43,144,866         -5.20%         -5.57%           May-12         49,458         60,509,211         -6.78%         40.25%         13           Jun-12         49,029         82,524,503         -0.87%         36.38%         14           Jul-12         68,577         104,331,818         39.87%         26.43%           Aug-12         102,524         86,693,029         49.50%         -16.91%         15           Sep-12         80,348         57,653,431         -21.63%         -33.50%           Oct-12         77,287         46,133,202         -3.81%         -19.98%	Oct-11		43,893,921	-16.22%		
Jan-12       66,059       51,184,192       10.47%       -0.87%       12         Feb-12       62,328       47,725,046       -5.65%       -6.76%         Mar-12       55,971       45,688,311       -10.20%       -4.27%         Apr-12       53,058       43,144,866       -5.20%       -5.57%         May-12       49,458       60,509,211       -6.78%       40.25%       13         Jun-12       49,029       82,524,503       -0.87%       36.38%       14         Jul-12       68,577       104,331,818       39.87%       26.43%         Aug-12       102,524       86,693,029       49.50%       -16.91%       15         Sep-12       80,348       57,653,431       -21.63%       -33.50%         Oct-12       77,287       46,133,202       -3.81%       -19.98%	Nov-11			-31.83%		11
Feb-12       62,328       47,725,046       -5.65%       -6.76%         Mar-12       55,971       45,688,311       -10.20%       -4.27%         Apr-12       53,058       43,144,866       -5.20%       -5.57%         May-12       49,458       60,509,211       -6.78%       40.25%       13         Jun-12       49,029       82,524,503       -0.87%       36.38%       14         Jul-12       68,577       104,331,818       39.87%       26.43%         Aug-12       102,524       86,693,029       49.50%       -16.91%       15         Sep-12       80,348       57,653,431       -21.63%       -33.50%         Oct-12       77,287       46,133,202       -3.81%       -19.98%	Dec-11	59,798	51,633,206	13.08%	12.80%	
Mar-12       55,971       45,688,311       -10.20%       -4.27%         Apr-12       53,058       43,144,866       -5.20%       -5.57%         May-12       49,458       60,509,211       -6.78%       40.25%       13         Jun-12       49,029       82,524,503       -0.87%       36.38%       14         Jul-12       68,577       104,331,818       39.87%       26.43%         Aug-12       102,524       86,693,029       49.50%       -16.91%       15         Sep-12       80,348       57,653,431       -21.63%       -33.50%         Oct-12       77,287       46,133,202       -3.81%       -19.98%	Jan-12	66,059	51,184,192	10.47%	-0.87%	12
Apr-12       53,058       43,144,866       -5.20%       -5.57%         May-12       49,458       60,509,211       -6.78%       40.25%       13         Jun-12       49,029       82,524,503       -0.87%       36.38%       14         Jul-12       68,577       104,331,818       39.87%       26.43%         Aug-12       102,524       86,693,029       49.50%       -16.91%       15         Sep-12       80,348       57,653,431       -21.63%       -33.50%         Oct-12       77,287       46,133,202       -3.81%       -19.98%	Feb-12	62,328	47,725,046	-5.65%	-6.76%	
May-12       49,458       60,509,211       -6.78%       40.25%       13         Jun-12       49,029       82,524,503       -0.87%       36.38%       14         Jul-12       68,577       104,331,818       39.87%       26.43%         Aug-12       102,524       86,693,029       49.50%       -16.91%       15         Sep-12       80,348       57,653,431       -21.63%       -33.50%         Oct-12       77,287       46,133,202       -3.81%       -19.98%	Mar-12		45,688,311	-10.20%	-4.27%	
Jun-12     49,029     82,524,503     -0.87%     36.38%     14       Jul-12     68,577     104,331,818     39.87%     26.43%       Aug-12     102,524     86,693,029     49.50%     -16.91%     15       Sep-12     80,348     57,653,431     -21.63%     -33.50%       Oct-12     77,287     46,133,202     -3.81%     -19.98%	Apr-12	53,058	43,144,866	-5.20%	-5.57%	
Jul-12     68,577     104,331,818     39.87%     26.43%       Aug-12     102,524     86,693,029     49.50%     -16.91%     15       Sep-12     80,348     57,653,431     -21.63%     -33.50%       Oct-12     77,287     46,133,202     -3.81%     -19.98%	May-12	49,458	60,509,211	-6.78%	40.25%	13
Aug-12       102,524       86,693,029       49.50%       -16.91%       15         Sep-12       80,348       57,653,431       -21.63%       -33.50%         Oct-12       77,287       46,133,202       -3.81%       -19.98%	Jun-12	49,029	82,524,503	-0.87%	36:38%	14
Sep-12       80,348       57,653,431       -21.63%       -33.50%         Oct-12       77,287       46,133,202       -3.81%       -19.98%	Jul-12	•	104,331,818	39.87%	26.43%	
Oct-12 77,287 46,133,202 -3.81% -19.98%	Aug-12	102,524	86,693,029	49.50%	-16.91%	15
	Sep-12	80,348	57,653,431	-21.63%	-33.50%	
Nov-12 61,573 46,642,912 -20.33% 1.10% 16	Oct-12	77,287	46,133,202	-3.81%	-19.98%	
	Nov-12	61,573	46,642,912	-20.33%	1.10%	16

ER-2022-0129 / ER-2022-0130 Schedule KM-r13, Page 1 of 3

## Evergy West Case No. ER-2022-0130 Forfeited Discount (Late Payment Fees)

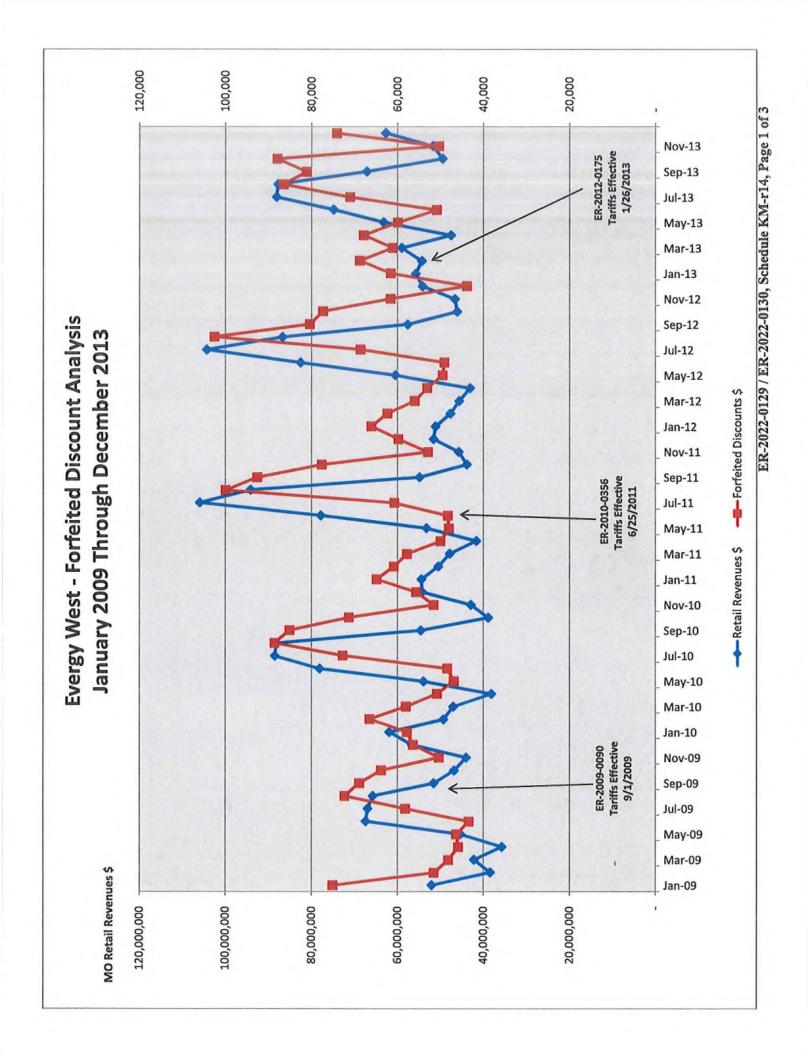
Revenue Forfeited Total Change in Change in	No. of
Month Discounts Retail Revenue Forfeited Discounts Revenues Occ	urrences**
Dec-12 43,797 54,163,229 -28.87% 16.12%	17
Jan-13 61,547 55,754,487 40.53% 2.94%	
Feb-13 68,768 54,304,690 11.73% -2.60%	18
Mar-13 61,010 58,987,632 -11.28% 8.62%	19
Apr-13 67,848 47,524,484 11.21% -19.43%	20
May-13 59,911 63,200,791 -11.70% 32.99%	21
Jun-13 50,788 74,835,936 -15.23% 18.41%	22
Jul-13 71,022 88,053,464 39.84% 17.66%	
Aug-13 86,428 87,720,626 21.69% -0.38%	23
Sep-13 81,088 67,091,806 -6.18% -23.52%	
Oct-13 87,934 49,500,249 8.44% -26.22%	24
Nov-13 50,311 51,784,834 -42.79% 4.62%	25
Dec-13 74,135 62,766,735 47.35% 21,21%	
Jan-14 76,759 67,301,409 3.54% 7.22%	
Feb-14 75,498 67,561,330 -1.64% 0.39%	26
Mar-14 67,857 57,592,856 -10.12% -14.75%	
Apr-14 54,740 50,055,963 -19.33% -13.09%	
May-14 52,765 68,204,969 -3.61% 36.26%	27
Jun-14 52,803 80,023,816 0.07% 17.33%	
Jul-14 76,730 83,660,226 45.31% 4.54%	
Aug-14 74,588 90,784,826 -2.79% 8.52%	28
Sep-14 78,807 64,579,689 5.66% -28.87%	29
Oct-14 88,891 52,684,788 12.80% -18.42%	30
Nov-14 46,764 60,960,112 -47.39% 15.71%	31
Dec-14 73,336 59,434,833 56.82% -2.50%	32
Jan-15 82,339 60,810,760 12.28% 2.32%	
Feb-15 70,146 57,366,195 -14.81% -5.66%	
Mar-15 65,685 48,822,232 -6.36% -14.89%	
Apr-15 59,008 45,287,093 -10.16% -7.24%	
May-15 50,008 59,329,699 -15.25% 31.01%	33
Jun-15 47,617 77,567,315 -4.78% 30.74%	34
Jul-15 68,901 91,931,971 44.70% 18.52%	
Aug-15 90,914 87,002,967 31.95% -5.36%	
Sep-15 80,798 63,652,645 -11.13% -26.84%	
Oct-15 76,816 47,504,607 -4.93% -25.37%	
Nov-15 51,243 53,104,890 -33.29% 11.79%	35
Dec-15 58,731 52,623,109 14.61% -0.91%	36
Jan-16 60,440 58,271,331 2.91% 10.73%	
Feb-16 66,438 52,389,970 9.92% -10.09%	37
Mar-16 57,875 49,809,124 -12.89% -4.93%	
Apr-16 43,308 44,418,732 -25.17% -10.82%	
May-16 47,439 53,841,843 9.54% 21.21%	
Jun-16 45,980 86,496,102 -3.08% 60.65%	38
Jul-16 66,285 89,880,292 44.16% 3.91%	
Aug-16 91,040 92,834,154 37.35% 3.29%	
Sep-16 85,026 64,975,479 -6.61% -30.01%	
Oct-16 74,398 49,898,013 -12.50% -23.20%	

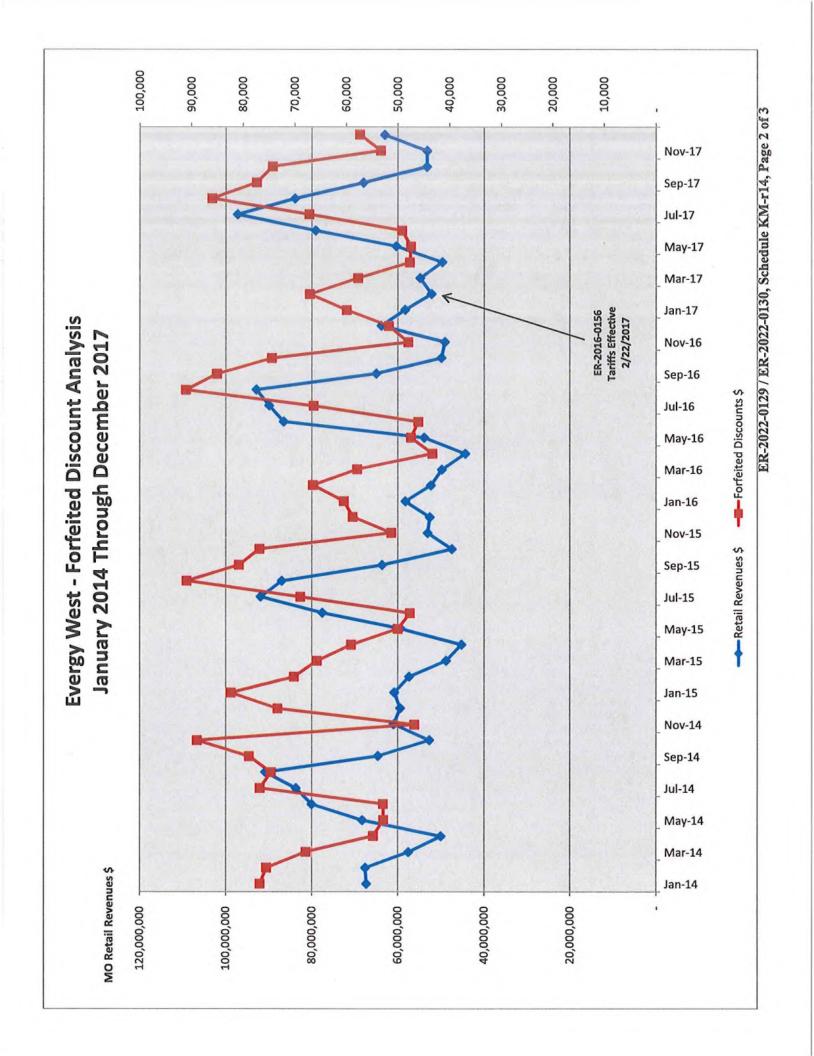
ER-2022-0129 / ER-2022-0130 Schedule KM-r13, Page 2 of 3

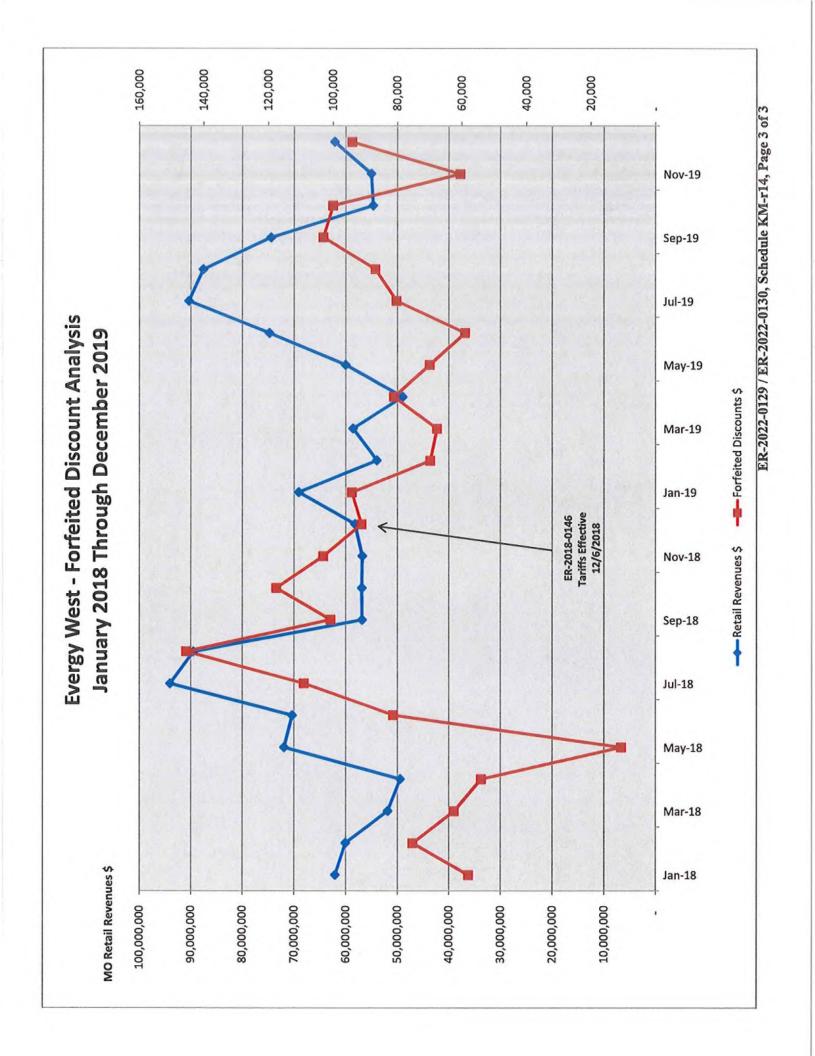
## Evergy West Case No. ER-2022-0130 Forfeited Discount (Late Payment Fees)

	GMO	GMO			
Revenue	Forfeited	Total	Change in	Change in	No. of
<u>Month</u>	<u>Discounts</u>	Retail Revenue	Forfeited Discounts	<u>Revenues</u>	Occurrences**
Nov-16	47,940	49,109,811	-35.56%	-1.58%	
Dec-16	51,717	63,792,556	7.88%	29.90%	
Jan-17	59,880	58,305,993	15.78%	-8.60%	39
Feb-17	67,051	52,201,971	11.98%	-10.47%	40
Mar-17	57,708	54,832,924	-13.93%	5.04%	41
Apr-17	47,648	49,748,704	-17.43%	-9.27%	
May-17	47,449	60,397,202	-0.42%	21.40%	42
Jun-17	49,166	79,130,491	3.62%	31.02%	
Jul-17	67,168	97,270,254	36.61%	22.92%	
Aug-17	85,990	83,938,416	28.02%	-13.71%	43
Sep-17	77,335	67,982,220	-10.07%	-19.01%	
Oct-17	74,257	53,257,675	-3.98%	-21.66%	
Nov-17	53,275	53,216,909	-28.26%	-0.08%	
Dec-17	57,359	63,053,799	7.67%	18.48%	
Jan-18	57,876	62,092,082	0.90%	-1.53%	44
Feb-18	75,227	60,024,906	29.98%	-3.33%	45
Mar-18	62,353	51,858,589	-17.11%	-13.60%	
Apr-18	53,971	49,499,489	-13.44%	-4.55%	
May-18	10,650	71,923,643	-80.27%	45.30%	46
Jun-18	81,323	70,345,731	663.56%	<i>-</i> 2.19%	47
Jul-18	108,994	94,027,570	34.03%	33.66%	•
Aug-18	145,410	89,463,695	33.41%	-4.85%	48
Sep-18	100,694	56,838,022	-30.75%	-36.47%	
Oct-18	117,450	56,875,468	16.64%	0.07%	
Nov-18	102,919	56,785,665	-12.37%	-0.16%	
Dec-18	91,072	58,182,724	-11.51%	2.46%	49
Jan-19	94,083	69,062,068	3.31%	18.70%	
Feb-19	69,757	53,962,591	-25.86%	-21.86%	
Mar-19	67,631	58,600,598	-3.05%	8.59%	50
Apr-19	81,085	48,986,089	19.89%	-16.41%	51
May-19	69,905	60,042,740	-13.79%	22.57%	52
Jun-19	58,939	74,737,634	-15.69%	24.47%	53
Jul-19	80,287	90,335,644	36.22%	20.87%	
Aug-19	86,774	87,540,704	8.08%	-3.09%	54
Sep-19	102,927	74,395,347	18.62%	-15.02%	55
Oct-19	99,917	54,684,974	-2.92%	-26.49%	
Nov-19	60,380	55,050,894	-39.57%	0.67%	56
Dec-19	93,995	62,134,047	55.67%	12.87%	

<sup>\*\*</sup> This shows the number of times Revenue and Forfeited Discounts moved in different directions based on change in Revenues and change in Forfeited Discounts.







## BEFORE THE STATE CORPORATION COMMISSION OF THE STATE OF KANSAS

12 ·

Received

### DIRECT TESTIMONY OF

'APR 2 0 2012

### DARRIN R. IVES

by
State Corporation Commission
of Kansas

## ON BEHALF OF KANSAS CITY POWER & LIGHT COMPANY

IN THE MATTER OF THE APPLICATION OF KANSAS CITY POWER & LIGHT COMPANY TO MAKE CERTAIN CHANGES IN ITS CHARGES FOR ELECTRIC SERVICE

## DOCKET NO. 12-KCPE-764-RTS

1	I.	INTRODUCTION
2	Q:	Please state your name and business address.
3	A:	My name is Darrin R. Ives. My business address is 1200 Main, Kansas City, Missouri
4		64105.
5	Q:	By whom and in what capacity are you employed?
6	A:	I am employed by Kansas City Power & Light Company ("KCP&L" or the "Company")
7		as Senior Director - Regulatory Affairs.
8	Q:	What are your responsibilities?
9	A:	My responsibilities include oversight of the Company's Regulatory Affairs Department,
10		as well as all aspects of regulatory activities including cost of service, rate design,
11		revenue requirements, regulatory reporting and tariff administration.

KCP&L's customers since late 2010.	KCP&L is now requesting that the cost of this
asset, \$50.6 million (Kansas jurisdictio	nal share), be placed into rate base and recovered
through our retail rates.	

This facility and the in-service criteria and test results are discussed in more detail in the Direct Testimony of KCP&L witness Mr. Bell.

#### 6 VI. JURISDICTIONAL ALLOCATION OF CAPACITY-RELATED COSTS

7 Q: Please discuss the allocation issue raised by the Company in this case.

A:

A:

As discussed in the Direct Testimony of Company witness Mr. Larry Loos in KCP&L's last rate case, the 415 Docket, KCP&L agreed in the Stipulation and Agreement in Docket No. 04-KCPE-1025-GIE ("1025 S&A") to utilize a 12CP allocation method to allocate its capacity-related (also referred to as demand-related) costs to its Kansas and Missouri jurisdictions. The 1025 S&A has expired and KCP&L asks the Commission to revisit the appropriate allocation method to apply to the Company's capacity-related costs for jurisdictional allocation.

Q: What is KCP&L recommending as the appropriate jurisdictional allocator for capacity-related costs in this case?

The 4CP method allocates costs using the four highest months of demand on KCP&L's system, namely June through September, whereas the 12CP method considers an entire year, which includes the lower non-summer usage months. Because KCP&L is a summer peaking business, we are recommending the 4CP method as a more accurate allocator of these costs between the Company's Kansas and Missouri jurisdictions. Mr. Loos provides extensive testimony regarding how to discern the appropriate allocation method for a particular utility. His analysis clearly identifies the 4CP method

1		as appropriate for KCP&L. As such, KCP&L is requesting that the Commission change
2		the method used in recent KCP&L cases for calculating the demand allocator, the 12CP
3		method, to a 4CP method based upon the specific parameters of KCP&L's business as a
4		summer-peaking utility.
5	Q:	Are there other issues surrounding this allocation methodology that the Commission
6		should consider?
7	A:	At times, Kansas and Missouri have ordered different allocators be used in each state for
8		a certain set of costs. This use of differing allocators to assign a single set of costs can
9		lead to an allocation of more than or less than 100% of the costs in question.
10		Significantly impacting the Company, and the only jurisdictional allocator difference
11		addressed in this case, is the allocation of capital investment in facilities between the
12		states where Kansas currently allocates these costs based upon a 12CP method and
13		Missouri currently allocates these same costs based upon a 4CP method. The amount of
14		cost recovery lost by the Company as a result of Kansas and Missouri utilizing these
15		different methods has increased substantially as a result of the large capital investments
16		the Company has made over the last few years. As explained further in the testimony of
17		Mr. Loos, the inconsistency in this particular allocation leaves KCP&L unable to recover
18		a significant amount of its costs.
19	Q:	Are you saying that the Commission should choose an allocation methodology
20		simply because it matches what another jurisdiction's commission determined?
21	A:	No, absolutely not. The Commission is charged with balancing the interests of customers
22		and utilities. In determining the appropriate allocation methodology, the Commission
23		should rely on the facts and theory supporting how such methods should be fairly and

appropriately applied to a utility. Just as the Commission should not be forced to choose a methodology solely based on the choice of another jurisdiction commission's decision, neither should the Commission choose a methodology solely because it benefits either the customer or the utility. The basis for the choice of allocator should be the appropriate theory surrounding such allocation and the specific facts and nature of the utility's business. The most appropriate methodology on this issue is the 4CP method as established by the direct testimony of Mr. Loos.

### 8 VII. DEPRECIATION RATES

A:

- 9 Q: The Commission addressed depreciation expense in the Company's last rate case.
- 10 Why is KCP&L raising the issue again in this case?

One primary reason is that the depreciation study used to set rates in the 415 Docket was based on 2008 data. Since that time, KCP&L's plant in service has increased by approximately \$900 million. A new depreciation study is warranted when there has been such a large change in the underlying data. A substantial portion of the increase in depreciation expense requested in this case is attributable to the increased capital investment occurring since the study used to set depreciation rates in our last case. Depreciation expense for new investments since the audit cut-off in our last case is included in our request in the case. The additional investments occurring since the study used to set depreciation rates in our last case also are a driver in the increase in certain depreciation rates, particularly in the production asset class.

Additionally, in the 415 Docket, the Company's depreciation study supported a decrease of over \$12 million to its depreciation expense (which translates directly to its revenue requirement), and KCP&L proposed that decrease in its application in that case.

## BEFORE THE STATE CORPORATION COMMISSION OF THE STATE OF KANSAS

Received on

#### DIRECT TESTIMONY OF

'APR 2 0 2012

TERRY BASSHAM

by
State Corporation Commission
of Kansas

ON BEHALF OF KANSAS CITY POWER & LIGHT COMPANY

IN THE MATTER OF THE APPLICATION OF KANSAS CITY POWER & LIGHT COMPANY TO MAKE CERTAIN CHANGES IN ITS CHARGES FOR ELECTRIC SERVICE

DOCKET NO. 12-KCPE-764-RTS

### 1 I. INTRODUCTION AND OVERVIEW

- 2 Q: Please state your name, occupation and business address.
- 3 A: My name is Terry Bassham. I am President and Chief Operating Officer ("COO") of
- 4 Kansas City Power & Light Company ("KCP&L" or "Company") and of KCP&L
- 5 Greater Missouri Operations Company ("GMO"). I am also a member of the Board of
- 6 Directors of Great Plains Energy Incorporated ("Great Plains Energy" or "GPE"), the
- 7 holding company of KCP&L and GMO. Effective June 1, 2012, I will also assume the
- 8 role of Chief Executive Officer replacing Michael Chesser who recently announced he
- 9 will retire at that time. My business address is 1200 Main Street, Kansas City, Missouri
- 10 64105.

requests recovery of its investment in additional wind generation capacity at its Spearville site built to meet that requirement.

1

2

3

4

5

6

7

8

9

10

11

12

13

14

15

16

17

18

19

20

21

22

Third, the Company requests a modification to the Commission's method of allocating capacity-related costs to the Company's Kansas and Missouri jurisdictions from a 12 monthly coincident peak demand ("12CP") basis to a 4 monthly coincident peak demand ("4CP") basis. KCP&L will demonstrate in this case that the 4CP method is the more appropriate method for allocation of these costs between the Company's jurisdictions, given that it operates a summer peaking business. While KCP&L is basing this request on the fact that 4CP is the correct jurisdictional allocator for KCP&L's business, I would add that consistent allocators between the states is also important so that the Company has the opportunity to recover all of its costs. Missouri presently recognizes that the 4CP method is appropriate for KCP&L.

Fourth, KCP&L requests that its proposed updated depreciation rates be applied to the Company's capital investment. An updated depreciation study and new depreciation rates are necessary at this time due to the large increase in plant investment occurring since the last study was performed.<sup>2</sup> The Company is requesting depreciation rates that fairly and accurately assign asset costs to the appropriate generation of customers who benefit from those assets.

Finally, KCP&L requests certain rate design changes.

There are other reasons supporting KCP&L's filing for a rate increase at this time, as discussed in the Direct Testimony of Mr. Ives, but the five items outlined above are the key drivers.

The depreciation study included with KCP&L's application in Docket No. 10-KCPE-415-RTS was based upon data from the 12-month period ending December 31, 2008.